

Journal of Advances in Biology & Biotechnology

Volume 27, Issue 10, Page 1552-1559, 2024; Article no.JABB.125371 ISSN: 2394-1081

# Resistance of Chickpea (*Cicer arietinum* L.) Varieties to Gram Pod Borer (*Helicoverpa armigera*) in a Controlled Environment

# Lal Bahadur Singh <sup>a++\*</sup>, Ajay Kumar Jaiswal <sup>b++</sup>, Atul Suresh Bawane <sup>c#</sup> and Shubham Singh <sup>c#</sup>

<sup>a</sup> Department of Entomology, AKS University, Satna (M.P.)-485001 India. <sup>b</sup> Department of Plant Pathology, Mandsaur University, Mandsaur (M.P.)-458001, India. <sup>c</sup> Department of Plant Pathology, Naini Agricultural Institute, SHUATS, Prayagraj, (U.P.)-211007, India.

#### Authors' contributions

This work was carried out in collaboration among all authors. All authors read and approved the final manuscript.

#### Article Information

DOI: https://doi.org/10.9734/jabb/2024/v27i101577

#### **Open Peer Review History:**

This journal follows the Advanced Open Peer Review policy. Identity of the Reviewers, Editor(s) and additional Reviewers, peer review comments, different versions of the manuscript, comments of the editors, etc are available here: https://www.sdiarticle5.com/review-history/125371

**Original Research Article** 

Received: 20/08/2024 Accepted: 22/10/2024 Published: 26/10/2024

#### ABSTRACT

The research was conducted within the controlled environment of the net house at the Faculty of Agriculture Science and Technology, AKS University, Satna (M.P.), during the *Rabi* season of 2023-24. Eight diverse chickpea (*Cicer arietinum* L.) genotypes, *viz.* JG-63, JG-130, L-2, JG-14, RAJ-128, Narendran-2, Annagiri and RVG-202, were systematically screened to evaluate their

++ Assistant Professor;

**Cite as:** Singh, Lal Bahadur, Ajay Kumar Jaiswal, Atul Suresh Bawane, and Shubham Singh. 2024. "Resistance of Chickpea (Cicer Arietinum L.) Varieties to Gram Pod Borer (Helicoverpa Armigera) in a Controlled Environment". Journal of Advances in Biology & Biotechnology 27 (10):1552-59. https://doi.org/10.9734/jabb/2024/v27i101577.

<sup>#</sup> Ph. D. scholar;

<sup>\*</sup>Corresponding author: E-mail: drlbsingh07@gmail.com;

resistance to the gram pod borer (*Helicoverpa armigera*) under protected conditions. The study was meticulously designed using a Completely Randomized Design (CRD) with three replications to ensure robust statistical analysis. Throughout the critical vegetative, flowering and maturity stages, the larval population density of *H. armigera* was rigorously monitored across all genotypes at regular intervals. The comprehensive data analysis revealed that genotypes RAJ-128 and RVG-202 demonstrated superior resistance, exhibiting the lowest mean larval density of 0.25 and 0.29 larvae per 0.5 m<sup>2</sup>, respectively, indicating their potential for integrated pest management in chickpea cultivation.

Keywords: Chickpea; gram pod borer; Helicoverpa armigera; larval density; resistance; resistant genotypes.

#### 1. INTRODUCTION

Chickpea (Cicer arietinum L.) holds the position as the third most significant grain legume globally and stands as a premier pulse crop in India, both in terms of cultivation area and production output. In India alone, chickpea cultivation spans 9.21 million hectares, yielding a production of 8.88 million metric tons with a productivity rate of 995 kilograms per hectare [1]. Notably, the highest production of chickpea, amounting to 3,551 thousand tons, was recorded in Madhya Pradesh. Recognized as a valuable dietary resource, chickpea seeds boast significant proportions of proteins (18 to 22%), carbohydrates (52 to 70%), fats (4 to 10%), with essential minerals such as calcium, phosphorus, iron, and vitamins [2].

Furthermore, its straw holds considerable forage value. Despite its nutritional value, chickpea faces challenges from approximately 60 insect pests,[3] with half a dozen species considered economically detrimental, notably the gram pod Helicoverpa armigera borer. (Hübner) (Lepidoptera:Noctuidae), recognized as the key pest. The larvae of H. armigera inflict damage on chickpea flowers during early crop stages and subsequently target developing pods by penetrating them, resulting in direct yield reduction [4]. Yield losses in chickpea due to H. armigera have been reported extent of 26.01% to 40.08%, 10.53% to 39.14%, and up to 80% [5,6]. The pest, known for its adaptability, has swiftly developed resistance to various insecticides [7]. Host plant resistance (HPR) emerges as a pivotal component within integrated pest management strategies, offering substantial potential in managing H. armigera [8]. The utilization of resistant or tolerant chickpea varieties presents an economically viable, ecologically sound approach, harmonizing with other IPM methodologies [9-13]. Additionally, resistant chickpea plants exhibit non-preference

for oviposition and larval feeding by *H. armigera*. In the current experiment, eight promising chickpea genotypes underwent screening against *H. armigera* under protected conditions.

#### 2. MATERIALS AND METHODS

The experiment was conducted in the net house (Fig. 1) of the Faculty of Agriculture Science and Technology at AKS University, Satna (M.P.), situated at 24° 34' North latitude and 80° 49' East longitude, with an altitude of 324 meters above sea level. The experiment employed a Completely Randomized Design (CRD) featuring eight genotypes viz., JG-63, JG-130, L-2, JG-14, RAJ-128, Narendran-2, Annagiri and RVG-202 each replicated three times. These genotypes were assessed for their response to H. armigera. Throughout the crop's growth season, the larval density of *H. armigera* on various genotypes was recorded weekly. Varietal preference was determined based on the mean larval density across all observations during each stage of crop development. The larval density across different genotypes underwent analysis of variance at a significance level of 5% to delineate their relative susceptibility.

#### 3. RESULTS AND DISCUSSION

The mean larval population of *Helicoverpa armigera* recorded on eight genotypes of chickpea at vegetative, flowering, and maturity stages is presented in Table 1.

**Larval density during the vegetative stage:** The average population (refer to Table 1 and Fig. 2) of *H. armigera* ranged from 0.18 (RAJ-128) to 10.75 (L-2) larvae per 0.5 m<sup>2</sup> during the vegetative phase of the crop. Data revealed the lowest mean larval population in genotype RAJ-128 (0.18 larvae per 0.5 m<sup>2</sup>), which was statistically comparable with RVG-202 and Narendran-2 (0.22 and 0.26 larvae per 0.5 m<sup>2</sup>, respectively). Singh et al.; J. Adv. Biol. Biotechnol., vol. 27, no. 10, pp. 1552-1559, 2024; Article no. JABB. 125371


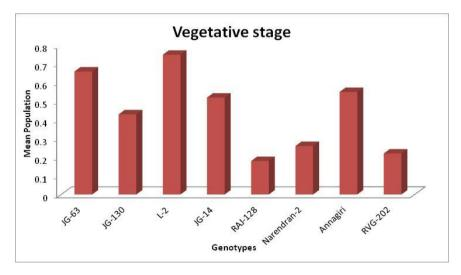


Fig. 1. Observations recorded (A and B) of field layout (C and D) for *H. armigera* on different genotypes of chickpea under protected conditions





Larval density during the flowering stage: During the flowering stage (Table 1 and Fig. 3)of the crop, the mean population of *H. armigera* varied from 0.56 (RVG-202) to 1.75 (Annagiri) larvae per 0.5 m<sup>2</sup>. Genotype RVG-202 exhibited the lowest mean larval density of 0.56 larvae per 0.5 m<sup>2</sup>, statistically comparable with genotypes RAJ-128 and Narendran-2 (0.64 and 0.68 larvae per 0.5 m<sup>2</sup>, respectively).

Larval density during the maturity stage: At the maturity stage of the crop, the mean larval population of *H. armigera* ranged from 0.00

(RAJ-128) to 3.68 (JG-63) larvae per 0.5 m<sup>2</sup>. Genotype **RAJ-128** (0.00)followed bv Narendran-2 and RVG-202 (both 0.02 larvae per 0.5 m<sup>2</sup>) exhibited the lowest number of larvae and were statistically comparable. It has also been seen that resistant chickpea plants do not exhibit preference for oviposition or larval feeding by *H. armigera*. According to a study comparing the biological characteristics of *H. armigera* with the biochemical components of several chickpea genotypes, flavonoids significantly correlated negatively with the percentage of pod damage (Table 1 and Fig. 4).

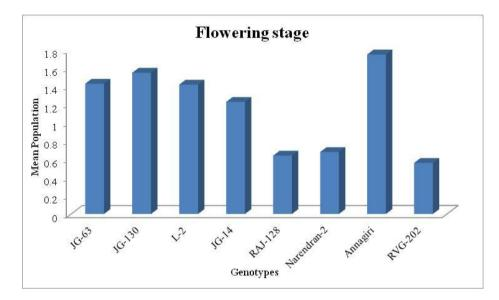
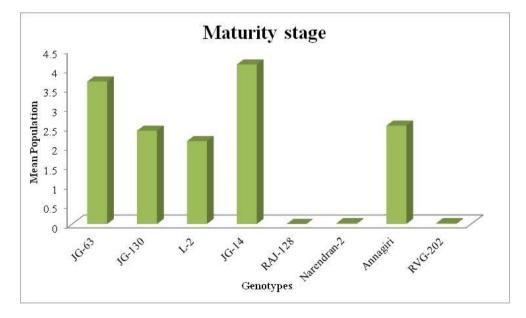


Fig. 3. Mean larval population of *H. armigera* on chickpea genotypes at flowering stage





Overall mean larval density of Helicoverpa armigera throughout the crop season: The seasonal mean population (Table 1 and Fig. 5) of H. armigera ranged from 0.25 (RAJ-128) to 1.96 (JG-14) larvae per 0.5 m<sup>2</sup>. Data analysis revealed the lowest seasonal mean population density recorded in genotypes RAJ-128 and RVG-202 (0.25 and 0.29 larvae per 0.5 m<sup>2</sup>, respectively), statistically comparable. Following were genotypes Narendran-2 and L-2 with seasonal mean population densities of 0.32 and 1.44 larvae per 0.5 m², respectively, also statistically comparable.

**Percentage of pod damage:** The average percentage of pod damage caused by *H. armigera* ranged from 4.48% to 15.21%,

observed in genotypes Annagiri and JG-130, respectively. Genotypes Annagiri, RVG-202, and RAJ-128 exhibited the lowest pod damage percentages (4.48%, 5.32%, and 5.36%, respectively) and were statistically equivalent. Following were genotypes Narendran-2 and L-2 with pod damage percentages of 9.44% and 9.62%, respectively, also statistically equivalent (Table 1 and Fig. 6).

**Yield:** The mean seed yield (Table 1 and Fig. 7) of chickpea genotypes varied from 18.42 to 28.66 quintals per hectare (q/ha) in genotypes JG-63 and RVG-202, respectively. Genotype RVG-202 and RAJ-128 recorded the highest seed yields (28.66 and 28.25 q/ha, respectively), followed by genotypes L-2 and Annagiri (27.12 and 26.68 q/ha, respectively).

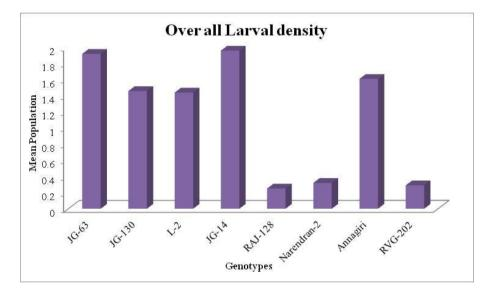


Fig. 5. Overall mean larval population of *H. armigera* on chickpea genotypes

Table 1. Mean larval density of <i>Helicoverpa armigera</i> during different crop stages, pod damage
and yield of chickpea genotypes in <i>Rabi</i> 2023-24

S.	Genotypes	Mean larval density/0.5 m <sup>2</sup>				Pod	Yield
No.		Vegetative stage	Flowering stage	Maturity stage	Average larval density	damage (%)	q/ha.
1	JG-63	0.66	1.43	3.68	1.92	11.14	18.42
2	JG-130	0.43	1.55	2.41	1.46	15.21	24.12
3	L-2	0.75	1.42	2.14	1.44	9.62	27.12
4	JG-14	0.52	1.23	4.12	1.96	14.22	20.54
5	RAJ-128	0.18	0.64	0	0.25	5.36	28.25
6	Narendran-2	0.26	0.68	0.02	0.32	9.44	24.84
7	Annagiri	0.55	1.75	2.54	1.61	4.48	26.68
8	RVG-202	0.22	0.56	0.02	0.29	5.32	28.66
SEm		0.02	0.03	0.05	0.03	1.12	1.98
CD (5%)		0.07	0.10	0.14	0.08	3.26	5.56

Singh et al.; J. Adv. Biol. Biotechnol., vol. 27, no. 10, pp. 1552-1559, 2024; Article no.JABB.125371

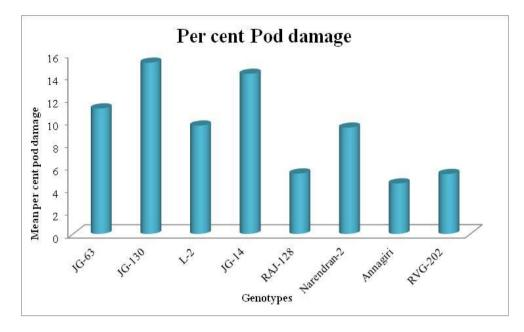


Fig. 6. Mean per cent pod damage of H. armigera on chickpea genotypes

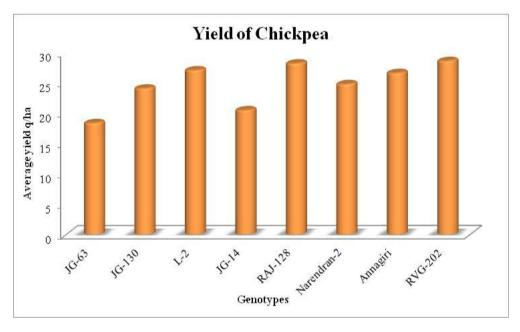


Fig. 7. Mean seed yield (q/ha) of chickpea genotypes

Maurya et al.[3]identified genotypes ICC 1964, ICC 14, ICC 729, and ICC 515 as the least susceptible to *H. armigera*. Kumar et al.[14] and Cheema et al.[15] noted genotype C 235 as tolerant to *H. armigera*, with the lowest pod damage of 5.5%. However, in the present study, pod damage percentage was not considered as a criterion for comparing genotype performance against *H. armigera* incidence, due to variations in the inherent pod bearing capacity of different genotypes.

Ruttoh et al. [16] observed significant variation in larval densities among genotypes and found genotypes EC 58318, ICC 10, ICC 14831, EC 583260, EC 583264, and EC 583250 to exhibit high resistance against *H. armigera*. Dialoke et al.[17]reported that the cultivar ICCV 16903 displayed resistance to *H. armigera*, while Patange et al.[4]and Brar [1] identified the variety Virat as resistant against *H. armigera*. In the present experiment, genotypes RAJ-128 and RVG-202 recorded the lowest seasonal mean larval population of *H. armigera* and proved to be the least preferred genotypes under protected conditions.

#### 4. CONCLUSIONS

Based on the findings of the current study, it can be inferred that genotypes RAJ-128, RVG-202, and Narendran-2 exhibited the lowest seasonal mean population density of *Helicoverpa armigera*. Additionally, genotypes Annagiri, RVG-202, and RAJ-128 showed the lowest pod damage in protected condition. This underscores the significant role of host plant resistance, exemplified by marigold, pea, and chickpea, in managing pests effectively.

#### DISCLAIMER (ARTIFICIAL INTELLIGENCE)

Authors hereby declare that no generative AI technologies such as Large Language Models and text-to-image generators have been used during writing or editing of this manuscript.

#### ACKNOWLEDGEMENTS

Authors are thankful to the Department of Entomology, AKS University, Satna, Madhya Pradesh for providing necessary facilities and for requisite funding towards this research study.

## **COMPETING INTERESTS**

Authors have declared that no competing interests exist.

## REFERENCES

- 1. Brar HS. Host plant resistance in chickpea against *Helicoverpa armigera* (Hübner) (Lepidoptera: Noctuidae). M.Sc. (Ag) Thesis, Punjab Agricultural University; 2014.
- 2. Lateef SS. Gram pod borer (*Heliothis armigera*) (Hub.) resistance in chickpea. Agric Ecol Environ. 1985;14:95-102.
- Maurya RP, Ujagir R, Ahmad T. Evaluation of chickpea (*Cicer arietinum* L.) germplasm for resistance to gram pod borer, *Helicoverpa armigera* Hübner (Lepidoptera: Noctuidae). J Entomol Res. 2019;31:181-6.
- Patange NR, Patil DK, Chandile PG. Field screening of Kabuli genotypes of chickpea against pod borer *Helicoverpa armigera*. In: Abstracts: Innovative Insect

Management Approaches for Sustainable Agro Ecosystem; 2015; AC and RI, TNAU, Madurai, India. p. 265-6.

- Nadeem S, Shafique M, Hamed M, Atta BM, Shah TM. Evaluation of advanced chickpea genotypes for resistance to pod borer, *Helicoverpa armigera* (Hubner) (Lepidoptera: Noctuidae). Pak J Agric Sci. 2013;47:132-5.
- Sharma H, Shukla A, Bhowmick AK, Sharma AK. Evaluation of chickpea (*Cicer arietinum* L.) genotypes against gram pod borer (*Helicoverpa armigera* Hubner) under field conditions. J Entomol Zool Stud. 2018;6(5):597-602.
- Kranthi KR, Jadhav DR, Kranthi S, Wanjari RR, Ali SS, Russel DA. Insecticide resistance in five major insect pests of cotton in India. Crop Prot. 2018;21:449-60.
- Pawar VM. Microbial control of Helicoverpa sp. on pulse crops. In: IPM systems in Agriculture. New Delhi: Aditya Books Pvt. Ltd.; 1998.
- 9. Akbari S, Tahmasebi Z, Kanouni H. Resistant of evaluation chickpea genotypes against chickpea (Cicer arietinum L.) pod borer, Helicoverpa Appl armigera in field. Entomol Phytopathol. 2022;90(1):1-7.
- Dinesh K, Singh RB, Anusha S. Varietal response of chickpea against the gram pod borer, *Helicoverpa armigera* (Hubner) under natural field conditions. Strategies. 2017;25(14):18.
- Jaba J, Devrani A, Agnihotri M, Chakravarty S. Screening of chickpea cultivars against pod borer *Helicoverpa armigera* (Hubner) under unprotected conditions. J Exp Zool India. 2017; 20(2):835-43.
- Jakhar P, Kumar Y, Janu A. Varietal screening in chickpea against gram pod borer, *Helicoverpa armigera* (Hub.) in field conditions using biochemical parameters. Ekin J Crop Breed Genet. 2018;4(2):33-8.
- Ray S, Banerjee A. Assessment of susceptibility of different chickpea (*Cicer arietinum* L.) genotypes against gram pod borer (*Helicoverpa armigera* Hubn.). Environ Ecol. 2022;40(3):1103-11.
- Kumar SVS, Prakash JC, Kumar BA. Identification of chickpea genotypes for resistance to pod borer and Fusarium wilt. Bioinfolet. 2013;10(2B):745-9.
- 15. Cheema HSR, Taggar GK, Sandhu JS, Kooner BS. Screening of chickpea

genotypes for resistance against gram pod borer (*Helicoverpa armigera* Hubner) under field conditions. J Res Punjab Agric Univ. 2010;47:1-3.

 Ruttoh EK, Mulwa RMS, Ngode L, Gohole L, Towett B, Njogu N. Screening for host plant resistance to *Helicoverpa armigera* (Lepidoptera: Noctuidae) in selected chickpea (*Cicer arietinum* L.) genotypes in Kenya. Egerton J Sci Technol. 2013;13:39-55.

17. Dialoke SAM. Screened fifteen different cultivars of chickpea to find the resistance potential of the cultivars when exposed to the insect pest population. Open Essay J. 2014;I(I).

**Disclaimer/Publisher's Note:** The statements, opinions and data contained in all publications are solely those of the individual author(s) and contributor(s) and not of the publisher and/or the editor(s). This publisher and/or the editor(s) disclaim responsibility for any injury to people or property resulting from any ideas, methods, instructions or products referred to in the content.

© Copyright (2024): Author(s). The licensee is the journal publisher. This is an Open Access article distributed under the terms of the Creative Commons Attribution License (http://creativecommons.org/licenses/by/4.0), which permits unrestricted use, distribution, and reproduction in any medium, provided the original work is properly cited.

Peer-review history: The peer review history for this paper can be accessed here: https://www.sdiarticle5.com/review-history/125371