

International Journal of Plant & Soil Science

Volume 36, Issue 9, Page 578-584, 2024; Article no.IJPSS.123384 ISSN: 2320-7035

Efficacy of Noval Nematicide on Rootknot Nematode, *Meloidogyne javanica* and Establishment of Recommended Dose in Mung Bean (*Vigna radiata* L.)

Seema Yadav ^{a*}, S. P. Bishnoi ^b, B.L. Baheti ^c, Hemraj Gurjar ^b, B. S. Chandrawat ^a, Parwati ^a and Ramnarayan Kumhar ^c

^a Department of Nematology, SKN College of Agriculture, SKNAU, Jobner, Rajasthan-303329, India.

^b Division of Nematology, Rajasthan Agricultural Research Institute, Durgapura, Jaipur, SKNAU, Jobner- 302018, India.

^c Department of Nematology, Rajasthan College of Agriculture, MPUAT, Udaipur, Rajasthan -313001, India.

Authors' contributions

This work was carried out in collaboration among all authors. All authors read and approved the final manuscript.

Article Information

DOI: https://doi.org/10.9734/ijpss/2024/v36i95007

Open Peer Review History:

This journal follows the Advanced Open Peer Review policy. Identity of the Reviewers, Editor(s) and additional Reviewers, peer review comments, different versions of the manuscript, comments of the editors, etc are available here: https://www.sdiarticle5.com/review-history/123384

> Received: 11/07/2024 Accepted: 14/09/2024 Published: 17/09/2024

Original Research Article

ABSTRACT

The study was carried out to efficacy of newer nematicide (fluensulfone 2% GR) at different doses under field conditions on mung bean. Total seven treatments were used with different doses of fluensulfone 2% GR *i.e.*, T₁ - fluensulfone 2% GR 10 kg/ha., T₂ - fluensulfone 2% GR 12 kg/ha., T₃ - fluensulfone 2% GR 14 kg/ha., T₄ - fluensulfone 2% GR 16 kg/ha., T₅ - fluensulfone 2% GR 18

*Corresponding author: E-mail: ssy.seema@gmail.com;

Cite as: Yadav, Seema, S. P. Bishnoi, B.L. Baheti, Hemraj Gurjar, B. S. Chandrawat, Parwati, and Ramnarayan Kumhar. 2024. "Efficacy of Noval Nematicide on Root-Knot Nematode, Meloidogyne Javanica and Establishment of Recommended Dose in Mung Bean (Vigna Radiata L.)". International Journal of Plant & Soil Science 36 (9):578-84. https://doi.org/10.9734/ijpss/2024/v36i95007. kg/ha., T₆- fluensulfone 2% GR 20 kg/ha., T₇ - carbofuran 3G 50 kg/ha and T₈ - untreated check (control) maintained for comparison. The observations were recorded on plant growth characters (shoot length (cm), shoot weight (gm), root length (cm), and root weight (gm)) and nematode reproduction (number of galls per plant, number of egg mass per plant, number of eggs per egg mass, nematode juveniles per 200 cc soil and final nematode population). Treated plant with fluensulfone 2% GR with the dose of 20kg/ha found to be the best to given the maximum plant growth characters and minimized nematode reproduction.

Keywords: Mung bean; root-knot nematode; meloidogyne javanica; nematicide; management.

1. INTRODUCTION

"Mung bean (Vigna radiata L. Wilczek). commonly known as Mung bean or Moong, belonging to the family Leguminoceae and subfamily Papilionceae, is an herbaceous, annual crop, mostly grown under semi-arid and subtropical climate" [1]. "Mung bean is widely used as human food, green manure, forage for livestock and for medicinal purposes" [2,3]. "As human food, it is consumed generally as boiled, or cooked with vegetables or meat, as well as a dessert or incorporated in bread or cake" [4]. "The root-knot nematodes (Meloidogyne spp.) are considered as one of the most destructive pests of mung bean limiting its production" [5]. "Extent of damage caused by root-knot nematode invasion varies with the initial nematode density present in the soil, host, cultural conditions and weather parameters like temperature, moisture etc. Meloidogyne javanica may complete its biological cycle in about 30-34 days when soil temperatures range from 25-30°C" [6]. "Root-knot nematodes (Meloidogyne spp.) are believed to be damaging approximately 50% of the global food grain production and thus, have been regarded as one of the most destructive plant pathogens" [7]. "These soil pathogens cause typical root galls that interfere with nutrients and water absorption resulting in nutritional deficiencies reflected in leaf yellowing and stunted growth which affect the yield of crops both qualitatively and quantitatively" [8]. "Severe economic losses up to 14 to 29% in bean has been reported" mung [9,10]. "Management of nematode is much difficult as compare to other pathogen because nematodes mainly attack underground parts of plants" [11]. "Fluensulfone is a new nematicide of the fluoroalkenyl group that has significantly reduced environmental impact with low toxicity to nontarget insects and mammals. New non-fumigant nematicides (fluensulfone) were tested in sick field mung bean trials aiming to evaluate its efficacy on the control of Meloidogyne javanica soil and root populations and plant productivity.

Fluensulfone is a new nematicide of the fluoroalkenyle chemical class that was registered in the USA in 2014, capable of affecting the mobility, with an irreversible nematodes nematicidal activity, which differs from the nematostatic organophosphates and carbamates" [12]. "Studies on the appro- priate of application and methods efficacv of fluensulfone are still limited, as their mode of action remains unknown, however, some studies have shown the effectiveness of this nematicide in the control of Meloidogyne" [13,14,12]. Present study the effect of various doses of fluensulfone and chemical check carbofuran 3G were investigated for the management of root knot nematode, Meloidogyne javanica affecting the mung bean (Vigna radiata).

2. MATERIALS AND METHODS

The experiments on nematode management were conducted in root-knot nematode infected sick field, Division of Nematology at the Rajasthan Agricultural Research Institute (RARI), Durgapura, Jaipur (Rajasthan). An experiment was carried out to test the efficacy of various dose of newer nematicide (fluensulfone 2% GR). The required quantity of newer nematicide was measured separately for each replication with the doses of *i.e.*, T₁ - fluensulfone 2% GR 10 kg/ha., T₂ - fluensulfone 2% GR 12 kg/ha., T₃ fluensulfone 2% GR 14 kg/ha., T₄ - fluensulfone 2% GR 16 kg/ha., T5- fluensulfone 2% GR 18 kg/ha., T₆- fluensulfone 2% GR 20 kg/ha. And T₇ - carbofuran 3G 50 kg/ha as a chemical check, T₈ - untreated check (control). Fluensulfone 2% GR mixed in soil at the time of sowing as per treatment wise and sowing of mung bean crop. The experiment was laid out in randomized block design (RBD) with 3 replications (750 m² each replication). Observations were recorded on plant growth parameters {shoot length (cm), root length (cm), shoot weight (gm), root weight(gm), vield (g/ha.)} and nematode reproduction (number of galls per plant, number of egg

masses per plant, number of eggs per egg mass, nematode juveniles per 200 cc soil and final nematode population).

2.1 Statistical Analysis

After completion of experiment, data were statically analyzed for interpretation of research findings. The critical deference was calculated for comparison of treatment for significant at 5% level of significance. Summary table along with SEm±, CD and CV were worked out.

3. RESULTS

To test the efficacy of newer nematicide (Fluensulfone 2% GR) at different doses under field conditions in mung bean. Total seven

treatments were used with different doses of fluensulfone 2% GR *i.e.*, T₁ - fluensulfone 2% GR 10 kg/ha., T₂ - fluensulfone 2% GR 12 kg/ha., T₃ - fluensulfone 2% GR 14 kg/ha., T₄ fluensulfone 2% GR 16 kg/ha., T5- fluensulfone 2% GR 18 kg/ha., T₆- fluensulfone 2% GR 20 kg/ha., T₇ - carbofuran 3G 50 kg/ha and T₈ untreated check was also maintained for comparison. The observations on plant growth characters (shoot length (cm), shoot weight (gm), root length (cm), and root weight (gm)) and nematode reproduction (number of galls per plant, number of egg mass per plant, number of eggs per egg mass, nematode juveniles per 200 cc soil and final nematode population) were recorded.

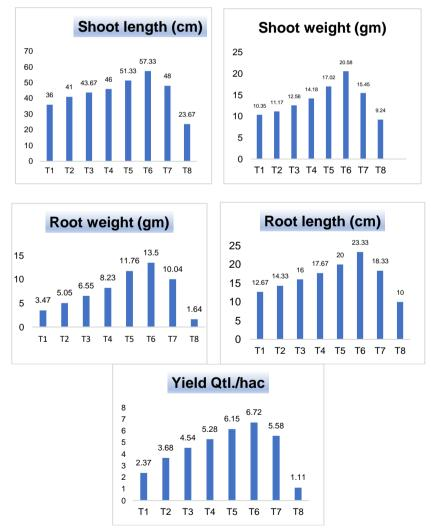


Fig. 1. Efficacy of newer nematicide on plant growth characters in mung bean infected with root-knot nematode, *M. Javanica*

T₁- Fluensulfone 2% GR @ 10kg/ha T₃- Fluensulfone 2% GR @ 14kg/ha T₅- Fluensulfone 2% GR @ 18kg/ha T₇- carbofuran 3G @ 50 kg/Ha T₂- Fluensulfone 2% GR @ 12kg/ha T₄- Fluensulfone 2% GR @ 16kg/ha T₆- Fluensulfone 2% GR @ 20kg/ha T₈- control

| Treatment | Plant Growth Characters | | | | Yield q/ha | Nematode Reproduction | | | | |
|-----------|-------------------------|----------------------|---------------------|---------------------|------------|-----------------------|----------------------------|----------------------------|---------------------------------|---------------------------------|
| | Shoot length (cm) | Shoot weight (gm) | Root length (cm) | Root weight (gm) | | No. of galls/Plant | No. of egg masses/Plant | Number of eggs/egg mass | Nematode juvenile/200cc soil | Final nematode population |
| T1 | 36.00 | 10.35 | 12.67 | 3.47 | 2.37 | 55.33 | 54.33 | 207.00 | 582.00 | 11,757.67 |
| T2 | 41.00 | 11.17 | 14.33 | 5.05 | 3.68 | 46.67 | 44.67 | 194.00 | 541.67 | 9,114.00 |
| Т3 | 43.67 | 12.56 | 16.00 | 6.55 | 4.54 | 39.00 | 37.00 | 184.67 | 506.67 | 7,222.66 |
| T4 | 46.00 | 14.18 | 17.67 | 8.23 | 5.28 | 29.00 | 27.00 | 173.00 | 426.67 | 5,038.33 |
| T5 | 51.33 | 17.02 | 20.00 | 11.76 | 6.15 | 15.33 | 13.67 | 155.33 | 228.33 | 2,417.66 |
| Т6 | 57.33 | 20.58 | 23.33 | 13.50 | 6.72 | 10.67 | 7.67 | 146.67 | 165.67 | 1,332.33 |
| T7 | 48.00 | 15.45 | 18.33 | 10.04 | 5.58 | 21.00 | 19.00 | 165.33 | 247.67 | 3,440.33 |
| Т8 | 23.67 | 9.24 | 10.00 | 1.64 | 1.11 | 87.33 | 90.00 | 261.67 | 659.33 | 24,105.33 |
| SEm± | 1.94 | 0.53 | 0.64 | 0.18 | 0.18 | 2.77 | 3.08 | 4.80 | 22.32 | 564.85 |
| CD 5% | 5.67 | 1.55 | 1.87 | 0.52 | 0.54 | 8.10 | 9.02 | 14.05 | 65.30 | 1,729.90 |
| CV | 7.74 | 6.66 | 6.71 | 4.11 | 7.18 | 12.61 | 14.56 | 4.47 | 9.21 | 12.14 |

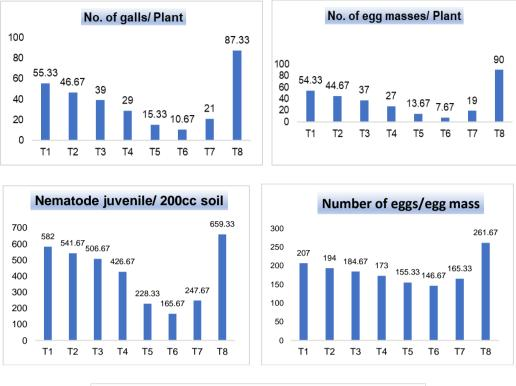
Table 1. Efficacy of newly nematicide on plant growth characters and nematode reproduction in sick field

 1. Initial Nematode Population – 441 J2/ 200cc Soil
 2. Average value of three replication

 T₁- Fluensulfone 2% GR @ 10kg/ha
 T₂- Fluensulfone 2% GR @ 12kg/ha
 T₃- Fluensulfone 2% GR @ 14kg/ha

 T₄- Fluensulfone 2% GR @ 16kg/ha
 T₄- Fluensulfone 2% GR @ 16kg/ha

T5- Fluensulfone 2% GR @ 18kg/ha T6- Fluensulfone 2% GR @ 20kg/ha T7- Chemical check (carbofuran 3G @ 50 kg/Ha) T8- control



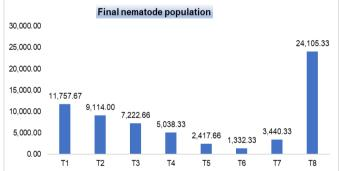


Fig. 2. Efficacy of newer nematicide on nematode reproduction in mung bean infected with root-knot nematode, *M. Javanica*

- T_1 Fluensulfone 2% GR @ 10kg/ha T_3 - Fluensulfone 2% GR @ 14kg/ha T_5 - Fluensulfone 2% GR @ 18kg/ha
- T₇- carbofuran 3G @ 50 kg/Ha

3.1 Plant Growth Parameters

Result showed that application of nematicide fluensulfone 2% GR 20 kg/ha was recorded as the most effective treatment with maximum plant growth characters {shoot length (57.33 cm), shoot weight (20.58 gm), root length (23.33 cm), root weight (13.50 gm) and Yield (q/ha) (6.72)} followed by fluensulfone 2% GR 18 kg/Ha, carbofuran 3G @ 50 kg/ha. While, minimum plant growth characters and maximum nematode reproduction was observed with untreated check.

 T_2 - Fluensulfone 2% GR @ 12kg/ha T_4 - Fluensulfone 2% GR @ 16kg/ha T_6 - Fluensulfone 2% GR @ 20kg/ha T_8 - control

3.2 Nematode Reproduction Parameters

Result showed that significantly decreased number of galls per plant as compared to untreated check. Among application of nematicide fluensulfone 2% GR 20 kg/ha was recorded as the most effective treatment with minimum nematode reproduction parameter (number of galls per plant (10.67), number of egg mass per plant (7.67), number of eggs per egg mass (146.67), nematode juveniles per 200 cc soil (165.67) and final nematode population (1332.33)} followed by fluensulfone 2% GR 18

kg/Ha, carbofuran 3G @ 50 kg/ha. While, minimum plant growth characters and maximum nematode reproduction was observed with untreated check.

4. DISCUSSION

"The findings of present investigation were similar with findings of studies have shown that fluensulfone has a broad range of effects that impact on nematode reproduction, development, feeding and motility and ultimately has nematicidal action. Whilst C. elegans is less susceptible to fluensulfone than M. javanica" [12]. "Proved fluensulfone to be very effective in controlling root-knot nematodes, Meloidogyne spp. by soil application. whereas, fluensulfone effectively Xiphinema control can and Longidorus in fig plant especially by pre-planting treatment" [14]. "Observed low rates of gall in lima bean when submitted to treatment with fluensulfone, this treatment also increased the productivity" [15]. "Tested new non-fumigant nematicides (fluensulfone, fluopyram and fluazaindolizine) in greenhouse tomato to evaluate their efficacy on the control of Meloidogyne incognita in soil and root populations along with plant productivity" [16]. "Recorded metham sodium @ 45 ml/m 2 as the most effective fumigant followed by metham sodium @ 35 ml/m2 and STTC @ 45 ml/m2 over control to reduce nematode reproduction and enhance plant growth characters" [17]. "Studied the management of complex diseases caused by Meloidogyne incognita and Fusarium fungus and found the significant reduction in nematode population and maximum improvement in plant growth parameter with carbofuran treated plot" [18]. The observations of our study and other researchers show that use of chemical nematicide will reduce the nematode infestation in different crops and also increase the plant growth characters.

5. CONCLUSION

Root-knot nematode is considered one of the serious pests that cause huge economical loss to different agricultural plants and reduce the production. Our study demonstrated that fluensulfone is an effective tool for managing *Meloidogyne javanica* in mung bean. In addition, the low worker safety concerns, easy of application. The newer nematicide fluensulfone 2% GR with the dose of 20 kg/ha was found the best in giving maximum plant growth parameters

of mung bean and minimum population of *Meloidogyne javanica*.

DISCLAIMER (ARTIFICIAL INTELLIGENCE)

I hereby declare that NO generative AI technologies such as Large Language Models (ChatGPT, COPILOT, etc) and text-to-image generators have been used during writing or editing of this manuscript.

ACKNOWLEDGEMENT

The authors are grateful to Head of Department for providing facilities and support for carrying out the research experiment in Division of Nematology at RARI Durgapura and Department of Nematology at SKNAU Jobner Jaipur.

COMPETING INTERESTS

Authors have declared that no competing interests exist.

REFERENCES

- 1. Sumita K, Das D, Sinha AK. Management of root-knot nematode, *Meloidogyne incognita* on green gram through bioagents. Indian Journal of Nematology. 2014;44(2): 247-249.
- Huijie Z, Ninghui L, Xuzhen C, Weinberger K. The Impact of Mungbean Research in China. Shanhua AVDRC Publication. 2003;26(14):03-350
- 3. Ugese FD, Avav T. Response of mungbean (*Vigna radiata*) to phosphorus application in a southern guinea savanna location of Nigeria. Journal of Sustainable Tropical Agricultural Research. 2005; 13:77-80.
- Mendoza EMT, Adachi M, Bernardo AEN, Utsumi S. Mungbean [*Vigna radiata* (L.) Wilczek] globulins: Purification and characterization. Journal of Agricultural and Food Chemistry. 2001;49(3):1552-1558.
- Sikora RA, Greco N. Nematode parasites of Food Legumes. In Luc M, sikora RA, Bridge, J. editors. Plant parasitic nematodes in subtropical and tropical agriculture. Wallingford, UK: CAB International, Institute of Parasitology. 1993;629.
- 6. Joshi V, Kumar S, Rawat S. Study on infection and development of root-Knot

nematode, *Meloidogyne javanica* on mungbean. Journal of Entomology and Zoology Studies. 2020;8(1):1621-1626.

- Sasser JN, Freckman DW, Veech JA, Dickson DW. Vistas on nematology. Society of Nematologist. 1987;7-14.
- 8. Bernard GC, Egnin M, Bonsi C. The impact of plant-parasitic nematodes on agriculture and methods of control. Nematology-Concepts, Diagnosis and Control. 2017;1:121-151.
- Anonymous. Root knot nematodes in India- A Comprehensive Monograph. AICRP on Plant Parasitic Nematodes with Integrated Approach for their Control, IARI, New Delhi, India. 2014;3.
- 10. Kumar Vinod, Khan MR, Walia RK. Crop loss estimations due to plant-parasitic nematodes in major crops in India. The National Academy of Sciences, India; 2020.
- Sikora RA, Fernandez E. Nematode's parasites of vegetables. In: Liuc M, Sikora RA, Bridge J (Eds.), Plant Parasitic Nematodes in Subtropical and Tropical Agriculture. CAB International, Wallingford (GBR). 2005:319–392.
- Oka Y, Shuker S, Tkachi N. Nematicidal efficacy of MCW-2, a new nematicide of the fluoroalkenyl group, against the root-knot nematode *Meloidogyne javanica*. Pest Management Science: formerly Pesticide Science. 2009;65(10): 1082-1089.

- Morris KA, Langston DB, Davis RF, Noe JP, Dickson DW, Timper P. Efficacy of various application methods of fluensulfone for managing root-knot nematodes in vegetables. Journal of Nematology. 2016;48(2):65-71.
- 14. Oka Y, Shuker S, Tkachi, N. Systemic nematicidal activity of fluensulfone against the root-knot nematode *Meloidogyne incognita* on pepper. Pest Management Science. 2012;68(2):268-275.
- Jones JG, Kleczewski NM, Desaeger J, Meyer SL, Johnson GC. Evaluation of nematicides for southern root-knot nematode management in lima bean. Crop protection. 2017;96:151-157.
- Silva JDO, Loffredo A, Rocha MR, Becker JO. Efficacy of new nematicides for managing *Meloidogyne incognita* in tomato crop. Journal of Phytopathology. 2019; 167(5):295-298.
- Gurjar OP, Sharma MK, Gurjar HR, Gocher D. Management of root-knot nematode (*Meloidogyne incognita*) in poly house on tomato (*Solanum esculentum*) as soil fumigation through chemicals. Bulletin of Environment, Pharmacology and Life Sciences. 2020;9(11):10-14.
- Patil JA, Yadav S, Kumar A. Management of root-knot nematode, *Meloidogyne incognita* and soil borne fungus, *Fusarium oxysporum* in cucumber using three bioagents under polyhouse conditions. Saudi Journal of Biological Sciences. 2021;28(12):7006–7011.

Disclaimer/Publisher's Note: The statements, opinions and data contained in all publications are solely those of the individual author(s) and contributor(s) and not of the publisher and/or the editor(s). This publisher and/or the editor(s) disclaim responsibility for any injury to people or property resulting from any ideas, methods, instructions or products referred to in the content.

© Copyright (2024): Author(s). The licensee is the journal publisher. This is an Open Access article distributed under the terms of the Creative Commons Attribution License (http://creativecommons.org/licenses/by/4.0), which permits unrestricted use, distribution, and reproduction in any medium, provided the original work is properly cited.

Peer-review history: The peer review history for this paper can be accessed here: https://www.sdiarticle5.com/review-history/123384