

Journal of Engineering Research and Reports

Volume 26, Issue 8, Page 34-48, 2024; Article no.JERR.120464 ISSN: 2582-2926

Interdisciplinary Applications of AI: Dermatology and Psychology

Nova Shek ^{a++*}, Eunseo Lee ^{a++}, Grace Lee ^{a++}, Hayden Ko ^{a++} and Eugene Lee ^{a++}

^a Sun Academics Research Scholars, USA.

Authors' contributions

This work was carried out in collaboration among all authors. All authors read and approved the final manuscript.

Article Information

DOI: https://doi.org/10.9734/jerr/2024/v26i81227

Open Peer Review History:

This journal follows the Advanced Open Peer Review policy. Identity of the Reviewers, Editor(s) and additional Reviewers, peer review comments, different versions of the manuscript, comments of the editors, etc are available here: https://www.sdiarticle5.com/review-history/120464

Review Article

Received: 20/05/2024 Accepted: 22/07/2024 Published: 24/07/2024

ABSTRACT

Artificial Intelligence (AI) is profoundly transforming interdisciplinary domains like dermatology and psychology, providing revolutionary possibilities in the areas of diagnosis, treatment, and patient care. Al-driven solutions in dermatology are improving diagnostic accuracy by analyzing medical photos to identify skin disorders such as melanoma with a level of precision comparable to that of professional dermatologists. These technologies utilize machine learning algorithms that have been trained on extensive datasets to detect minor patterns and anomalies in skin lesions. This enables the early detection of skin conditions and the creation of personalized treatment strategies. Moreover, artificial intelligence (AI) assists in optimizing the efficiency of workflows, minimizing diagnostic inaccuracies, and enhancing the availability of dermatological treatment, particularly in places with limited access to healthcare services. Within the field of psychology, artificial intelligence (AI) has a significant influence. It is utilized to assess individuals' mental well-being by analyzing their text and speech patterns, employing techniques such as natural language

++ Amplify Teens Research Scholars;

*Corresponding author: Email: researchscholars@sunacademics.com;

Cite as: Shek, Nova, Eunseo Lee, Grace Lee, Hayden Ko, and Eugene Lee. 2024. "Interdisciplinary Applications of AI: Dermatology and Psychology". Journal of Engineering Research and Reports 26 (8):34-48. https://doi.org/10.9734/jerr/2024/v26i81227. processing and sentiment analysis. Artificial intelligence algorithms have the capability to observe and analyze patient interactions, offering immediate and accurate observations regarding emotional states and possible psychological illnesses. The incorporation of AI enables more precise evaluations and prompt actions, enhancing conventional therapeutic methods. In addition, chatbots and virtual therapists that utilise artificial intelligence provide instant assistance and ongoing supervision, thereby extending the accessibility of mental health care. The integration of AI with dermatology and psychology not only improves diagnostic skills and treatment results but also highlights the significance of interdisciplinary collaboration in advancing healthcare. By using artificial intelligence (AI), these industries can utilize data-driven analysis to provide more accurate, tailored, and easily accessible healthcare, thereby enhancing patient results and quality of life.

Keywords: Artificial Intelligence (AI); dermatology; psychology; patient.

1. INTRODUCTION

Both the discipline of dermatology and the field of psychology are undergoing a transformation as a result of the multidisciplinary applications of artificial intelligence as they improve diagnosis accuracy, therapeutic efficacy, and overall patient care [1]. Tools driven by artificial intelligence, such as machine learning algorithms and neural networks, are used in the field of dermatology to analyze enormous datasets of skin photographs in order to identify and categories skin disorders with a high degree of accuracy [2]. Dermatologists are able to diagnose disorders such as melanoma. psoriasis, and eczema with more precision and speed with the use of these instruments. This has the potential to detect diseases at an earlier stage and bring about better outcomes for patients. A further application of artificial intelligence is the ability to personalize treatment plans by predicting how patients will react to various medications based on their individual characteristics [3]. Artificial intelligence has a wide range of applications in the field of psychology, ranging from chatbots for mental health to complex platforms for monitoring and analyzing behavioral patterns [4]. Technologies that are powered by artificial intelligence have the ability to offer quick resources and coping strategies to those who are experiencing mental health crises [5]. These technologies can provide support and intervention in real time. The purpose of machine learning algorithms is to discover early indicators of mental health difficulties and prescribe preventative treatments by analyzing data from a variety of sources, such social media, wearable devices, as and electronic health records [6]. Artificial intelligence has the potential to improve therapy processes by offering insights into patient development and anticipating treatment results. This enables interventions that are more personalized to the individual and more effective [7-10].

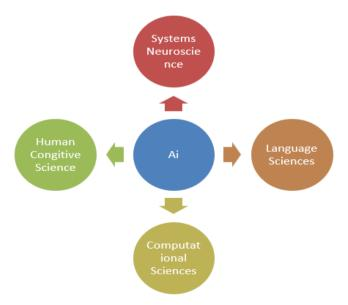


Fig. 1. AI multidisciplinary applications

The application of artificial intelligence in these areas encourages a holistic approach to health care, which combines insights from both physical and mental health in order to provide care that is more thorough. It is not only that the combination of artificial intelligence with dermatology and psychology enhances the capacities of medical practitioners, but it also gives patients the ability to receive medical attention that is more easily accessible, more individualized, and more timely [11]. There is a high probability that the multidisciplinary uses of artificial intelligence will continue to grow as the technology continues to advance. This will further blur the lines between various fields of medicine and create a healthcare system that is more coordinated and effective [12, 13].

1.1 Brief Overview of AI in Healthcare

The application of machine learning (ML) algorithms and other cognitive technologies in medical contexts is referred to as artificial intelligence (AI) in healthcare, which is an umbrella term of its own [14]. At its most fundamental level, artificial intelligence (AI) refers to the process by which computers and other machines imitate human cognition and are able to learn, think, and make decisions or take actions when necessary [15]. When it comes to healthcare, artificial intelligence (AI) refers to the utilization of computers to analyze and take action on medical data, typically with the intention of predicting a specific outcome [16,17]. The application of machine learning and other cognitive sciences for the goal of medical diagnosis is a prominent use case of artificial intelligence in the healthcare industry [18]. Artificial intelligence can assist medical professionals in providing more accurate diagnosis and treatment plans by utilizing patient data and other information obtained from patients [19]. Artificial intelligence can also assist in making healthcare more proactive and predictive by analyzing large amounts of data in order to produce improved recommendations for patients regarding preventive care [20]. When it comes to the larger landscape of big data, the healthcare industry is among the most important industries because of the crucial role it plays in a society that is both productive and doing well [21]. When applied to healthcare data, artificial intelligence has the potential to actually be a matter of life and death [22]. AI can provide assistance to medical professionals, nurses, and other healthcare workers in their day-to-day work [23, 24]. The application of artificial intelligence in the

medical field has the potential to improve preventive care and quality of life, bring about more precise diagnoses and treatment regimens, and ultimately result in better patient outcomes. Al is also capable of predicting and tracking the spread of infectious diseases by analyzing data from a variety of sources, including healthcare, the government, and other organizations [25]. As a consequence of this, artificial intelligence has the potential to play a significant part in the field of global public health by serving as a weapon against diseases and pandemics [26].

1.2 Importance of Interdisciplinary Applications of AI

The applications of artificial intelligence that span disciplines are bringing about a several transformation in a variety of professions by encouraging creativity and addressing complicated challenges that individual disciplines are unable to manage on their own [27,28]. In the field of medicine, the use of artificial intelligence disciplines psychology to such as and dermatology shows its potential. We see breakthroughs in early detection of skin malignancies, personalized treatment regimens, and increased diagnostic accuracy as a result of merging the analytical capabilities of artificial intelligence with dermatology [29]. All of these things collectively contribute to a major improvement in patient outcomes. The field of psychology makes use of artificial intelligence to assist in the identification of patterns in mental the prediction of treatment health data. responses, and the development of personalized therapy interventions [30]. This ultimately results in an improvement in the accuracy and efficiency of mental health care. Beyond the realm of healthcare, interdisciplinary applications of artificial intelligence extend to fields such as environmental science, where AI models forecast climate patterns and assist in conservation efforts, and education, where Al-driven systems give personalized learning experiences and detect students who are at risk [31]. It is not only the combination of artificial intelligence with a wide range of fields that propels technological advancement, it also results but in comprehensive solutions that are more resilient and efficient. By fostering collaboration, encouraging original thinking, and eventually leading to breakthroughs that have far-reaching benefits on society, this strategy that draws from multiple disciplines is particularly effective [32-34].

Shek et al.; J. Eng. Res. Rep., vol. 26, no. 8, pp. 34-48, 2024; Article no. JERR. 120464



Fig. 2. Al applications in healthcare

2. AI IN DERMATOLOGY

The field of dermatology is undergoing a transformation as a result of the application of artificial intelligence (AI), which is boosting diagnosis accuracy, optimizing treatment regimens, and expanding access to skin care products [35]. A degree of precision that is comparable to or even surpasses that of expert dermatologists is achieved through the utilization of machine learning algorithms, particularly deep learning, in the process of analyzing medical images [36]. This allows for the identification of disorders such as melanoma. Tools that are powered by artificial intelligence are able to quickly analyze enormous volumes of data from dermoscopic images, identifying subtle patterns and abnormalities that the human eye could miss. Personalized treatment plans are also made possible with the use of artificial intelligence (AI) through the incorporation of patient data, which includes genetic information and lifestyle characteristics, in order to forecast treatment outcomes and recommend individualized actions [37]. This results in fewer unneeded biopsies and procedures, in addition to improving the quality of treatment provided to patients. Increasing access to dermatological treatment, particularly in places that are underserved or distant, is made possible by tele

dermatology, which is powered by artificial intelligence. This technology enables patients to obtain professional evaluations and guidance through their smartphones or other digital devices [38].

Although significant breakthroughs have been made, there are still difficulties that need to be addressed, such as maintaining data privacy, correcting algorithmic biases, and securing regulatory permissions. The ongoing development of artificial intelligence technologies and their incorporation into clinical practice, on the other hand, shows a great deal of promise for the future of dermatology. This has the potential to revolutionize the way skin disorders are identified and treated all over the world [39-41].

2.1 Diagnostic Tools

Through the enormous improvement of diagnostic tools, Artificial Intelligence (AI) is bringing about a revolution in the field of intelligence-driven dermatology. Artificial systems, in particular those that make use of deep learning algorithms, have demonstrated exceptional accuracy in recognizing and diagnosing a wide variety of skin disorders, such as melanoma, psoriasis, and acne [42]. The training of these systems takes place on enormous datasets that contain hundreds of photos. This training enables the algorithms to recognize tiny patterns and abnormalities that the human eve could miss. For example. convolutional neural networks (CNNs) are utilized in the process of analyzing dermoscopic images [43]. This allows dermatologists to obtain trustworthy second views and contributes to the early diagnosis of skin cancer. Tools powered by artificial intelligence can also be used to optimize processes by prioritizing cases according to their level of urgency and even recommending probable diagnoses during patient meetings. In addition, mobile applications that are coupled with artificial intelligence can give patients the ability to conduct preliminary self-assessments, which can subsequently improve early detection and prompt urgent medical consultations [44]. The landscape of skin disease diagnosis and management is poised to be transformed by artificial intelligence (AI) due to its ability to improve diagnostic accuracy, reduce human error. and increase accessibility to dermatological care [45].

2.1.1 Skin cancer detection

Artificial intelligence (AI) is revolutionizing the field of dermatology, particularly in the early detection and diagnosis of skin cancer [46]. Leveraging advanced machine learning algorithms, AI systems can analyze medical images with remarkable accuracy, often surpassing human dermatologists in identifying

malignant lesions [47]. These AI tools are trained on vast datasets of dermoscopic images. learning to discern subtle patterns and anomalies indicative of various skin cancers, including melanoma, basal cell carcinoma, and squamous cell carcinoma [48]. One of the most significant advantages of AI in skin cancer detection is its to ability provide rapid and consistent evaluations, which is crucial for early diagnosis and treatment. Early detection significantly improves the prognosis for skin cancer patients, treatments are more effective as when administered at an early stage [49]. Furthermore, Al-driven diagnostic tools can be deployed in care settings or even through primary telemedicine platforms, making expert-level diagnostic capabilities accessible to a broader population. This democratization of healthcare has the potential to reduce disparities in cancer care and outcomes [50]. Additionally, ongoing improvements in AI algorithms, fueled by continuous learning and integration of new data, promise to enhance the accuracy and reliability of these systems even further. However, the integration of AI in dermatology also presents challenges, such as the need for standardized protocols for AI implementation, data privacy concerns, and the importance of maintaining a human-in-the-loop approach to ensure that AI complements rather than replaces the expertise of dermatologists. Overall, AI holds tremendous promise in transforming skin cancer detection, paving the way for more timely, accurate, and accessible dermatological care [51-53].

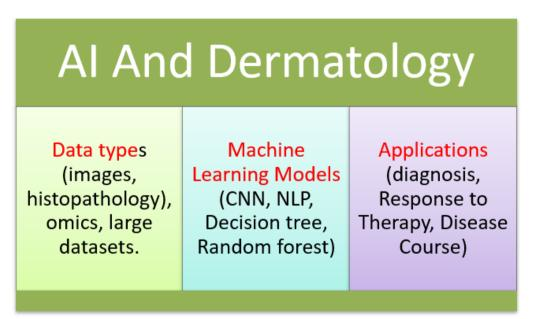


Fig. 3. Al In dermatology

Shek et al.; J. Eng. Res. Rep., vol. 26, no. 8, pp. 34-48, 2024; Article no. JERR. 120464

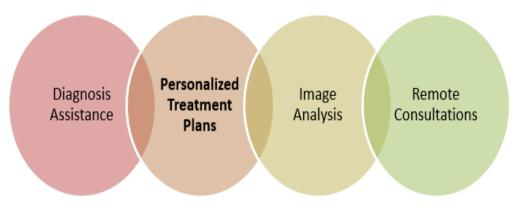


Fig. 4. Al's role in dermatology treatment planning

2.1.2 Identifying other skin conditions (Eczema, Psoriasis, Etc.)

The field of dermatology has been greatly influenced by Artificial Intelligence (AI), specifically in the detection and diagnosis of several skin disorders including eczema and psoriasis [54]. Al algorithms, particularly those utilizing deep learning and neural networks, have exhibited exceptional precision in analyzing dermatological photos [55]. These algorithms are trained on extensive datasets comprising hundreds of photos of skin disorders, allowing them to acquire knowledge and recognize tiny patterns that could go unnoticed by humans [56-58]. AI can assist in distinguishing eczema, a disorder characterized by inflamed, itchy, and red patches of skin, from other visually similar conditions. AI can offer an initial diagnosis and recommend possible treatment options bv examining the texture, colour, and form of the afflicted area. AI can aid in differentiating psoriasis, characterized by red, scaly plaques, from other skin conditions and in tracking the disease's advancement over time [59-62]. Al tools can improve the accuracy of diagnosis by integrating supplementary data, such as patient symptom history and patterns. This comprehensive method enables a more thorough evaluation, resulting in improved treatment results [63]. In addition, applications and platforms powered by artificial intelligence are increasing the availability of dermatological treatment. Patients have the ability to submit photographs of their skin concerns via cellphones, allowing them to receive prompt evaluations and advice without the necessity of an immediate appointment with a dermatologist. This is especially advantageous in distant or underdeveloped regions where there is little availability of specialized healthcare. Al is assisting in the creation of customized treatment

strategies. Through the analysis of data from several patients, artificial intelligence (AI) has the ability to determine the most successful treatments for certain illnesses and patient demographics. This allows for personalized suggestions that cater to individual needs. This not only improves the effectiveness of treatment but also reduces the occurrence of negative side effects. The incorporation of artificial intelligence (AI) in the field of dermatology is constantly advancing, with ongoing studies dedicated to enhancing the precision and dependability of AI systems. The ultimate goal is to assist dermatologists providing in top-notch. streamlined, and tailored healthcare [64,65].

2.2 Treatment Planning

Al is revolutionizing dermatology treatment planning through advanced technologies such as machine learning and deep learning. These tools analyze vast datasets, including images and patient histories, to assist dermatologists in diagnosing skin conditions with unprecedented accuracy. AI systems can identify patterns and anomalies in skin lesions, moles, and rashes, enabling early detection of diseases like melanoma [66]. This early detection is crucial as it significantly improves patient outcomes. Al also personalizes treatment plans by considering individual patient data, including genetic information and past responses to treatments [67]. This personalized approach ensures that patients receive the most effective therapies tailored to their unique conditions. Moreover, AI can continuously learn and update its algorithms based on new data, ensuring that dermatologists have access to the latest advancements and research findings. This dynamic learning capability is particularly valuable in dermatology, where new treatments and discoveries are constantly emerging [68, 69]. Al-powered tools can streamline administrative tasks, allowing dermatologists to focus more on patient care. For instance. Al can handle appointment scheduling. patient follow-ups. and medical record management, reducing the administrative burden on healthcare professionals. The integration of AI in dermatology also promotes telemedicine, providing patients with access to dermatological care regardless of their geographic location. By analyzing images sent by patients, AI can offer preliminary diagnoses and treatment suggestions, which are then reviewed by a dermatologist [70,71]. This not only enhances accessibility but also speeds up the diagnostic process, ensuring timely medical intervention. Overall, AI in dermatology treatment planning represents a significant advancement, promising improved diagnostic accuracy, personalized care, and enhanced efficiency in managing skin conditions [72].

2.3 Monitoring Treatment Effectiveness

As a means of monitoring the efficacy of treatment in a variety of ways, artificial intelligence is rapidly being incorporated into dermatology. The analysis of skin photographs over time is a prominent application of this technology at the moment. When artificial intelligence algorithms analyze photographs of skin diseases before and after therapy, they are able to identify small changes that may suggest an improvement or worsening of the condition under consideration. This function is especially helpful in the diagnosis and treatment of illnesses such as psoriasis, eczema, and acne, where visual assessment is an essential component in assessing the effectiveness of treatment [59]. Large datasets of patient records can be analyzed by systems driven by artificial intelligence in order to detect trends in treatment responses. It is possible for artificial intelligence to assist dermatologists in refining treatment plans for specific patients by comparing treatment protocols with outcomes across a variety of patient demographics and diseases. This will result in care that is more individualized and effective [60]. Through the examination of worrisome lesions, photos for artificial intelligence algorithms can provide assistance in the early detection of skin malignancies. This might potentially lead to earlier intervention and improved patient outcomes. These systems are able to acquire knowledge from huge amounts of data, which makes it possible for them to continuously improve their diagnostic accuracy and contribute to more precise monitoring of the

success of treatment over time [61]. Enhancing therapy monitoring, boosting diagnostic accuracy, and eventually optimizing patient care through data-driven insights and personalized medicine techniques are all potential outcomes that could be achieved with the application of artificial intelligence in dermatology [64,73].

3. TELEDERMATOLOGY

Tele dermatology is a fast developing subspecialty within the area of medicine that makes use of telecommunications technology to bring dermatological care to patients who are located in remote locations. It makes it possible for dermatologists to diagnose, treat, and manage skin disorders without the need for an in-person visit. This can be especially helpful for patients who live in distant places or who are unable to travel easily [65]. Patients are often required to send photographs or videos of their skin issue, along with pertinent medical background, to a protected platform in order to successfully complete the process. After that, dermatologists examine these materials, which are frequently complemented by the symptoms that the patient has mentioned, in order to provide an initial evaluation [74]. There are times when this preliminary examination is sufficient to construct a treatment plan, which may include the prescription of pharmaceuticals or the recommendation of modifications to one's In situations lifestyle [69]. where extra information is required or where there is question regarding the diagnosis, dermatologists may request additional photos, conduct a live video consultation, or propose an in-person visit. extra photographs may also be requested. Taking use of the ease and accessibility offered by telemedicine, this hybrid approach helps to ensure that patients receive care that is both comprehensive and correct. Tele dermatology provides a number of benefits in addition to those related to convenience [70]. These benefits include the potential for speedier access to care, reduced travel time and expenses for patients, and the capacity to reach populations that are not currently being serviced. In addition to this, it enables dermatologists to effectively manage follow-up care, assess the progression of treatment, and educate patients about their problems [71]. On the other hand, there are a number of obstacles that need to be addressed, including image quality, issues over patient privacy, and restrictions in terms of completing physical tests remotely [67]. Even though there are obstacles to overcome, the incorporation of telemedicine into dermatological practice is continuing to expand. This growth is being driven by technological advancements as well as the growing need for healthcare solutions that are easily available. There is a growing expectation that tele dermatology will play an increasingly significant role in the delivery of contemporary dermatological treatment as telemedicine frameworks continue to develop and regulatory frameworks continue to adapt [68].

4. AI IN PSYCHOLOGY

The subject of psychology is undergoing a change as a result of the introduction of new tools and methodologies for study, diagnosis, and treatment that are presented by artificial intelligence (AI) [75]. Al-driven technologies, like as machine learning algorithms and natural language processing, are making it possible for psychologists to analyze large volumes of data in a more efficient manner, thereby revealing patterns and insights that were previously unreachable. For example, artificial intelligence may analyze text from therapy sessions to identify minor changes in a patient's vocabulary that may suggest shifts in mental health [76]. This enables therapeutic interventions to be carried out earlier and with greater precision. In addition, chatbots and virtual therapists that are powered by artificial intelligence are becoming increasingly sophisticated. These technologies offer rapid and accessible help for mental health to persons who may not have access to traditional therapy. Through the use of these technologies, individualized coping tactics may be provided, progress can be monitored, and human therapists can even be notified with extreme distress [77]. The development of prediction models that can identify persons who are at risk of mental health difficulties based on their digital footprints is another application of artificial intelligence that is now being used to provide proactive and preventative therapy. The incorporation of artificial intelligence into the field of psychology offers a great deal of potential; nevertheless, it also poses a number of ethical considerations, including the protection of data elimination of bias privacy. the in AI algorithms, and the preservation of the human element in psychological care. The application of artificial intelligence has the potential to revolutionize the field of psychology by strengthening research capacities, improving and broadening diagnostic accuracy, access to mental health treatments generally [78].

4.1 Mental Health Diagnosis

Artificial Intelligence (AI) is transforming the discipline of psychology, namely in the domain of mental health diagnosis. Al systems can utilize learning algorithms machine and natural language processing to examine extensive data from diverse sources, including electronic health records, social media interactions, and selfreported questionnaires [79]. This analysis helps identify patterns and markers that indicate mental health conditions. These systems have the ability to analyze and understand intricate psychological information at a velocity and magnitude that human clinicians cannot achieve, resulting in diagnoses that are more prompt and precise. Artificial intelligence has the capability to identify minute alterations in language patterns, facial expressions, and vocal intonations that could indicate the beginning or advancement of mental health problems such as depression, anxiety, or bipolar disorder. In addition, systems driven by artificial intelligence can offer ongoing monitoring and assistance by detecting and alerting individuals to indicators of distress [80]. This is especially advantageous for those with long-term mental health conditions. This feature not only improves the capacity to diagnose and treat mental health disorders but also guarantees that patients receive individualized care customized to their specific requirements. Although the development of AI in mental health diagnosis is ongoing, it has significant potential for enhancing the accessibility, efficiency, and results of mental healthcare, as long as ethical concerns and data privacy are strictly upheld [81].

4.2 Al in Identifying Depression, Anxiety, and Other Mental Health Disorders

Artificial Intelligence (AI) is transforming the mental health domain by improving the detection and management of depression, anxiety, and other mental health conditions. Al systems can identify minor patterns and signs that human clinicians may miss by analyzing extensive data from sources like social media, electronic health records, and mobile apps [82]. For example, techniques in natural language processing (NLP) can be used to analyze text from social media posts or therapy session transcripts in order to detect linguistic indicators linked to depression and anxiety. Machine learning models can analyze voice and facial expression data to identify emotional states and forecast the emergence of mental health problems [83]. Alpowered technologies such as chatbots and

virtual therapists offer convenient and instant assistance, providing therapeutic interventions and coping methods based on real-time evaluations of a user's mental condition. These the technologies enhance both early identification and intervention processes, as well as customize treatment program, guaranteeing that patients receive the most efficient care that specifically matched their is to unique requirements [84]. AI can assist in continuous monitoring and assistance, enabling the tracking patients' advancements and of adjusting therapies as necessary. In summary, the incorporation of artificial intelligence (AI) into mental health care shows significant potential for improving the precision, effectiveness, and availability of mental health services, ultimately resulting in improved outcomes for those facing mental health illnesses [85].

4.3 Natural Language Processing in Therapy Sessions

The integration of natural language processing (NLP) into therapy sessions signifies a notable progress at the convergence of technology and mental healthcare. Natural Language Processing (NLP) allows computers to analyze and generate human language, enabling a range of applications that can improve therapeutic methods. An important use case involves the creation of conversational agents or chatbots that can offer assistance to those with mental health challenges. These agents are designed to identify and react to emotional signals, providing compassionate and helpful replies. They can aid in the surveillance of a patient's psychological condition outside of therapy sessions by examining written inputs for indications of distress, anxiety, or sadness, and offering immediate feedback to therapists [86].

NLP can be employed to transcribe and scrutinize therapy sessions, enabling therapists to acquire profound insights into their patients' speech patterns, emotional conditions, and fundamental problems. This can result in treatment regimens that are tailored to the individual's needs and are more likely to be successful [87]. For instance, sentiment analysis can assist in detecting changes in a patient's emotional state over a period of time, whereas topic modeling might reveal repeating patterns in discussions that may require additional investigation. Natural Language Processing (NLP) streamlines the transcription process, so alleviating the administrative workload on

therapists and allowing them to dedicate more time to providing direct patient treatment [88]. Another groundbreaking application of Natural Language Processing (NLP) in therapy involves the creation of predictive models capable of identifying individuals who are susceptible to mental health crises. Through the examination of extensive datasets of patient contacts, these models have the ability to identify nuanced linguistic patterns and alterations that occur before crisis, thus facilitating а timely intervention. Adopting this preventive strategy can play a vital role in averting severe mental health episodes and enhancing overall outcomes for individuals [89,90].

NLP has the potential to enhance remote treatment sessions, thereby increasing the accessibility of mental health care, particularly in that lack sufficient resources. locations Teletherapy platforms enable the use of NLP technologies to help therapists effectively engage and comprehend their patients, even while they are physically separated. These solutions have the capability to instantaneously convert spoken language into written text, guaranteeing that no vital information is overlooked throughout the session. The use of NLP in therapy sessions has the capacity to profoundly transform mental health care by augmenting therapists' abilities, enhancing patient results, and increasing the accessibility of treatment. With the ongoing advancement of technology, the use of Natural Language Processing (NLP) into therapeutic approaches is expected to grow more advanced, providing enhanced advantages to both patients and mental health practitioners [91-94].

5. COMBINED DERMATOLOGY AND PSYCHOLOGY AI APPLICATIONS

Artificial intelligence (AI) is transforming the domains of dermatology and psychology through the integration of diagnostic and treatment procedures, improving patient results, and expanding the availability of healthcare. Al algorithms in dermatology utilize medical imaging to accurately identify skin disorders such as outperforming melanoma, often human professionals diagnosis [95]. These in technologies have the ability to quickly analyze extensive datasets, detecting minor patterns that suggest different skin conditions. This capability helps in taking early action and enhances the chances of survival. In psychology, Al-driven svstems offer immediate mental health

assistance through chatbots. personalized therapy suggestions, and mood monitoring [96]. The integration applications of Al applications in dermatology and psychology can provide comprehensive patient care bv addressing both the physical and mental aspects of health. Individuals suffering from chronic skin disorders, such as psoriasis or eczema, may encounter substantial psychological distress. Artificial intelligence has the ability to observe the development of various skin problems while also evaluating mental well-being, offering customized interventions that take into account both aspects [97]. This comprehensive approach not only improves the well-being of patients but also optimizes the healthcare process, resulting in increased efficiency and a focus on the needs of the patient. In addition, telemedicine systems powered by artificial intelligence overcome geographical limitations, providing expert healthcare to impoverished areas. This promotes equal access to healthcare and encourages an inclusive approach to treatment and well-being [98].

6. AI ADVANCEMENTS IN DERMATOLOGY AND PSYCHOLOGY

The recent progress in artificial intelligence has had a substantial influence on the fields of dermatology and psychology, improving the precision of diagnoses and the effectiveness of In the field of dermatology, treatments. researchers have created artificial intelligence specifically convolutional neural (AI) tools. networks (CNNs), to examine skin photographs. These tools can accurately identify disorders such as melanoma at an early stage, with a level of accuracy similar to that of dermatologists. These instruments are capable of evaluating different skin abnormalities, monitoring their progression over time, and proposing potential diagnoses, so enabling faster and more effective treatment. In addition, artificial patient intelligence algorithms are being incorporated into telemedicine systems, enabling patients to obtain specialized dermatological guidance from a distance. This is especially advantageous for individuals residing in locations with limited access to healthcare services [99]. AI has significantly transformed mental health treatment in the field of psychology by creating advanced natural language processing (NLP) algorithms and machine learning models. Al-powered chatbots and virtual therapists provide prompt and easily accessible assistance to persons facing mental health challenges, offerina

treatments, cognitive behavioral therapy (CBT), and crisis management [100]. These tools have the capability to examine speech patterns and text inputs in order to identify indications of depression, anxiety, and other mental health disorders, frequently before they become clinically evident. In addition, AI systems are utilized in personalized treatment planning, where they analyze extensive datasets to determine the most efficacious therapy strategies for specific patients, taking into account their distinct psychological profiles. In general, AI is revolutionizing both sectors by expanding diagnostic capacities, improving access to care, and customizing therapy, thus greatly advancing patient outcomes and the quality of healthcare services [101-103].

7. CONCLUSIONS

The interdisciplinary applications of AI in dermatology and psychology are transforming both fields by leveraging advanced technologies to enhance diagnostic accuracy, treatment planning, and patient outcomes. In dermatology, Al algorithms, particularly deep learning and networks, neural have shown remarkable proficiency in analyzing medical images, enabling the early detection and classification of skin conditions such as melanoma and other skin cancers. These AI systems can process vast amounts of data with speed and precision, surpassing human capabilities and reducing the risk of misdiagnosis. Additionally, AI-powered tools facilitate personalized treatment plans by integrating patient data and predicting individual responses to therapies. In psychology, Al-driven applications are revolutionizing mental health care through the development of sophisticated therapists. chatbots. virtual and emotion recognition systems. These technologies provide accessible, round-the-clock support, and can monitor mental health symptoms, offer evidencebased interventions, and predict potential crises. By analyzing patterns in speech, behavior, and physiological data, AI can identify subtle signs of mental distress that might be overlooked in traditional settings. The integration of AI in both fields fosters a more holistic approach to healthcare, emphasizing preventive care and continuous monitoring. However. the implementation of AI also raises ethical considerations regarding data privacy, algorithmic bias, and the need for human oversight. As AI continues to evolve, it promises to enhance the synergy between dermatology and psychology, leading to more comprehensive and efficient healthcare solutions that address both physical and mental well-being.

DISCLAIMER (ARTIFICIAL INTELLIGENCE)

Author(s) hereby declare that NO generative Al technologies such as Large Language Models (ChatGPT, COPILOT, etc) and text-to-image generators have been used during writing or editing of manuscripts.

COMPETING INTERESTS

Authors have declared that no competing interests exist.

REFERENCES

- 1. Lim CP, et al. (eds.): Handbook of artificial intelligence in healthcare. Springer, Heidelberg. 2022;2.
- 2. Lim CP, et al. (eds.): Handbook of artificial intelligence in healthcare. Springer, Heidelberg. 2021;1.
- Brooks A, et al. (eds.): Recent advances in technologies for inclusive wellbeing: Virtual patients, gamification and simulation. Springer, Heidelberg; 2021.
- 4. Belciug S, Gorunescu F. Intelligent decision support system—a journey to smarter healthcare. Springer, Heidelberg; 2020.
- 5. Maglogiannis I, et al. (eds.): Advanced computational intelligence paradigms in healthcare 7: Biomedical informatics. Springer, Heidelberg; 2020.
- 6. Bichindaritz IS, et al. (eds.): Advanced computational intelligence paradigms in healthcare 4: Advanced methodologies. Springer, Heidelberg; 2010.
- Brahnam S, Jain LC. (eds.): Advanced computational intelligence paradigms in healthcare 5: Intelligent decision support systems. Springer, Heidelberg; 2010.
- 8. Vaidya S, et al. (eds.): Advanced computational intelligence paradigms in healthcare 2. Springer, Heidelberg; 2008.
- 9. Sardo M, et al. (eds.): Advanced computational intelligence paradigms in healthcare 3. Springer, Heidelberg; 2008.
- 10. Yoshida H, et al. (eds.): Advanced computational intelligence paradigms in healthcare 1. Springer, Heidelberg; 2007.

- 11. Ichalkaranje N, et al. (eds.): Intelligent paradigms for assistive and preventive healthcare. Springer, Heidelberg; 2006.
- 12. Silverman B, et al. (eds.): Intelligent paradigms in healthcare enterprises. Springer, Heidelberg; 2005.
- 13. Jain A, et al. (eds.): artificial intelligence techniques in breast cancer diagnosis and prognosis. World Scientific; 2000.
- 14. Chen Y, et al. (eds.): Innovation in medicine and healthcare 2021. In: Proceedings of the KES-InMed 2021 Conference. Springer, Germany; 2021.
- 15. Chen Y, et al. (eds.): Innovation in medicine and healthcare 2022. In: Proceedings of the KES-InMed 2022 Conference. Springer, Germany; 2022.
- Chen, et al. (eds.): Innovation in medicine and healthcare 2017. In: Proceedings of the KES-InMed 2017 Conference. Springer, Germany; 2017.
- Chen Y, et al. (eds.): Innovation in medicine and healthcare 2016. In: Proceedings of the KES-InMed 2016 Conference. Springer, Germany; 2016.
- Chen Y, et al. (eds.): Innovation in medicine and healthcare 2015. In Proceedings of the KES-InMed 2015 Conference. Springer, Germany; 2015.
- 19. Grana M, et al. (eds.): Innovation in medicine and healthcare. IOS Press; 2014.
- 20. Holsapple C, Whinston A, Whinston A. Bussiness expert systems. McGraw-Hill; 1987.
- 21. Leondes CT. Expert Systems: The Technology of Knowledge Management and Decision Making for the 21st Century. 2002;1–22.
- 22. Xu L, Jiang L, Qin C, Wang Z, Du D. How poems: images inspire Generating classical Chinese poetry from images with memory networks. In: Proceedings of the Thirty-Second AAAI Conference on Artificial Intelligence and Thirtieth Innovative Applications of Artificial Intelligence Conference and Eight AAAI Symposium on Educational Advances in Artificial Intelligence. 2018;689:5618-5625.
- 23. Shortliffe E. Computer-Based Medical Consultations: MYCIN. Elsevier; 1976.
- 24. Belciug S, Gorunescu F. Era of intelligent systems in healthcare. In: Belciug S, Gorunescu F. (eds.) Intelligent decision

support systems: A journey to smarter healthcare. Springer, Heidelberg; 2020.

- Sim I, Gorman P, Greenes RA, et al. Clinical decision support systems for the practice of evidence-based medicine. J. Am. Med. Inform, Assoc. 2001;8(6):527– 534.
- Shortliffe EH, Scott AC, Bischoff MB, Campbell AB, Van Melle W, Jacobs CD. ONCOCIN: An expert system for oncology protocol management. In: IJCAI'81: Proceedings of the 7th International Joint Conference on Artificial Intelligence. 1981;2:876–881.
- Townsedn A. Smart Cities: Big Data, Civic Hackers, and the Quest for a New Utopia. W.W. Norton and Company; 2013.
- 28. Haykin S. Neural Networks, A Comprehensive Foundation, 2nd edn. Prentice Hall; 1999.
- 29. Belciug S. Artificial intelligence in cancer: Diagnostic to tailored treatment. Elsevier; 2020.
- Belciug S. Logistic regression paradigm for training a single-hidden layer feedforward neural network. Application to gene expression datasets for cancer research. J. Biomed. Inf. 2020;102. Available:https://doi.org/10.1016/j.jbi.2019

Available:https://doi.org/10.1016/j.jbi.2019 103373

31. Belciug S, Gorunescu F. Learning a singlehidden layer feedforward neural network using rank correlation based strategy with application to high dimensional gene expression and proteomic spectra datasets in cancer detection. J. Biomed. Inf. 2018;83:159–166.

Available:https://doi.org/10.1016/j.jbi.2018. 06.003.

- Bayes T. An essay towards solving a problem in the doctrine of chance. Phil. Trans. 1763;53:370–418. Available:https://doi.org/10.1098/rrstl.1796 3.0053
- Jiang F, Jiang Y, Zhi H, Dong Y, Li H, Wang Y, Dong Q, Shen H, Wang Y. Artificial intelligence in healthcare: Past, present and future. BMJ Stroke Vasc. Neurol. 2017;1–14. Available:https://doi.org/10.1136/svn-2017-000101
- 34. Yang ZR. Machine learning approaches to bioinformatics. World Scientific; 2010.
- 35. Abhishek K, Kawahara J, Hamarneh G. Predicting the clinical management of skin

lesions using deep learning. Sci Rep. 2021;11.

- Adler NR, et al. Methods of melanoma detection and of skin monitoring for individuals at high risk of melanoma: New Australian clinical practice. Med J Aust. 2019;210.
- Agarwala S, Mata DA, Hafeez F. Accuracy of a convolutional neural network for dermatological diagnosis of tumours and skin lesions in a clinical setting. Clin Exp Dermatol. 2021;46.
- Aijaz SF, et al. Deep learning application for effective classification of different types of psoriasis. J Healthc Eng, 2022; 2022.
- Amor R, et al. An attention-based weakly supervised framework for spitzoid melanocytic lesion diagnosis in whole slide images. Artif Intell Med. 2021;121.
- 40. Ba W, et al. Diagnostic assessment of deep learning for melanocytic lesions using whole-slide pathological images. Transl Oncol. 2021;14.
- 41. Ba W, et al. Convolutional neural network assistance significantly improves dermatologists' diagnosis of cutaneous tumours using clinical images. Eur J Cancer. 2022;169.
- 42. Bakshi A, et al. Genomic risk score for melanoma in a prospective study of older individuals. J Natl Cancer Inst. 2021;113.
- 43. Barak-Levitt J, et al. Hidradenitis suppurativa international online community: Patient characteristics and a novel model of treatment effectiveness. Acta Derm Venereol. 2022;102.
- 44. Benjamens S, Dhunnoo P, Mesko B. The state of artificial intelligence-based FDAapproved medical devices and algorithms: An online database. NPJ Digit Med. 2020;3.
- Bernardis E, Castelo-Soccio L. Quantifying alopecia areata via texture analysis to automate the SALT score computation. J Investig Dermatol Symp Proc. 2018; 19.
- 46. Betz-Stablein B, et al. Reproducible naevus counts using 3D Total body photography and convolutional neural networks. Dermatology. 2022;238.
- 47. Brinker TJ, et al. A convolutional neural network trained with dermoscopic images performed on par with 145 dermatologists in a clinical melanoma image classification task. Eur J Cancer. 2019;111.

- 48. Burlina PM, et al. Al-based detection of erythema migrans and disambiguation against other skin lesions. Comput Biol Med. 2020;125.
- 49. Chin YPH, et al. A patient-oriented, general-practitioner-level, deep-learningbased cutaneous pigmented lesion risk classifier on a smartphone. Br J Dermatol. 2020;182.
- 50. Daneshjou R, et al. Disparities in dermatology AI performance on a diverse, curated clinical image set. Sci Adv. 2022;8.
- Dick V, et al. Accuracy of computer-aided diagnosis of melanoma: A meta-analysis. JAMA Dermatol. 2019;155.
- 52. Emam S, et al. Predicting the long-term outcomes of biologics in patients with psoriasis using machine learning. Br J Dermatol. 2020;182.
- 53. Esteva A. et al. Dermatologist-level classification of skin cancer with deep neural networks. Nature. 2017; 542.
- 54. Health C for D and R Mobile Medical Applications. Available:https://www.fda.gov/medicaldevices/digital-health/mobile-medical-

applications

Accessed on : 25 Feb 2019.

- Rizzi M, D'Aloia M, Cice G. Computer aided evaluation (CAE) of morphologic changes in pigmented skin lesions. In: Murino V, Puppo E, Sona D, Cristani M, Sansone C (eds) New trends in image analysis and processing -- ICIAP 2015 workshops. Springer International Publishing. 2015;250–257.
- 56. Telehealth: Helping hospitals deliver costeffective care. Issue Brief. 2016;30.
- 57. Büchi M, Just N, Latzer M. Modeling the second-level digital divide: A five-country study of social differences in internet use. New Media Soc. 2015;18.
- 58. Done N, et al. VA Telederm study: Protocol for a stepped-wedge cluster randomised trial to compare access to care for a mobile app versus a workstation-based store-and-forward teledermatology process. BMJ Open. 2018;8.
- Finnane, A., et al. Teledermatology for the diagnosis and management of skin cancer: A systematic review. JAMA Dermatol. 2017;153.
- 60. Fogel AL, Sarin KY. A survey of direct-toconsumer teledermatology services

available to US patients: Explosive growth, opportunities and controversy. J Telemed Telecare. 2017;23.

- 61. Haenssle HA, et al., Man against machine: Diagnostic performance of a deep learning convolutional neural network for dermoscopic melanoma recognition in comparison to 58 dermatologists. Ann Oncol. 2018;29.
- 62. LeCun Y, Bengio Y, Hinton G. Deep learning. Nature. 2015;521.
- 63. Maier T, et al. Accuracy of a smartphone application using fractal image analysis of pigmented moles compared to clinical diagnosis and histological result. J Eur Acad Dermatol Venereol. 2015;29.
- 64. Mirzaalian H, Lee TK, Hamarneh G. Skin lesion tracking using structured graphical models. Med Image Anal. 2016;27.
- 65. Mueller J, et al. Web use for symptom appraisal of physical health conditions: A systematic review. J Med Internet Res. 2017;19.
- Narla A, et al. Automated classification of skin lesions: from pixels to practice. J Investig Dermatol. 2018;138.
- Pereira S, et al. Brain tumor segmentation using convolutional neural networks in MRI images. IEEE Trans Med Imaging. 2016;35.
- 68. Ray KN, et al. Disparities in time spent seeking medical care in the United States. JAMA Intern Med. 2015;175.
- 69. Shah SJ, et al. Virtual visits partially replaced in-person visits in an ACO-based medical specialty practice. Health Aff. 2018;37.
- Snoswell C, et al. Cost-effectiveness of store-and-forward teledermatology: A systematic review. JAMA Dermatol. 2016;152.
- 71. Thissen M, et al. mHealth app for risk assessment of pigmented and nonpigmented skin lesions—a study on sensitivity and specificity in detecting malignancy. Telemed e-Health. 2017;23.
- 72. Yim KM, et al. Teledermatology in the United States: An update in a dynamic era. Telemed e-Health. 2018;24.
- 73. Han SS, et al. Classification of the clinical images for benign and malignant cutaneous tumors using a deep learning algorithm. J Investig Dermatol. 2018;138.
- 74. Ngoo A, et al. Fighting melanoma with smartphones: A snapshot of where we are

a decade after app stores opened their doors. Int J Med Inform. 2018;118.

- 75. Becker-Asano C. WASABI: Affect simulation for agents with believable interactivity. Amsterdam: IOS Press; 2008.
- 76. Castro-González A, et al. Learning behaviors by an autonomous social robot with motivations. Cybern Syst. 2014;45.
- 77. Ebbinghaus H. Memory: A contribution to experimental psychology. Ann Neurosci. 2013;20.
- 78. Ekman P, Cordaro D. What is meant by calling emotions basic. Emot Rev. 2011;3.
- 79. El-Nasr MS, Yen J, loerger TR. Flamefuzzy logic adaptive model of emotions. Auton Agents Multi-agent Syst. 2000;3.
- Gallagher HL, Frith CD. Functional imaging of 'theory of mind'. Trends Cogn Sci. 2003;7.
- 81. Kowalczuk Z, Chudziak P. Identification of emotions based on human facial expressions using a color-space approach, in Advanced solutions in diagnostics and control. Advances fault tolerant in and intelligent systems computing, Kościelny JM, Syfert M, Sztyber A. Editors. Springer: Cham; 2018.
- Kowalczuk Z, Czubenko M. Intelligent decision-making system for autonomous robots. Int J Appl Math Comput Sci. 2011;21.
- Kowalczuk Z, Czubenko M. Xemotion—a computational model of emotions dedicated to intelligent decision-making systems. Pomiary Automatyka Robotyka. 2013;17.
- 84. Kowalczuk Z, Czubenko M. Computational approaches to modeling artificial emotion—an overview of the proposed solutions. Front Robot AI. 2016;3.
- 85. Kowalczuk Z, Czubenko M. Emotions embodied in the svc of an autonomous driver system. IFAC-PapersOnLine. 2017; 50.
- 86. Kowalczuk Z, Czubenko M, Jędruch W. Learning processes in autonomous agents using an intelligent system of decisionmaking, in Advanced and intelligent computations in diagnosis and control. Advances in intelligent systems and computing, Kowalczuk Z, Editor. Springer: Berlin; 2016.
- 87. Kowalczuk Z, Klimczak J. A system of intelligent navigation through the internet

service, controlled by voice. Pomiary Automatyka Kontrola. 2013;59.

- Kowalczuk Z, Czubenko M, Merta T. Interpretation and modeling of emotions in the management of autonomous robots using a control paradigm based on a scheduling variable. Eng Appl Artif Intell. 2020;91.
- 89. Krolikowski R, Kopys M, Jedruch W. Selforganization in multi-agent systems based on examples of modeling economic relationships between agents. Front Robot Al. 2016;3.
- 90. Laird JE, Lebiere C, Rosenbloom PS. A standard model of the mind: Toward a common computational framework across artificial intelligence, cognitive science, neuroscience, and robotics. AI Mag. 2017;38.
- 91. Li B, Shao Z. Simultaneous dynamic optimization: A trajectory planning method for nonholonomic car-like robots. Adv Eng Softw. 2015;87.
- 92. Lövheim H. A new three-dimensional model for emotions and monoamine neurotransmitters. Med Hypotheses. 2012;78.
- 93. Noltemeyer A, et al. The relationship among deficiency needs and growth needs: An empirical investigation of Maslow's theory. Child Youth Serv Rev. 2012;34.
- 94. Oberauer K, et al. Analogous mechanisms of selection and updating in declarative and procedural working memory: Experiments and a computational model. Cogn Psychol. 2013;66.
- 95. Han SS, Park I, Eun Chang S. Augmented intelligence dermatology: Deep neural networks empower medical professionals in diagnosing skin cancer and predicting treatment options for 134 skin disorders. J Investig Dermatol. 2020;140.
- 96. Hogarty DT, Su JC, Phan K. Artificial intelligence in dermatology—where we are and the way to the future: A review. Am J Clin Dermatol. 2020;21.
- 97. Jiang A, Jefferson IS, Robinson SK. Skin cancer discovery during total body skin examinations. Int J Womens Dermatol. 2021;7.
- 98. Kharazmi P, et al. A feature fusion system for basal cell carcinoma detection through data-driven feature learning and patient profile. Skin Res Technol. 2018;24.

- Koh U, Horsham C, Soyer HP. Consumer acceptance and expectations of a mobile health application to photograph skin lesions for early detection of melanoma. Dermatology. 2018;s235.
- 100. Navarrete-Dechent C, et al. Automated dermatological diagnosis: Hype or reality? J Investig Dermatol. 2018;138.
- 101. Navarrete-Dechent C, Liopyris K, Marchetti MA. Multiclass artificial intelligence in

dermatology: Progress but still room for improvement. J Investig Dermatol. 2021;141.

- Okur E, Turkan M. A survey on automated melanoma detection. Eng Appl Artif Intell. 2018;73.
- 103. Rajkomar A, Dean J, Kohane I. Machine learning in medicine. N Engl J Med. 2019;380.

Disclaimer/Publisher's Note: The statements, opinions and data contained in all publications are solely those of the individual author(s) and contributor(s) and not of the publisher and/or the editor(s). This publisher and/or the editor(s) disclaim responsibility for any injury to people or property resulting from any ideas, methods, instructions or products referred to in the content.

© Copyright (2024): Author(s). The licensee is the journal publisher. This is an Open Access article distributed under the terms of the Creative Commons Attribution License (http://creativecommons.org/licenses/by/4.0), which permits unrestricted use, distribution, and reproduction in any medium, provided the original work is properly cited.

Peer-review history: The peer review history for this paper can be accessed here: https://www.sdiarticle5.com/review-history/120464