#### Check for updates

#### **OPEN ACCESS**

EDITED BY Chenxi Li, Xi'an University of Architecture and Technology, China

REVIEWED BY Martí Rufi-Salís, 2.-0 LCA Consultants, Spain Alexander N. Ignatov, Peoples' Friendship University of Russia, Russia Joseph Onyango Gweyi, Kenyatta University, Kenya

\*CORRESPONDENCE Nadia Marchettini, ⊠ nadia.marchettini@unisi.it

RECEIVED 21 November 2023 ACCEPTED 15 April 2024 PUBLISHED 10 May 2024

#### CITATION

Meffo Kemda M, Marchi M, Neri E, Marchettini N and Niccolucci V (2024), Environmental impact assessment of hemp cultivation and its seedbased food products. *Front. Environ. Sci.* 12:1342330. doi: 10.3389/fenvs.2024.1342330

#### COPYRIGHT

© 2024 Meffo Kemda, Marchi, Neri, Marchettini and Niccolucci. This is an open-access article distributed under the terms of the Creative Commons Attribution License (CC BY). The use, distribution or reproduction in other forums is permitted, provided the original author(s) and the copyright owner(s) are credited and that the original publication in this journal is cited, in accordance with accepted academic practice. No use, distribution or reproduction is permitted which does not comply with these terms.

# Environmental impact assessment of hemp cultivation and its seed-based food products

Marlyse Meffo Kemda, Michela Marchi, Elena Neri, Nadia Marchettini\* and Valentina Niccolucci

Ecodynamics Group, Department of Physical, Earth and Environmental Sciences, University of Siena, Siena, Italy

**Introduction:** Hemp is a crop cultivated in Europe since ancient times, with a variety of purposes and products. Despite being known for its positive environmental effects on ecosystems, the impacts of hemp-based food products have not been sufficiently investigated yet. This paper contributed to deepen the knowledge of the hemp industry by focusing on the potential environmental impact of the cultivation phase (under three different agronomic practices in Italy: organic outdoor and conventional outdoor, and indoor) and the production of selected hemp-based goods (seed oil and flour for food purposes and flowers for therapeutic uses).

**Methods:** The impact was quantified utilizing the life cycle assessment within different impact categories, such as carbon footprint (CF), eutrophication (EP), acidification (AP), and water footprint (WF). For a carbon offset assessment, the carbon storage capability (i.e., the carbon fixed in crop residues left in the field) of hemp was also investigated through the guidelines provided by the Intergovernmental Panel on Climate Change (IPCC).

**Results and Discussion:** The cultivation phase contributed to a CF that ranged from 1.2 (organic outdoor) to 374 (indoor) kg per kg of grains (conventional outdoor). These results were in line with the literature. Sensitivity scenarios based on hotspot analysis were also presented for CF mitigation for each kind of cultivation. On the other hand, the ability of hemp to sequester carbon in the soil due to crop residues left in the field (i.e., carbon storage) was evaluated (-2.7 kg CO<sub>2</sub> (ha year)<sup>-1</sup>), showing that the CF was fully compensated (-0.27 kg CO<sub>2</sub> (ha year)<sup>-1</sup>) for conventional outdoor and -1.07 kg CO<sub>2</sub> (ha year)<sup>-1</sup> for organic outdoor). Regarding hemp-based products, only dried flowers showed a negative balance (-0.99 kg CO<sub>2</sub> per kg dry flower), while hemp oil and flour reported 31.79 kg CO<sub>2</sub> per kg flour) when carbon storage was accounted. The results support the idea that the production chain can be sustainable and carbon-neutral only when all the different parts of the plant (flowers, seeds, fibers, leaves, and all residues) were used to manufacture durable goods according to the framework of the circular economy.

#### KEYWORDS

life cycle assessment, agrifood, hemp (*Cannabis sativa* L), environmental impact, carbon footprint, carbon storage

# **1** Introduction

Hemp (Cannabis sativa L.) is an annual dicotyledonous angiosperm plant belonging to the order Rosales, suborder Rosidae, and family Cannabaceae (The Angiosperm Phylogeny Group, 1998; Adesina et al., 2020). Hemp is a versatile plant, and it easily adapts to different climatic conditions. It is used today in several agricultural and industrial sectors, such as textiles manufacturing, bio-composite materials, papermaking, construction field, biofuels, personal care, and cosmetics (Salentijn et al., 2015; Campiglia et al., 2017). Hemp is also grown for its therapeutic uses and for food production (i.e., seeds). The seeds are the edible parts of Cannabis sativa L. and contain a large amount of macro and micro nutrients, such as proteins, unsaturated fatty acids, dietary fibers, and minerals, making them a good fortifying component in food production (Teterycz et al., 2021). Furthermore, hemp oil shows a growing marketable potential, and hemp flour, a by-product of oil processing, is added in many protein-rich foods and animal feeds (Yano and Fu, 2023). Hemp is an excellent break crop that can improve the soil structure due to its extensive root system (Amaducci et al., 2008); moreover, it also reduces weed pressure and enhances the yield of the subsequent crop (Bocsa et al., 1998; Amaducci et al., 2015; Campiglia et al., 2020). Additionally, hemp shows the ability of absorbing and accumulating heavy metals, such as cadmium, nickel, chromium, lead, mercury, cobalt, and arsenic in contaminated soils (Citterio et al., 2005; Gryndler et al., 2008; Ćaćić et al., 2019). Industrial hemp can be utilized for phytoremediation of heavy metal-polluted soil, while the resulting contaminated biomass can be used as an energy source (Todde et al., 2022). Finally, hemp contributes to the provision of the ecosystem's services by supporting pollination. Late-season crop flowering provides bee communities with supplementary nutritional resources during the months of floral scarcity (i.e., late summer and the beginning of autumn in Italy) (Dowling et al., 2021), thus sustaining pollination and biodiversity richness, with benefits for the other crops in the agroecosystems and the surrounding natural systems (Journals and Dalio, 2014; Flicker et al., 2020).

Hemp has been cultivated since ancient times in many parts of Europe, and among all the possible applications, its use in the production of textile was prevalent for many centuries (Mercuri et al., 2002; Allegret et al., 2013; Skoglund et al., 2013). However, during the 20th century, the increasing use of cotton and synthetic fibers (Allegret et al., 2013) and the rising cost of labor (Campiglia et al., 2020) led to a decline in hemp cultivation. Moreover, the cultivation of hemp was forbidden in many countries due to the delta-9-tetrahydrocannabinol ( $\Delta$ 9-THC) content, i.e., the main psychoactive constituent of Cannabis and one of at least 113 total cannabinoids identified in the plant. Nowadays, in several EU countries, hemp with less than 0.3% or 0.2% A9-THC does not fall within the drug regulation laws, thus increasing the interest in this crop (Faux et al., 2013; Farinon et al., 2022). Finally, when considering the low content of total  $\Delta$ 9-THC, hemp-based food products do not represent any risk to human and animal health (Kladar et al., 2021).

Since 2017, the demand for hemp-based food has grown by 500% (Sorrentino, 2021), causing the intensification of agricultural practices and a substantial increase in the consumption of resources

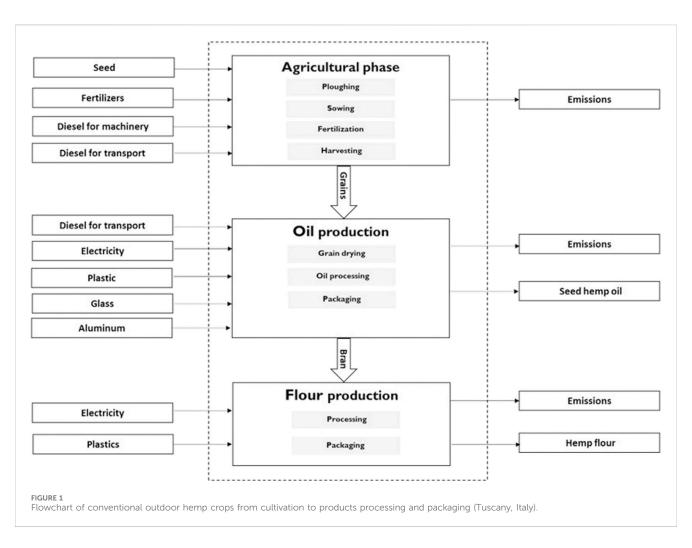
along the supply chain (Amaducci et al., 2015; Sawler et al., 2015; Petit et al., 2020). In the European community, hemp cultivation is included in the European Green Deal objectives because of its contribution to increasing the carbon storage capacity of the agricultural system, breaking of the diseases cycle, preventing soil erosion, and enhancing biodiversity by reducing the use of pesticides (European Commission, 2023).

Although some information regarding the evaluation of the environmental impact of hemp fiber production can be found in the literature, the environmental assessment under different agronomic conditions and for hemp-derived food products (e.g., seeds, oil, and flour) are not sufficiently investigated. Zampori et al. (2013) provided a "from cradle to gate" life cycle assessment (LCA) of thermal insulators from hemp material, emphasizing the greenhouse gas (GHG) emissions along the overall supply chain and the carbon dioxide (CO<sub>2</sub>) uptake by the plant biomass. Heidari et al. (2019) assessed the environmental impact of innovative biobased materials (such as hemp shiv) for construction, while Andrianandraina et al. (2015) developed a methodological approach to assess the influence of the parameters of elementary processes in the foreground system of an LCA study and utilized hemp-based insulation materials as a case study. Concerning hemp fiber, Patyk and Reinhardt (1998) conducted a preliminary life cycle analysis of hemp products, including the cultivation, harvest, and pressing of oil for biofuel production, decorticating, steam pressure digestion of fiber, and textile production. Van Der Werf (2004) compared the environmental impact of agricultural practices for different crops including hemp in France. González-García et al. (2010) analyzed the impact associated with the production of hemp and flax fibers for paper pulp. Campiglia et al. (2020) evaluated the environmental impacts of different agronomic practices for hemp seed, focusing on three agricultural variables: the genotypes, plant density, and nitrogen content in fertilizers.

The goal of this paper is to contribute to the ongoing research on the sustainability aspects of the hemp industry from the point of view of circular economy. This objective is achieved by carrying out an environmental impact assessment of the cultivation processes of hemp in Italy, according to a "from cradle to farm gate" life cycle approach. The quantified impact categories are carbon footprint (CF), eutrophication (EP), acidification (AP), and water footprint (WF). CF is selected as a reference indicator, focusing on the CF offset (i.e., the distance from the carbon neutral condition) due to the temporary carbon storage in crop residues left in the field to mineralize the soil.

Three different agronomic methods are examined. i.e., conventional (outdoor and indoor) and organic (outdoor). For each of these, primary data are collected, and all emissions, both direct and indirect, are evaluated. This contributes to the completeness and reliability of the results. Furthermore, the ability of hemp to sequester carbon in the soil (i.e., the contribution by crop residues left in the field) is also accounted for. The balance emission vs. storage reveals the position of hemp in the carbon neutrality scale. In addition, the environmental impacts of the manufacturing and packing processes for hemp-based products (seed oil, flour, and dried flowers) are assessed.

Finally, after hotspot identification, some management practices are proposed and analyzed in terms of impact reduction. Such measures include the utilization and market of all parts of the



plant, thus reducing waste and promoting a circular and more sustainable production model (Scrucca et al., 2020; Kaur and Kander, 2023).

# 2 Materials and methods

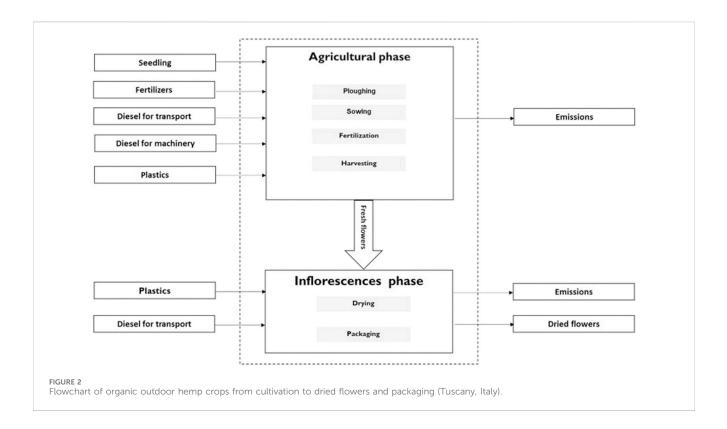
## 2.1 Case studies

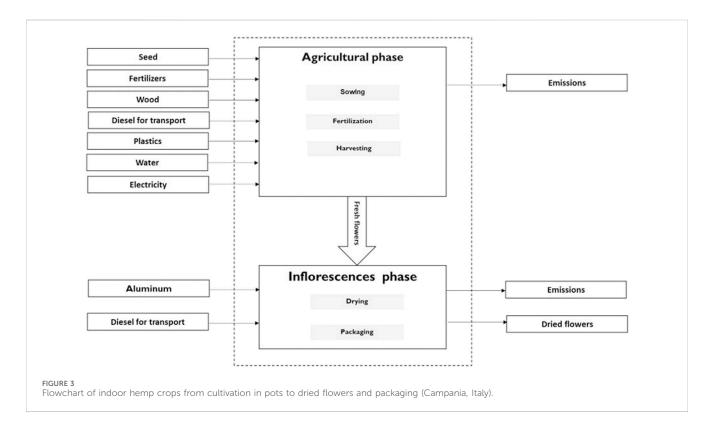
Three different case studies are used as proxies for the assessment of the environmental impact of the hemp industry. They differ for agronomic methods (i.e., both conventional outdoor and indoor and organic outdoor) and commercial purposes (i.e., flowers for therapeutics uses and grains for hempbased food products). All the case studies are located in Italy. A brief description of the hemp life cycles with their specific characteristics, management, operational phases, and outputs is provided below. All the system boundaries are "from cradle to farm gate" (i.e., from the resource's extraction to the packaged product leaving the farm), while the temporal boundaries are 1 year of agricultural activity.

Conventional outdoor (Figure 1): a medium-sized farm located in Siena  $(43^{\circ}18'13.3'' \text{ N} \text{ and } 11^{\circ}22'57.2'' \text{ E}$ , Tuscany, central Italy). The final marketable products are seed oil and flour. The cultivar is Finola, a variety that has been bred specifically to produce grains and sometimes fiber and oilseed for food items (Jasinskas et al., 2020). Cultivation takes place outdoor with conventional management, i.e., using fertilizers and without irrigation, due to the low water requirements of hemp. Sowing is carried out in May, and the biomass with ripe grains is harvested in September. Once collected, the biomass (also containing fibers) is deliberately left in the cropland, while the grains are dried and processed to obtain food products. Hempseed oil is obtained by cold pressing the grains, while hemp flour is obtained by grinding the leftovers of hemp oil production. Hempseed oil is packed in 250-mL glass bottles. A plastic film is used for the packing of 1 kg of flour.

Organic outdoor (Figure 2): a small farm located in Sovicille  $(43^{\circ}15'56.2'' \text{ N} \text{ and } 11^{\circ}14'15.7'' \text{ E}$ , Tuscany, central Italy) produces *C. sativa* for therapeutic uses. Hemp cultivation (cultivar Carmagnola) happens outdoor without irrigation and with extremely limited use of fertilizers. The sowing takes place in May, and the fresh flowers are harvested manually in September using specific scissors. The unused parts of the plant (i.e., biomass) are left in the fields. Fresh flowers are dehydrated naturally and packed in 1-kg plastic buckets.

Indoor (Figure 3): a farm in Eboli  $(40^{\circ}37'01'' \text{ N}, 15^{\circ}03'23'' \text{ E},$  Campania, Southern Italy) that produces *C. sativa* in greenhouses for therapeutic uses. Hemp production (cultivar Carmagnola) takes place indoor, quarterly of a year, and requires a lot of resources and energy to recreate the natural external microclimatic conditions.





Prolonged exposure to LED light (up to 18 h a day) increases the photosynthetic capacity and the possibility of achieving excellent vegetative development. At the end of the growing period, the light hours are reduced to 12 h to recreate the autumn conditions and

induce the flowering of the plant. Fresh flowers are harvested manually, and the residual biomass is placed in home composters outside the greenhouse. Once harvested, the fresh flowers are dried naturally and packaged in small aluminum boxes (5 g).

## 2.2 Data collection and processing

Most of the data about the hemp life cycle were primary, i.e., directly collected from farmers, with the best accuracy, with a bottom-up approach. Data collection referred to: 2018 (conventional outdoor), 2020 (organic outdoor), and 2019 (indoor). The LCA included both direct and indirect GHG emissions due to the upstream processes of obtaining materials, fuels, and all the products used by farmers during 1 year of production (Niccolucci et al., 2021). The calculation was carried out using SimaPro 9.0.49 software (Ecoinvent, 2020), Ecoinvent 3.6 database, and by selecting the CML-IA method. The identified impact categories were carbon footprint (CF), eutrophication (EP), acidification (AP), and water footprint (WF).

The following assumptions and approximations made were the following: 1) machinery, equipment, and infrastructures were included in the general cut-off, which ranged from 1% to 5% (Palacios-Munoz et al., 2019). 2) According to the information provided by the owner of the indoor cultivation, agricultural tools (irrigation pipes, wooden poles, and plastic pots) used in the greenhouse were replaced every 3 years (i.e., their lifetime). 3) Diesel consumption for transportation was estimated based on the weight of the carried materials and the traveled distance. 4) Direct emissions deriving from the use of fossil fuels for transport, agricultural machinery, and other devices, as well as due to the fertilizers use and the crop residues left on the field or composted, were included in the calculation by applying the equations framework and emissions factors proposed by the Intergovernmental Panel on Climate Change (IPCC) (IPCC, 2006; IPCC, 2019) and the European Environmental Agency (EMEP/EEA, 2019).

Finally, according to ISO 14044:2006/Amd 2:2020 (ISO, 2020), a mass allocation was adopted to take into account the transformation of hemp seeds into oil (20%) and flour (80%). The inventory was organized in three main phases: 1) agricultural, 2) crop transformation, and 3) product packaging. Two different functional units have been used depending upon the different research question: 1) 1 ha of cultivated land per year; 2) 1 kg of hemp products (i.e., fresh flowers or grains) and relative marketable products (i.e., dried flowers, seed oil, and flour).

The IPCC framework (IPCC, 2006; IPCC, 2019) was adopted as it is a standardized methodology that is valid and replicable at an international level. Carbon footprint offset ( $CF_{OFFSET}$ , i.e., the net annual carbon balance) is quantified by subtracting the annual storage (quantified as  $CO_{2 \text{ STORAGE}}$ , i.e., the annual  $CO_{2}$  stock in cropland soil, as in the case of conventional and organic outdoor) from the anthropogenic GHG emissions (quantified as  $CF_{TOT}$  and expressed in tons of equivalent carbon dioxide annually emitted,  $CO_{2}$ eq, due to the agronomic practices and product processing) (see Eqs 1–3).

$$C_{\text{STORAGE}} = \left[\frac{SOC_{REF} - (SOC_{REF} \cdot F_{LU} \cdot F_{MG} \cdot F_{1})}{20yr}\right]$$
(1)

$$CF_{TOT} = \sum_{\substack{i=1 \\ DIRECT EMISSIONS}}^{n} CF_{i} + \sum_{\substack{j=1 \\ INDIRECT EMISSIONS}}^{m} CF_{j} ()$$
(2)

$$CF_{OFFSET} = -CO_{2STORAGE} + CF_{TOT} = -\left(C_{STORAGE} \times \frac{44}{12}\right) + CF_{TOT}$$
(3)

The variation in carbon stock in soil was calculated with Equation 1 (IPCC, 2006), which considers the reference carbon storage in 0-30 cm of soil depth (SOC<sub>REF</sub>) and the stock change factors for the specific land use (F<sub>LU</sub>), the management regime  $(F_{MG})$ , and the input of organic matter  $(F_I)$ . The stock change factors represent the carbon fraction released into the atmosphere due to land use practices (e.g., cultivated or uncultivated land), management regimes (e.g., tillage or no-till), and organic matter input into the soil (e.g., low, medium, or high). This study used a reference of carbon storage in soils of 44.33 t C ha<sup>-1</sup>, which is obtained as an average value for sandy soils and other soils with high-activity clay and low-activity clay in temperate regions, as proposed by the IPCC Guidelines (IPCC, 2006). On the other hand, the stock change factor for land use (F<sub>LU</sub>, i.e., 0.75) represents the area that has been continuously cultivated for  $\geq 20$  years, predominantly for hemp production and other similar annual crops. The stock change factor for management regimes (F<sub>MG</sub>, i.e., 1) represents substantial soil disturbance with full inversions and/or frequent (within a year) tillage operations. The stock change factor for input of organic matter (F<sub>I</sub>, i.e., 1) is representative of annual cropping with cereals, where all crop residues are returned to the field. Biomass decomposition is considered under temperate climate and dry and moist regimes. The values of the available range are chosen, which are in line with the climatic zones and the different options proposed by the IPCC Guidelines (IPCC, 2006).

The carbon stock over time will occur primarily during the first 20 years, following the management field practices. After that, the rates will tend toward a new steady-state level, with little or no change occurring unless further changes in management conditions occur (IPCC, 2006).

## 3 Results and discussion

### 3.1 Hemp cultivation

The life cycle inventory (LCI) is elaborated as a quantification of all relevant flows coming from (i.e., energy and raw material) and directed to (i.e., direct emissions) the environment, which are needed to support the overall hemp life cycle. In Table 1 the LCI results are presented focusing on the respective agricultural phase. Although this phase is common for all kinds of hemp-based products (i.e., grains and flowers), the crop transformation and packaging phases depend on the type of the products. The inventory is organized in two different functional units, depending on the addressed research purpose. The first FU is 1 ha of cultivated field, and it provides a local perspective for discussing those impacts that produce emissions in the field. Furthermore, this FU is chosen to be used as a reference in comparison with other similar case studies found in the literature. The second FU is 1 kg of products (grains or flowers), and it has a regional and global relevance and is more convenient when comparing agronomic practices.

The most relevant LCA environmental impact results for the three case studies according to the two functional units are reported in Table 2.

Considering the mass unit as FU, the organic practice shows the lowest impact, while the indoor practice shows the highest, within all the

ltem	Unit per FU	Conventional outdoor	Organic outdoor	Indoor	Conventional outdoor	Organic outdoor	Indoor	Notes
		FU = 11	ha (cropland	(k	FU = 1 kg (g	grains or flo	wers)	
		Amount	Amount	Amount	Amount	Amount	Amount	
Yield	kg/ha	$1.0 \times 10^3$ (kg grains)	$8.3 \times 10^2$ (kg flowers)	1.7 × 10 <sup>3</sup> (kg flowers)				
Seed	kg	2.7 × 10 <sup>1</sup>	-	$7.2 \times 10^{-3}$	$2.8 \times 10^{-2}$	-	$4.2 \times 10^{-6}$	Certified seeds of varieties with a THC content <0.2%
Seedlings	n	-	$3.3 \times 10^{3}$	-	-	$4.0 \times 10^{0}$	-	Seedlings are grown in indoor systems and transported in plastic jars
Diesel for machinery								
Plowing	kg	$3.3 \times 10^{1}$	$3.7 \times 10^{1}$	-	$3.3 \times 10^{-2}$	$4.5 \times 10^{-2}$	-	
Sowing and harrowing	kg	$2.1 \times 10^{1}$	-	-	$2.1 \times 10^{-2}$	-	-	
Fertilization	kg	2.5	-	-	$2.5 \times 10^{-3}$	-	-	
Threshing	kg	$1.7 \times 10^{1}$	-	-	$1.7 \times 10^{-2}$	-	-	
Diesel for transport (light truck)								
Fertilizer	kg	$2.4 \times 10^{-2}$	-	-	$2.4 \times 10^{-5}$	-	-	The source is 10 km away from the field (for conventional outdoor), while it is not available for the other cultivation (i.e., organic outdoor and indoor)
Seedling	kg	-	$3.6 \times 10^{-2}$	-	-	$4.3 \times 10^{-5}$	-	Origin of seedlings is 62.4 km away from the site
Seed	kg	-	-	2.1 × 10 <sup>-5</sup>	-	-	$1.2 \times 10^{-8}$	Seeds derive from harvest (conventional outdoor) and purchased from a site 245 km away (Indoor)
Fertilizers								
Ammonium nitrate	kg	$4.8 \times 10^1$	$6.1 \times 10^{-1}$	6.6 × 10 <sup>2</sup>	$4.8 \times 10^{-2}$	$7.4 \times 10^{-4}$	$3.9 \times 10^{-1}$	
Triple superphosphate	kg	$6.3 \times 10^{1}$	$5.6 \times 10^{-1}$	1.0 × 10 <sup>3</sup>	6.3 × 10 <sup>-2</sup>	$6.8 \times 10^{-4}$	5.9 × 10 <sup>-1</sup>	
Potassium chloride	kg	-	$1.4 \times 10^{0}$	$2.5 \times 10^{3}$	-	$1.7 \times 10^{-3}$	$1.5 \times 10^{0}$	

TABLE 1 LCI of the hemp cultivation phase within the three agronomic practices (conventional outdoor, organic outdoor, and indoor) and two functional units (1 ha of cultivated field and 1 kg of grains for conventional outdoor or of flowers for organic outdoor and indoor).

(Continued on following page)

ltem	Unit per FU	Conventional outdoor	Organic outdoor	Indoor	Conventional outdoor	Organic outdoor	Indoor	Notes
		FU = 1	ha (cropland	4)	FU = 1 kg (g	grains or flo	wers)	
		Amount	Amount	Amount	Amount	Amount	Amount	
Plastics	kg	-	$4.0 \times 10^{2}$	5.7 × 10 <sup>4</sup>	-	$4.8 \times 10^{-1}$	8.6 × 10 <sup>0</sup>	Plastics type: high-density polyethylene. Plastic refers to that used for the transport of seedlings (organic outdoor) or to the materials used in the greenhouse (jars, irrigation pipes, and wires) (indoor.) For indoor, plastic jars were already present in the greenhouse at the time of the start of the cultivation activity
Wood	kg	-	-	$1.4 \times 10^{3}$	-	-	3.3 × 10 <sup>1</sup>	Wooden poles are used to support the plants and keep them able to support the load
Water for irrigation	kg	-	-	$2.3 \times 10^{4}$	-	-	$3.6 \times 10^{\circ}$	From the national water network
Electricity								
Electric lamps	kWh	-	-	$1.9 \times 10^{6}$	-	-	$1.3 \times 10^{1}$	Italian electricity mix
Fans	kWh	-	-	$5.7 \times 10^{5}$	-	-	$3.3 \times 10^{2}$	-
Air conditioner	kWh	-	-	6.6 × 10 <sup>5</sup>	-	-	$3.9 \times 10^{2}$	-
Dehumidifier	kWh	-	-	4.9 × 10 <sup>5</sup>	-	-	$2.9 \times 10^{2}$	-
Humidifier	kWh	-	-	$1.4 \times 10^{5}$	-	-	$8.2 \times 10^{1}$	
Direct emissions								
Carbon dioxide (CO <sub>2</sub> )	kg	$2.3 \times 10^{2}$	$1.2 \times 10^{2}$	$6.8 \times 10^{-5}$	$2.3 \times 10^{-1}$	$1.4 \times 10^{-1}$	$1.0 \times 10^{-8}$	Emission factors provided by IPCC (IPCC, 2006; IPCC, 2019)
Methane (CH <sub>4</sub> )	kg	$1.3 \times 10^{-2}$	$6.6 \times 10^{-3}$	6.5	$1.3 \times 10^{-5}$	$7.9 \times 10^{-6}$	$9.8 \times 10^{-4}$	Emission factors provided by EMEP/
Nitrous oxide (N <sub>2</sub> O)	kg	4.53	$4.3 \times 10^{-1}$	$7.8 \times 10^{1}$	$4.5 \times 10^{-3}$	$5.1 \times 10^{-4}$	$1.2 \times 10^{-2}$	EEA (EMEP/EEA, 2019)
Carbon oxide (CO)	kg	$8.4  imes 10^{-1}$	$5.4 \times 10^{-4}$	$1.6 \times 10^{-7}$	$8.4 \times 10^{-4}$	6.4 × 10 <sup>-7</sup>	$2.4 \times 10^{-11}$	-
Non-methane volatile organic compounds (NMVOCS)	kg	$2.6 \times 10^{-1}$	$1.3 \times 10^{-1}$	$3.3 \times 10^{-8}$	$2.6 \times 10^{-4}$	$1.6 \times 10^{-4}$	4.9 × 10 <sup>-12</sup>	
Ammonia (NH <sub>3</sub> )	kg	$6.2 \times 10^{-4}$	$3.5 \times 10^{-4}$	$3.3  imes 10^{-8}$	$6.2 \times 10^{-7}$	$4.2 \times 10^{-7}$	$4.9  imes 10^{-12}$	
Nitrogen oxides (NOX)	kg	2.53	1.28	$3.2 \times 10^{-7}$	$2.5 \times 10^{-3}$	$1.5 \times 10^{-3}$	$4.8 \times 10^{-11}$	
Sulfur dioxide (SO <sub>2</sub> )	kg	$4.4  imes 10^{-3}$	$2.2 \times 10^{-3}$	$6.4 \times 10^{-7}$	$4.4\times10^{-6}$	$2.7 \times 10^{-6}$	$9.7 \times 10^{-11}$	

TABLE 1 (Continued) LCI of the hemp cultivation phase within the three agronomic practices (conventional outdoor, organic outdoor, and indoor) and two functional units (1 ha of cultivated field and 1 kg of grains for conventional outdoor or of flowers for organic outdoor and indoor).

(Continued on following page)

ltem	Unit per FU	Conventional outdoor	Organic outdoor	Indoor	Conventional outdoor	Organic outdoor	Indoor	Notes
		FU = 1	ha (cropland	(k	FU = 1 kg (	grains or flo <sup>r</sup>	wers)	
		Amount	Amount	Amount	Amount	Amount	Amount	
Black carbon (BC)	kg	$3.7 \times 10^{-2}$	$4.1 \times 10^{-2}$	-	$3.7 \times 10^{-5}$	$4.9 \times 10^{-5}$		
Particulate matter 10 (PM10)a	kg	$1.4 \times 10^{-1}$	$7.1 \times 10^{-2}$	-	$1.4 \times 10^{-4}$	8.5 × 10 <sup>-5</sup>	-	
Particulate matter 2.5 (PM2.5)a	kg	$1.4 \times 10^{-1}$	$7.1 \times 10^{-2}$	-	$1.4 \times 10^{-4}$	$8.5 \times 10^{-5}$	-	
Total suspended particles (TSP)b	kg	$1.4 \times 10^{-1}$	$7.1 \times 10^{-2}$	-	$1.4 \times 10^{-4}$	$8.5 \times 10^{-5}$	-	
Particulate matter 0.1 (PM0.1)a	kg	3.6 × 10 <sup>-5</sup>	$5.5 \times 10^{-5}$	$3.3 \times 10^{-8}$	$3.6 \times 10^{-8}$	$6.6 \times 10^{-8}$	$4.9 \times 10^{-12}$	
Indeno [1,2,3-cd] pyrene (ID (1,2,3-cd)P)	kg	$3.8  imes 10^{-10}$	$5.7 \times 10^{-10}$	3.4 × 10 <sup>-13</sup>	$3.8 \times 10^{-13}$	$6.9 \times 10^{-13}$	5.1 × 10 <sup>-17</sup>	
Benzo(k) fluoranthene (B(k)F)	kg	$2.1 \times 10^{-10}$	$3.1 \times 10^{-10}$	1.9 × 10 <sup>-13</sup>	$2.1 \times 10^{-13}$	$3.8 \times 10^{-13}$	2.8 × 10 <sup>-17</sup>	
Benzo(b) fluoranthene (B(b)F)	kg	$4.0  imes 10^{-10}$	$6.0 \times 10^{-10}$	$3.5 \times 10^{-13}$	$4.0 \times 10^{-13}$	$7.2 \times 10^{-13}$	5.3 × 10 <sup>-17</sup>	
Benzo(a) fluoranthene (B(a)F)	kg	$3.8 \times 10^{-10}$	$5.7 \times 10^{-10}$	$3.4 \times 10^{-13}$	$3.8 \times 10^{-13}$	$6.9 \times 10^{-13}$	5.1 × 10 <sup>-17</sup>	
Lead (Pb)	kg	$1.2 \times 10^{-9}$	$1.2 \times 10^{-9}$	$1.1 \times 10^{-12}$	$1.3  imes 10^{-12}$	$2.3 \times 10^{-12}$	$1.7 \times 10^{-16}$	

TABLE 1 (*Continued*) LCI of the hemp cultivation phase within the three agronomic practices (conventional outdoor, organic outdoor, and indoor) and two functional units (1 ha of cultivated field and 1 kg of grains for conventional outdoor or of flowers for organic outdoor and indoor).

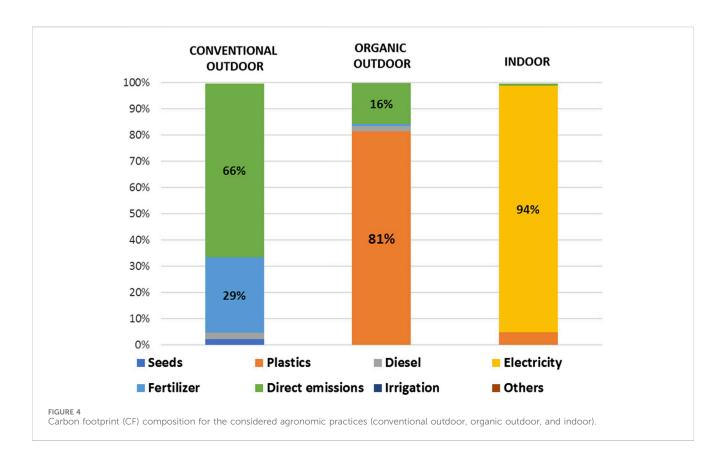
<sup>a</sup>PM<sub>10</sub> includes airborne particles between 2.5 and 10 µm in diameter, PM<sub>2.5</sub> includes particles between 0.1 and 2.5 µm in diameter, and PM<sub>0.1</sub> includes particles <0.1 µm in diameter.

TABLE 2 Environmental impacts due to hemp production in the three agronomic practices. Results are reported for both the two functional units: 1 ha of cultivated field and 1 kg of grains (conventional outdoor) or flowers (organic outdoor and indoor).

Impact category	Conventional outdoor	Organic outdoor	Organic indoor	Conventional outdoor	Organic outdoor	Organic indoor	
	FU: 1	l ha (cropland)		FU: 1 kg (grains or flowers)			
Carbon footprint (CF)	$1.8 \times 10^{3}$	$1.0 \times 10^{3}$	$6.2 \times 10^{5}$	$1.9 \times 10^{\circ}$	$1.2 \times 10^{0}$	$3.7 \times 10^2$	
(kg CO <sub>2</sub> eq)							
Eutrophication (EP)	$2.5  imes 10^{\circ}$	$5.1 \times 10^{-1}$	$4.4 \times 10^{2}$	$2.6 \times 10^{-3}$	$6.2 \times 10^{-4}$	$2.7 \times 10^{-1}$	
$(\text{kg PO}_4^{3^-}\text{eq})$							
Acidification (AP)	$4.2  imes 10^{\circ}$	$3.7 \times 10^{0}$	$2.5 \times 10^{3}$	$4.3 \times 10^{-3}$	$4.5 \times 10^{-3}$	$1.53 \times 10^{-1}$	
(kg SO <sub>2</sub> eq)							
Water footprint (WF)	$3.2 \times 10^2$	$2.0 \times 10^{2}$	$4.2 \times 10^{5}$	$3.2 \times 10^{-1}$	$3.1 \times 10^{-1}$	$2.5 \times 10^2$	
(m <sup>3</sup> water eq)							

evaluated impact categories. In the case of outdoor practices, the CF is 1.2 kg  $CO_2eq$  for organic and 1.9 kg  $CO_2eq$  for conventional practices, with a variation of -37%. The indoor practice is two orders of magnitude

larger  $(3.7 \times 10^2 \text{ kg CO}_2\text{eq})$ , and this is essentially due to the intensive use of fertilizers and, above all, the large electricity requirements. Furthermore, indoor production occurs four times per year.



The CFs show the following different compositions (Figure 4):

- Conventional outdoor practice is dominated by direct emissions to air (66%) due to residual crops, with a moderate contribution from fertilizer production (29%).
- Organic outdoor practice is characterized by a substantial contribution from plastic jars for seedlings (81%), with a marginal contribution from residual crops as direct emissions (16%).
- Conventional indoor practice is predominantly caused by the energy requirements for the operational and maintenance activities of the greenhouses.

In this study, the emissions are accounted, and the contribution of direct emissions is included for those selected processes from database that do not include them. Direct emissions accounting represents an important added value for this kind of study. Direct contributions from crop residues left in the field or composted, fertilizers, and fossil fuel consumption are separately accounted according to the IPCC framework (IPCC, 2006; IPCC, 2019) and EMEP/EEA (EMEP/EEA, 2019) (see Table 1). This contribution is especially relevant for agricultural products with intensive management, as is also confirmed in this case.

The WF results, calculated as the water scarcity index, show that the water use intensity for indoor practice  $(250 \text{ m}^3 \text{ water eq})$  is around three orders of magnitude larger than that of outdoor cultivation  $(0.3 \text{ m}^3 \text{ water eq})$ . All the selected impact categories explored (EP, AP, and WF) show a similar percentage composition to those of CF.

The results from FU = 1ha are compared with the available recent literature (see Table 3). This was possible only for conventional outdoor practice. In this study, the CF is in line with those shown in the literature for different European countries. Data variability increases when only the outlier is included, but our value still scores among the lowest (Figure 5). The literature (Van Der Werf, 2004; González-García et al., 2010; Andrianandraina et al., 2015) confirms that the main contributors to CF are the production and use of diesel and fertilizers in addition to crop residues (generally neglected). The differences could be, for example, due to the country of origin, system boundaries, the (partial or total) inclusion of direct emissions, the evaluation methods (i.e., endpoint and middle point), weather conditions, and the prevalent management practices (i.e., the choice of cultivar variety, the rate of fertilization, plant density, and the type of production system). The EP and AP results confirm that conventional outdoor practice has the lowest impact like for CF, even if the variability is low (Figure 5).

For the three agronomic practices, various mitigation scenarios are proposed to promote a more efficient use of natural resources and are discussed in terms of CF management (Table 4).

In conventional outdoor practice, crop residues are a hotspot of the system, and as such, it is important to focus preliminarily on their role. Crop residues left in the field (approximately 15 t of dry biomass (ha year)<sup>-1</sup>) have a natural mulching function, protecting the soil from the disruptive effects of rain, wind, and sun. Their presence on the surface of hardened soils increases the soil fertility, reducing the susceptibility to surface compaction. Another important function of crop residues is the supply of organic matter, following their degradation, with the release of nutritive

Case study	Reference	Carbon footprint	Eutrophication	Acidification	Notes
		kg CO₂eq	kg PO <mark>3</mark> ⁻eq	kg SO <sub>2</sub> eq	
This study		$1.8 \times 10^3$	$2.5 \times 10^{\circ}$	$4.3 \times 10^{0}$	Country: Italy
					System boundaries: from cradle to gate
					Data: primary
					Direct emissions: from fertilizer, transport, and crop residues
					Method: CML, IA baseline
Heidari et al. (2018)	Heidari et al. (2019)	$5.1 \times 10^{3}$	-	-	Country: France
					System boundaries: from cradle to gate (include shiv storage)
					Data: primary
					Direct emissions: from the fertilization process
					Method: Re.Ci.Pe endpoint
Campiglia et al. (2020)	Campiglia et al. (2020)	Range from $1.6 \times 10^2$ to $1.88 \times 10^4$	-	-	Country: France
		1.00 × 10			System boundaries: from cradle to gate
					Data: primary
					Direct emissions: not included
					Method: Re.Ci.Pe, 2016
Andrianandraina et al. (2015)	Andrianandraina et al. (2015)	$1.0 \times 10^{3}$	$1.3 \times 10^{1}$	$9.9 \times 10^{\circ}$	Country: France
(2013)	(2013)				System boundaries: not clearly defined
					Data: secondary
					Direct emissions: from the fertilization process
					Method: CML 2021 e CED
Zampori et al. (2013)	Zampori et al. (2013)	$6.7 \times 10^{2}$	-	-	Country: France
					System boundaries: from cradle to gate
					Data: primary
					Direct emissions: from the fertilization process
					Methods: GGP, CED, and EcoIndicator H
González-García et al.	González-García et al.	$2.9 \times 10^{3}$	$1.7 \times 10^1$	$2.7 \times 10^{1}$	Country: Spain
(2010)	(2010)				System boundaries: from cradle to gate
					Data: primary and secondary
					Direct emissions: from the fertilization process
					Method: CML baseline 200

TABLE 3 Comparison of environmental impacts of the hemp cultivation phase according to conventional outdoor practice (FU 1 ha of cropland) with the existing literature.

(Continued on following page)

TABLE 3 (Continued) Comparison of environmental impacts of the hemp cultivation phase according to conventional outdoor practice (FU 1 ha of cropland) with the existing literature.

Case study	Reference	Carbon footprint	Eutrophication	Acidification	Notes
		kg CO₂eq	kg PO <b>3</b> ⁻eq	kg SO <sub>2</sub> eq	
Van der Werf (2004)	Van Der Werf (2004)	$2.3 \times 10^{3}$	$2.1 \times 10^1$	$9.8 \times 10^{\circ}$	Country: France
					System boundaries: from cradle to gate
					Data: secondary
					Direct emissions: from the fertilization process
					Method: personal evaluation from the literature
Patyk and Reinhard	Patyk and Reinhardt	$1.4 \times 10^{3}$	-	$6.6 \times 10^{0}$	Country: Germany
(1998)	(1998)				System boundaries: from cradle to gate
					Data: secondary
					Direct emissions: not specified
					Method: not specified

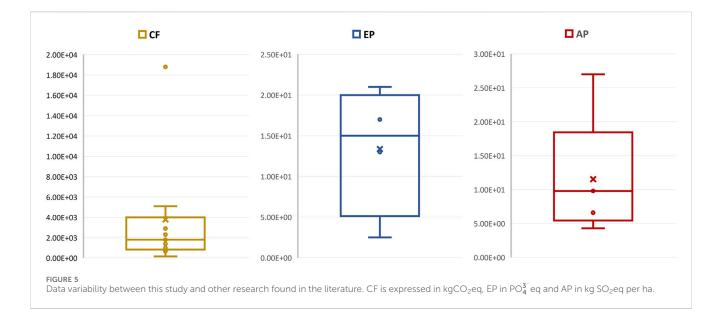


TABLE 4 Mitigation scenarios for carbon footprint management for each agronomic practice. Results are expressed per kg CO2eq/ha of cropland.

Agronomic practice	CF kg CO2eq/ha (this study)	Mitigation scenario	#	CF <b>kg</b> CO₂eq/ha	Impact reduction (%)
Conventional outdoor	$1.8 \times 10^3$	Removal of crop residues (75%) from the field	Ι	$1.3 \times 10^{3}$	-30
Organic Outdoor	$1.0 \times 10^{3}$	Use bioplastic jars instead of plastic	IIa	$9.4 \times 10^{2}$	-8
		Use of seeds instead of seedlings in plastic jars	IIb	$1.9 \times 10^{2}$	-81
Indoor	$6.2 \times 10^{5}$	Electricity from photovoltaic panels instead of national mix	III	$9.9 \times 10^{4}$	-84

elements, and the stimulation of biological processes by microorganisms. In this regard, it would be interesting to understand and quantify the ability of residual hemp biomass in reducing the use of fertilizer resulting from this practice. The  $\rm CO_2$  stored annually in the soil due to the crop residues left in the field and the  $\rm CO_2eq$  net emissions due to agronomic practices are

evaluated. The yearly carbon stock in soil (with more than 30% of hemp residues) is estimated in -2.07 t CO<sub>2</sub> ha<sup>-1</sup> because tillage practices are carried out for both conventional outdoor practice, in which hemp seeds are strewn in the field, and organic outdoor practice, in which the installation of seedlings is planned. The carbon stored over a period of 20 years of cultivation is -121 t  $CO_2$  ha<sup>-1</sup>. When considering the conventional and organic outdoor practices, the total CFs of the agricultural phase (1.8 and 1.0 t CO2eq ha<sup>-1</sup>, respectively) are fully compensated by the biomass fraction stored annually in the ground (-0.27 and -1.07 t CO<sub>2</sub>eq ha<sup>-1</sup>, respectively). The largest energy and environmental impacts of hemp cultivation are due to the production and use of the fertilizers and pesticides, contributing to most of the CFs, and are consistent with other studies (Pervaiz and Sain, 2003; Scrucca et al., 2020). Therefore, the practice of leaving crop residues in the field could lead to impact mitigation.

Since hemp is a fibrous plant, crop residues can also be harvested and transformed into consumer products such as textiles and building materials. In this sense, the removal of residual biomass from the field, for example, 75% (scenario I in Table 4), produces a significant reduction in gross carbon emissions (-30%) due to the cultivation phase. Furthermore, according to Zampori et al. (2013), the fraction of crop residues collected in the field would lead to the manufacture of  $4.4 \times 10^2$  insulation panels composed by hemp (85%) and polyester (15%) fibers. The manufacture of all these panels emits  $2.0 \times 10^3$  kg  $CO_2$ eq, accounting for 4.4 kg  $CO_2$ eq (panel)<sup>-1</sup>. However, a hempbased insulating panel impacts 5 times less in terms of CF when compared with a traditional cork one and 10 times less with respect to an expanded clay one (Asdrubali et al., 2015; Essaghouri et al., 2023). The carbon stocked in each hemp-based insulating panel is -8.7 t CO<sub>2</sub>, representing a semi-permanent storage throughout their life ( $\geq$ 50 years). The CF offset shows a net negative value  $(-4.2 \text{ t CO}_2 \text{ per panels})$ , confirming the carbon neutral condition of this production chain, as claimed by other studies (Ingrao et al., 2015; Scrucca et al., 2020; Liu et al., 2023). Based on these estimations, 1 kg of dried hemp biomass contains 1.7 t CO2 (Struik et al., 2000), and each insulating panel is composed of 5.1 kg of fiber.

For organic outdoor practice, two scenarios are assumed: the use of starch-based bioplastic instead of plastic jars (scenario IIa) for seedlings or the use of seed instead of seedlings (scenario IIb). CF shows a moderate decrease (8%) for starch-based bioplastic and an important reduction (-81%) for seeds.

In the indoor agricultural practice, because of the large contribution of electricity on the overall impact, an agri-voltaic scenario is proposed, i.e., a 100% renewable source (i.e., photovoltaic panels) instead of the current Italian energy mix (almost 40% renewable) (scenario III). To cover the annual energy consumption  $(3.7 \times 10^6 \text{ kWh})$ , the greenhouse would use the electricity produced by  $1.1 \times 10^3$  photovoltaic panels of 3 kW (taking up approximately 2 ha under the hypothesis to develop a local energy community comprising all the farmers of the area).

## 3.2 Hemp-based products

A separate inventory for hemp-based products is elaborated, including the processing and packaging phases.

Regarding flour and oil processing (Table 5), two inputs are accounted: diesel (used during the transport of hemp seeds from the field to the processing plant) and electricity (used during the transformation processes). Regarding the packaging, only the raw materials are accounted, for while their transportation is not considered because they are purchased in the same place where the processing and bottling of the final oil product take place.

The dried flowers are packaged using different materials depending on the practice used (i.e., organic outdoor or indoor) (Table 6).

The environmental impacts of the production of 1 kg of hempseed oil and 1 kg of flour are shown in Table 7.

The CF is 26 kgCO<sub>2</sub>eq kg<sup>-1</sup> for oil, while it is 33 kgCO<sub>2</sub>eq kg<sup>-1</sup> for flour. Due to the lack of specific literature reports, other kinds of flour and oil are used for comparison (Table 8). The CF of hemp-based food products is one order of magnitude higher than the others. This could be due to a very low yield of hemp seed (1 t ha<sup>-1</sup>) with respect to winter wheat (yield 9.7 Mt ha<sup>-1</sup>) and winter rye (8.5 Mt ha<sup>-1</sup>) (Baldini et al., 2019; Riedesel et al., 2022). In addition, the transformation and processing of hemp oil has a low yield (1 L requires 5 kg of seeds) when compared with other kinds of oil (Rapa et al., 2019). The choice of the packaging format (250 mL bottles) is an important aspect, causing a relevant variation in the total impact. Hemp generally requires low inputs demand but also has a low oil yield (Bernas et al., 2021).

The CF composition of hemp-based food products is dominated by the agricultural phase (90%), with a lower contribution from packaging (10%).

The WF shows the highest value when compared to the literature due to the low yield for both hemp oil and flour.

Regarding flowers, the impacts of the indoor production are slightly larger than that of organic outdoor (Table 9), and our results are a thousand times smaller than the literature. Summers et al. (2021) analyzed the energy and materials required to grow hemp indoors and quantified the corresponding greenhouse gas (GHG) emissions using LCA for a cradle-to-gate system boundary. The analysis was performed across the United States, and the resulting life cycle GHG emissions range from  $2.2 \times 10^3$  to  $5.1 \times 10^3$  kg CO<sub>2</sub>eq per kg of dried flowers, depending on the location. Mills (2012) estimated that when performed indoor, the production of 1 kg of dried flowers is associated with  $4.6 \times 10^3$  kg of carbon dioxide emissions into the atmosphere.

The difference between the CF results in our study and in the literature can be justified by considering the following points:

- System boundary: the literature studies include the transport of workers and those of huge quantities of hemp flowers to the warehouses and the redistribution over long distances before the final sale.
- Data source: our study mainly used primary data, while the literature papers are based mostly on secondary (based on public-domain sources) data.
- Kind of indoor production: the case from the United States is much more energy intensive than those in Italy. Production takes place five times a year (four in our case) to obtain high yields (5,000 kg ha<sup>-1</sup> year<sup>-1</sup>). A larger amount of electricity is

#### TABLE 5 Data inventory associated with processing and packaging of oil and flour from conventional outdoor practice. Functional unit: 1 kg of oil and flour.

Item	Unit/ FU	Amount	Notes
HEMP-SEED OIL AND FLOUR PROCESSING			
Diesel for transport	kg	$1.2 \times 10^{-1}$	368 km from the field to the processing site by a light truck
Electricity			
For oil production	kWh	$3.2 \times 10^{-2}$	Italian energy mix
For flour processing	kWh	$6.7 \times 10^{-3}$	
HEMP-SEED OIL PACKAGING			
Glass production	kg	$7.2 \times 10^{-1}$	Transportation not included: bottles, aluminum corks, and plastic films are bought
Aluminum production	kg	$1.7 \times 10^{-1}$	locally
Plastic production	kg	$1.0 \times 10^{-1}$	
HEMP FLOUR PACKAGING			
Plastic film production	kg	$1.7 \times 10^{-3}$	Transportation not included: plastic films are bought locally
DIRECT EMISSIONS ASSOCIATED WITH OIL	PROCESSING*		
Carbon dioxide (CO <sub>2</sub> )	kg	$1.4 \times 10^{-1}$	Emission factors provided by IPCC (IPCC, 2006; IPCC, 2019)
Methane (CH <sub>4</sub> )	kg	$7.8 \times 10^{-3}$	
Nitrous oxide (N <sub>2</sub> O)	kg	$1.1 \times 10^{-3}$	
Carbon oxide CO	kg	$2.6 \times 10^{-2}$	Emission factor provided by EMEP/EEA (EMEP/EEA, 2019)
Non-methane volatile organic compounds $(NMVOC_S)$	kg	$5.5 \times 10^{-3}$	
Ammonia (NH <sub>3</sub> )	kg	$5.4 \times 10^{-3}$	
Nitrogen oxides (NO <sub>X</sub> )	kg	$5.3 \times 10^{-2}$	
Sulfur dioxide (SO <sub>2</sub> )	kg	$1.1 \times 10^{-3}$	
Black carbon (BC)	kg	$6.8 \times 10^{-25}$	
Particulate matter 10 (PM10)	kg	$4.0 \times 10^{-5}$	
Particulate matter <sub>2.5</sub> (PM <sub>2.5</sub> )	kg	$4.0 \times 10^{-5}$	
Particulate matter <sub>0.1</sub> (PM <sub>0.1</sub> )	kg	$5.4 \times 10^{-3}$	
Total suspended particles (TSP)	kg	$4.0 \times 10^{-5}$	
Indeno[1,2,3-cd]pyrene (ID(1,2,3-cd)P)	kg	$5.6 \times 10^{-8}$	
Benzo(k)fluoranthene (B(k)F)	kg	$3.1 \times 10^{-8}$	
Benzo(b)fluoranthene (B(b)F)	kg	$5.9 \times 10^{-8}$	
Benzo(a)fluoranthene (B(a)F)	kg	$5.6 \times 10^{-8}$	

Direct emissions of the flour processing are not calculated because the only input is the electricity from the national grid.

used and is combined with natural gas to ensure suitable conditions in greenhouses.  $CO_2$  is injected to increase foliage growth, and due to the large scale of production, electricity is also used during the drying process (in our case, drying occurs under natural conditions).

Regarding the packaging of the flowers, the impact categories comparison shows that for the packaging of 1 kg of dried flowers, the use of plastic boxes has a slightly higher impact than the use of recycled aluminum boxes.

Moreover, in the case of dried flowers, as for hemp oil and flour, the CF composition is mainly due to the hemp cultivation (about 90%), with a lower contribution of the packaging (10%).

Table 10 shows the CF offset of dried flowers from organic outdoor practice and hemp-based food products from conventional outdoor practice because in these cases, the crop residues are left in the soil, creating a temporary carbon storage. In the indoor condition, on the other hand, biomass residues are composted and then exit the system boundary. The temporary storage is represented by the annual rate of carbon contained in

#### TABLE 6 Data inventory associated with the processing and packaging of dried flowers. Functional unit: 1 kg of dried flowers.

Item	Unit/ FU	Amount	Amount	Notes
DRIED HEMP FLOWERS PACKAGING				
		Organic outdoor	Indoor	
Transport		1	1	
Plastic buckets	kg km	$4.0 \times 10^{-4}$	-	222 km by a diesel light truck
Aluminum boxes	kg km	-	$5.7 \times 10^{-4}$	Aluminum boxes arrive from China by kerosene jet-powered aircraft
Plastics production	kg	$1.5 \times 10^{-1}$	-	Plastic type: high-density polyethylene
Aluminum production	kg	-	$2.8 \times 10^{\circ}$	Aluminum from recycled material
DIRECT EMISSIONS				
Carbon dioxide (CO <sub>2</sub> )	kg	$1.3 \times 10^{-3}$	$9.7 \times 10^{-3}$	Emission factors provided by IPCC (IPCC, 2006; IPCC, 2019)
Methane (CH <sub>4</sub> )	kg	$6.8 \times 10^{-8}$	$6.8 \times 10^{-8}$	
Nitrous oxide (N <sub>2</sub> O)	kg	$6.8 \times 10^{-8}$	$2.7 \times 10^{-7}$	
Carbon oxide (CO)	kg	$3.0 \times 10^{-6}$	$3.7 \times 10^{-6}$	Emission factor provided by EMEP/EEA (EMEP/EEA, 2019)
Non-methane volatile organic compounds (NMVOC <sub>S</sub> )	kg	6.6 × 10 <sup>-8</sup>	$3.7 \times 10^{-6}$	
Particulate matter <sub>0.1</sub> (PM <sub>0.1</sub> )	kg	$6.2 \times 10^{-7}$	-	
Ammonia (NH <sub>3</sub> )	kg	$6.2 \times 10^{-7}$	-	
Indeno[1,2,3-cd]pyrene (ID(1,2,3-cd)P)	kg	$6.4 \times 10^{-12}$	-	
Benzo(k)fluoranthene (B(k)F)	kg	$3.5 \times 10^{-12}$	-	
Benzo(b)fluoranthene (B(b)F)	kg	$6.7 \times 10^{-12}$	-	
Nitrous oxide (NO <sub>X</sub> )	kg	$6.0 \times 10^{-6}$	$3.4 \times 10^{-5}$	
Benzo(a)fluoranthene (B(a)F)	kg	$6.4 \times 10^{-12}$	-	
Lead (Pb)	kg	$2.1 \times 10^{-11}$	-	
Sulfur dioxide (SO <sub>2</sub> )	kg	$1.2 \times 10^{-8}$	-	
Sulfur oxide (SO <sub>X</sub> )	kg	-	$3.1 \times 10^{-9}$	

TABLE 7 Environmental impacts of hemp-seed oil and flour. Functional unit: 1 kg of oil or flour.

Impact category	Seed hemp oil <b>(FU 1 kg)</b>	Hemp flour <b>(FU 1 kg)</b>
Carbon footprint (CF)	$2.6 \times 10^{1}$	$3.3 \times 10^1$
(kg CO <sub>2</sub> eq)		
Eutrophication (EP)	$3.5 \times 10^{-2}$	$4.4  imes 10^{-2}$
$(\text{kg PO}_4^{3^-}\text{eq})$		
Acidification (AP)	$7.1 \times 10^{-2}$	$7.5 \times 10^{-2}$
(kg SO <sub>2</sub> eq)		
Water footprint (WF)	$4.7 \times 10^{0}$	$5.6 \times 10^{0}$
(m <sup>3</sup> water eq)		

crop residues, which is stabilized in the soil during continuous cultivation cycles (20 years). This value is quantified considering the cropland surface needed to obtain 1 kg of product. The

production of 1 kg of dried flowers, cultivated organically outdoor, naturally processed, and packaged in plastic buckets, is carbon-neutral  $(-0.99 \text{ kg CO}_2)$  when the temporary carbon

	Carbon footprint <b>(kg CO<sub>2</sub>eq kg<sup>-1</sup>)</b>	Water footprint <b>(m³ water eq kg</b> -1)	Reference
OILS			
Hemp-seed oil	26.0	4.7	This study
Palm oil	2.0	0.01	(Schmidt, 2015)
Soybean oil	2.0	0.01	_
Rapeseed oil	0.3	-	
Sunflower oil	0.8	0.4	-
Peanut oil	4.7	2.5	-
Olive oil	From 1.6 to 3.2	-	(Fernández-Lobato et al., 2021)
Olive oil	-	0.04	(Borsato et al., 2019)
FLOURS			
Hemp flour	33.0	5.6	This study
Winter wheat flour	0.3	-	(Riedesel et al., 2022)
Winter rye flour	0.3	-	-

TABLE 8 Environmental impacts from hemp oil anf flour production, compared with the existing literature referring to other kinds of oils and flours.

TABLE 9 Environmental impacts due to the production of 1 kg of dried flowers.

Impact category	Organic outdoor (FU 1 kg)	Indoor (FU 1 kg)
Carbon footprint (CF)	$1.5  imes 10^{0}$	$2.1 \times 10^{0}$
(kg CO <sub>2</sub> eq)		
Eutrophication (EP)	$7.1 \times 10^{-4}$	$1.5 \times 10^{-3}$
(kg PO <sub>4</sub> <sup>3-</sup> eq)		
Acidification (AP)	$5.5 \times 10^{-3}$	$8.5 \times 10^{-3}$
(kg SO <sub>2</sub> eq)		
Water footprint (WF)	$3.2  imes 10^{-1}$	$1.3  imes 10^{\circ}$
(m <sup>3</sup> water eq)		

TABLE 10 Carbon footprint offset of hemp-seed oil, flour, and dried flowers.

Impact category	Conventional outdoor (FU: 1 kg seed oil)	Conventional outdoor <b>(FU: 1 kg flour)</b>	Organic outdoor (FU: 1 kg dried flowers)
Cropland surface needed to obtain 1 kg product (ha/FU)	$1.3 \times 10^{-3}$	$5.9 \times 10^{-4}$	$1.2  imes 10^{-3}$
Carbon storage in soil per FU of product cultivated, processed, and packaged (A)	$-2.6 \times 10^{0}$	$-1.2 \times 10^{0}$	$-2.5 \times 10^{\circ}$
(kg CO <sub>2</sub> stocked/FU)			
CF (B)	$2.6 \times 10^{1}$	$3.3 \times 10^1$	$1.5 \times 10^{0}$
(kg CO <sub>2</sub> eq/FU)			
CF offset per FU of product cultivated, processed, and packaged (A + B)	$2.3 \times 10^{1}$	$3.2 \times 10^{1}$	$-9.9 \times 10^{-1}$
(kg CO <sub>2</sub> /FU)			
Emissions reduction (%)	-10%	-4%	-166%

storage in soil is included. On the other hand, 1 kg of hemp-seed oil and flour have annual CFs higher than the rate of carbon storage in soil due to the more impactful processes to obtain hemp-based food products (23.41 kg  $CO_2$  and 31.79 kg  $CO_2$ , respectively).

When properly arranged, carbon storage represents a useful tool for developing mitigation strategies and guidelines for supporting the consumers' choice. It is opportune to keep in mind that sequestration should be guaranteed over a long period ( $\geq 100$  years) and not just for 1 year. In many cases, the soil carbon storage could be lost if changes in cropland management or climate effects lead to lower organic matter inputs or increased microbial activity (Paul et al., 2023).

# 4 Conclusion

The hemp life cycle is quite articulated and complex and provides a number of positive ecosystem services like, among others, carbon uptake and storage, pollination, fertility, heavymetal absorption, and biodiversity. Furthermore, virtually, every part of the hemp plant has a potential application and can be used to manufacture a variety of marketable products like food items, construction materials, pharmaceuticals, and textiles. Due to the growing importance of hemp in recent years, this paper assesses its environmental potential as a carbon storage plant and the relevance of its production chain.

Three different case studies, representing the Italian industry, are analyzed and compared. An environmental impact profile is then defined through life cycle assessment and a set of mainly primary data.

Considering the mass unit as FU, the organic cultivation practice registers the lowest impact, while the indoor practice shows the highest impact in all the evaluated impact categories (CF, AP, EP, and WF).

Furthermore, carbon footprint offset is evaluated by comparing the carbon footprint (i.e., the direct and indirect emissions in agricultural and transformation phases) with the temporary carbon storage in soil (i.e., the stock due to crop residues in the field when practiced). The cultivation phase provides a CF that ranks from 1.2 (organic outdoor) to 374 (indoor) kg CO<sub>2</sub>eq per kg of flowers or 1.9 kg CO<sub>2</sub>eq per kg of grains (conventional outdoor). The ability of hemp to sequester carbon in the soil due to crop residues left in the field is evaluated as -2.7 kg CO<sub>2</sub> (ha year)<sup>-1</sup>; this value effectively neutralizes the CF of the agricultural phase for both conventional and organic outdoor practices in the first year.

Dried flowers show a negative balance  $(-0.99 \text{ kg CO}_2 \text{ per kg dry})$  flower) only when carbon storage due to crop residues in soil is included. Emissions from hemp oil and flour are not compensated, reporting positive values (23.41 kg CO<sub>2</sub> per kg oil and 31.79 kg CO<sub>2</sub> per kg flour).

Under a perspective of circular economy, a scenario based on the use of hemp biomass for insulating panels allows the appreciation of the advantage of fixing carbon in durable goods. As such, the hemp industry can be considered a clear example of a fully circular and sustainable production chain.

# Data availability statement

The original contributions presented in the study are included in the article/Supplementary material; further inquiries can be directed to the corresponding author.

# Author contributions

MMK: data curation, formal analysis, investigation, methodology, software, visualization, and writing—original draft. MM: conceptualization, data curation, formal analysis, investigation, methodology, writing—original draft, and writing–review and editing. EN: data curation, software, and writing–original draft. NM: conceptualization, supervision, and writing–review and editing. VN: conceptualization, data curation, formal analysis, investigation, methodology, supervision, visualization, writing–original draft, and writing–review and editing.

# Funding

The author(s) declare that financial support was received for the research, authorship, and/or publication of this article. This study is carried out within the Agritech National Research Center and received funding from the European Union Next-Generation EU (PIANO NAZIONALE DI RIPRESA E RESILIENZA (PNRR)—MISSIONE 4 COMPONENTE 2, INVESTIMENTO 1.4—D.D. 1032 17/06/2022, CN00000022). This manuscript reflects only the authors' views and opinions, and neither the European Union nor the European Commission can be considered responsible for them. The publication was made possible thanks to the specific contribution of the University of Siena for the support of Open Access and funds from the Department of Physical Sciences, Earth and Environment.

# Acknowledgments

The authors thank Gaia Esposito and Cosimo Montefrancesco for their precious support and the three anonymous farmers for providing data and all the precious information.

# Conflict of interest

The authors declare that the research was conducted in the absence of any commercial or financial relationships that could be construed as a potential conflict of interest.

# Publisher's note

All claims expressed in this article are solely those of the authors and do not necessarily represent those of their affiliated organizations, or those of the publisher, the editors, and the reviewers. Any product that may be evaluated in this article, or claim that may be made by its manufacturer, is not guaranteed or endorsed by the publisher.

# References

Adesina, I., Bhowmik, A., Sharma, H., and Shahbazi, A. (2020). A review on the current state of knowledge of growing conditions, agronomic soil health practices and utilities of hemp in the United States. *Agriculture* 10 (4), 129. doi:10.3390/agriculture10040129

Allegret, S. (2013). "The history of hemp," in *Hemp: industrial production and uses*. Editors P. Bouloc, S. Allegret, and L. Arnaud (UK: CABI), 4–26. Available at: http://www.cabidigitallibrary.org/doi/10.1079/9781845937935.0004.

Amaducci, S., Colauzzi, M., Bellocchi, G., and Venturi, G. (2008). Modelling postemergent hemp phenology (Cannabis sativa L.): theory and evaluation. *Eur. J. Agron.* 28 (2), 90–102. doi:10.1016/j.eja.2007.05.006

Amaducci, S., Scordia, D., Liu, F. H., Zhang, Q., Guo, H., Testa, G., et al. (2015). Key cultivation techniques for hemp in Europe and China. *Industrial Crops Prod.* 68, 2–16. doi:10.1016/j.indcrop.2014.06.041

Andrianandraina, V. A., Senga Kiessé, T., Cazacliu, B., Idir, R., and Van Der Werf, H. M. G. (2015). Sensitivity analysis of environmental process modeling in a life cycle context: a case study of hemp crop production. *J Industrial Ecol.* 19 (6), 978–993. doi:10. 1111/jiec.12228

Asdrubali, F., D'Alessandro, F., and Schiavoni, S. (2015). A review of unconventional sustainable building insulation materials. *Sustain. Mater. Technol.* 4, 1–17. doi:10.1016/j.susmat.2015.05.002

Baldini, M., Zuliani, F., Cattivello, C., and Barbiani, G. (2019). Nuove indicazioni per la coltivazione della canapa in Friuli Venezia Giulia. Available at: https://www.ersa.fvg. it/export/sites/ersa/aziende/in-formazione/notiziario/allegati/2019/1/2\_Nuove-coltivazioni-della-canapa.pdf.

Bernas, J., Bernasová, T., Nedbal, V., and Neugschwandtner, R. W. (2021). Agricultural LCA for food oil of winter rapeseed, sunflower, and hemp, based on Czech standard cultivation practices. *Agronomy* 11 (11), 2301. doi:10.3390/agronomy11112301

Bocsa, I., Bosca, I., and Karus, M. (1998). The cultivation of hemp: botany, varieties, cultivation and harvesting. Available at: https://www.semanticscholar.org/paper/The-Cultivation-of-Hemp%3A-Botany%2C-Varieties%2C-and-Bocsa-Bosca/05d7ce569a509e6be4ac2c4b88d2d3e311f93486.

Borsato, E., Giubilato, E., Zabeo, A., Lamastra, L., Criscione, P., Tarolli, P., et al. (2019). Comparison of water-focused life cycle assessment and water footprint assessment: the case of an Italian wine. *Sci. Total Environ.* 666, 1220–1231. doi:10. 1016/j.scitotenv.2019.02.331

Ćaćić, M., Perčin, A., Zgorelec, Ž., and Kisić, I. (2019). Evaluation of heavy metals accumulation potential of hemp (Cannabis sativa L.). J. Cent. Eur. Agric. 20 (2), 700–711. doi:10.5513/jcea01/20.2.2201

Campiglia, E., Gobbi, L., Marucci, A., Rapa, M., Ruggieri, R., and Vinci, G. (2020). Hemp seed production: environmental impacts of cannabis sativa L. Agronomic practices by life cycle assessment (LCA) and carbon footprint methodologies. *Sustainability* 12 (16), 6570. doi:10.3390/su12166570

Campiglia, E., Radicetti, E., and Mancinelli, R. (2017). Plant density and nitrogen fertilization affect agronomic performance of industrial hemp (Cannabis sativa L.) in Mediterranean environment. *Industrial Crops Prod.* 100, 246–254. doi:10.1016/j. indcrop.2017.02.022

Citterio, S., Prato, N., Fumagalli, P., Aina, R., Massa, N., Santagostino, A., et al. (2005). The arbuscular mycorrhizal fungus Glomus mosseae induces growth and metal accumulation changes in Cannabis sativa L. *Chemosphere* 59 (1), 21–29. doi:10. 1016/j.chemosphere.2004.10.009

Dowling, C. A., Melzer, R., and Schilling, S. (2021). Timing is everything: the genetics of flowering time in *Cannabis sativa*. *Biochem.* 43 (3), 34–38. doi:10.1042/bio\_2021\_138

Ecoinvent (2020). Swiss centre for life-cycle inventories. Ecoinvent database - ecoinvent. Available at: https://ecoinvent.org/the-ecoinvent-database/.

EMEP/EEA (2019). EMEP/EEA air pollutant emission inventory guidebook 2019 — European Environment Agency. Available at: https://www.eea.europa.eu/publications/emep-eea-guidebook-2019.

Essaghouri, L., Mao, R., and Li, X. (2023). Environmental benefits of using hempcrete walls in residential construction: an LCA-based comparative case study in Morocco. *Environ. Impact Assess. Rev.* 100, 107085. doi:10.1016/j.eiar. 2023.107085

European Commission (2023). Hemp. Available at: https://agriculture.ec.europa.eu/ farming/crop-productions-and-plant-based-products/hemp\_en.

Farinon, B., Molinari, R., Costantini, L., and Merendino, N. (2022). "Biotechnological transformation of hempseed in the food industry," in *Cannabis/hemp for sustainable agriculture and materials*. Editors D. C. Agrawal, R. Kumar, and M. Dhanasekaran (Singapore: Springer), 163–202. Available at: https://link.springer.com/10.1007/978-981-16-8778-5\_7.

Faux, A. M., Draye, X., Lambert, R., d'Andrimont, R., Raulier, P., and Bertin, P. (2013). The relationship of stem and seed yields to flowering phenology and sex expression in monoecious hemp (Cannabis sativa L.). *Eur. J. Agron.* 47, 11–22. doi:10. 1016/j.eja.2013.01.006

Fernández-Lobato, L., García-Ruiz, R., Jurado, F., and Vera, D. (2021). Life cycle assessment, C footprint and carbon balance of virgin olive oils production from traditional and intensive olive groves in southern Spain. *J. Environ. Manag.* 293, 112951. doi:10.1016/j.jenvman.2021.112951

Flicker, N. R., Poveda, K., and Grab, H. (2020). The bee community of cannabis sativa and corresponding effects of landscape composition. *Environ. Entomol.* 49 (1), 197–202. doi:10.1093/ee/nvz141

González-García, S., Hospido, A., Feijoo, G., and Moreira, M. T. (2010). Life cycle assessment of raw materials for non-wood pulp mills: hemp and flax. *Resour. Conservation Recycl.* 54 (11), 923–930. doi:10.1016/j.resconrec.2010.01.011

Gryndler, M., Sudová, R., Püschel, D., Rydlová, J., Janoušková, M., and Vosátka, M. (2008). Cultivation of high-biomass crops on coal mine spoil banks: can microbial inoculation compensate for high doses of organic matter? *Bioresour. Technol.* 99 (14), 6391–6399. doi:10.1016/j.biortech.2007.11.059

Heidari, M. D., Lawrence, M., Blanchet, P., and Amor, B. (2019). Regionalised life cycle assessment of bio-based materials in construction; the case of hemp shiv treated with sol-gel coatings. *Materials* 12 (18), 2987. doi:10.3390/ma12182987

Ingrao, C., Lo Giudice, A., Bacenetti, J., Tricase, C., Dotelli, G., Fiala, M., et al. (2015). Energy and environmental assessment of industrial hemp for building applications: a review. *Renew. Sustain. Energy Rev.* 51, 29–42. doi:10.1016/j.rser.2015.06.002

IPCC (2006). 2006 IPCC guidelines for national greenhouse gas inventories — IPCC. Available at: https://www.ipcc.ch/report/2006-ipcc-guidelines-for-national-greenhouse-gas-inventories/.

IPCC (2019). 2019 refinement to the 2006 IPCC guidelines for national greenhouse gas inventories — IPCC. Available at: https://www.ipcc.ch/report/2019-refinement-to-the-2006-ipcc-guidelines-for-national-greenhouse-gas-inventories/.

ISO (2020). International Standard published. ISO 14044:2006/Amd 2: 2020 Environmental management Life cycle assessment Requirements and guidelines. Available at: https://www.iso.org/standard/76122.html.

Jasinskas, A., Streikus, D., and Vonžodas, T. (2020). Fibrous hemp (Felina 32, USO 31, Finola) and fibrous nettle processing and usage of pressed biofuel for energy purposes. *Renew. Energy* 149, 11–21. doi:10.1016/j.renene.2019.12.007

Journals, I., and Dalio, Dr. J. S. (2014). Cannabis sativa-an important subsistence pollen source for *Apis mellifera*. Available at: http://figshare.com/articles/Cannabis\_sativa\_An\_Important\_Subsistence\_Pollen\_Source\_for\_Apis\_mellifera\_/1134447.

Kaur, G., and Kander, R. (2023). The sustainability of industrial hemp: a literature review of its economic, environmental, and social sustainability. *Sustainability* 15 (8), 6457. doi:10.3390/su15086457

Kladar, N., Čonić, B. S., Božin, B., and Torović, L. (2021). European hemp-based food products – health concerning cannabinoids exposure assessment. *Food control.*, 129, 108233. doi:10.1016/j.foodcont.2021.108233

Liu, J., Liu, S., Zhu, L., Sun, L., Zhang, Y., Li, X., et al. (2023). Carbon neutrality potential of textile products made from plant-derived fibers. *Sustainability* 15 (9), 7070. doi:10.3390/su15097070

Mercuri, A. M., Accorsi, C. A., and Mazzanti, M. B. (2002). The long history of Cannabis and its cultivation by the Romans in central Italy, shown by pollen records from Lago Albano and Lago di Nemi. *Veg. Hist. Archaeobotany* 11 (4), 263–276. doi:10.1007/s003340200039

Mills, E. (2012). The carbon footprint of indoor Cannabis production. *Energy Policy* 46, 58–67. doi:10.1016/j.enpol.2012.03.023

Niccolucci, V., Marchi, M., Neri, E., Pulselli, R. M., Bastianoni, S., and Marchettini, N. (2021). Insights into nitrogen footprint accounting for products and application to an organic pig farm. *Ecol. Indic.* 133, 108411. doi:10.1016/j.ecolind.2021.108411

Palacios-Munoz, B., Peuportier, B., Gracia-Villa, L., and López-Mesa, B. (2019). Sustainability assessment of refurbishment vs. new constructions by means of LCA and durability-based estimations of buildings lifespans: a new approach. *Build. Environ.* 160, 106203. doi:10.1016/j.buildenv.2019.106203

Patyk, A., and Reinhardt, G. A. (1998). Life cycle assessment of hemp products. Life Cycle Assess. hemp Prod., 39-44.

Paul, C., Bartkowski, B., Dönmez, C., Don, A., Mayer, S., Steffens, M., et al. (2023). Carbon farming: are soil carbon certificates a suitable tool for climate change mitigation? *J. Environ. Manag.* 330, 117142. doi:10.1016/j.jenvman.2022.117142

Pervaiz, M., and Sain, M. M. (2003). Carbon storage potential in natural fiber composites. Resour. Conservation Recycl. 39 (4), 325–340. doi:10.1016/s0921-3449(02)00173-8

Petit, J., Salentijn, E. M. J., Paulo, M. J., Thouminot, C., Van Dinter, B. J., Magagnini, G., et al. (2020). Genetic variability of morphological, flowering, and biomass quality traits in hemp (cannabis sativa L.). *Front. Plant Sci.* 11, 102. doi:10.3389/fpls.2020.00102

Rapa, M., Ciano, S., Rocchi, A., D'Ascenzo, F., Ruggieri, R., and Vinci, G. (2019). Hempseed oil quality parameters: optimization of sustainable methods by miniaturization. *Sustainability* 11 (11), 3104. doi:10.3390/su11113104

Riedesel, L., Laidig, F., Hadasch, S., Rentel, D., Hackauf, B., Piepho, H. P., et al. (2022). Breeding progress reduces carbon footprints of wheat and rye. *J. Clean. Prod.* 377, 134326. doi:10.1016/j.jclepro.2022.134326 Salentijn, E. M. J., Zhang, Q., Amaducci, S., Yang, M., and Trindade, L. M. (2015). New developments in fiber hemp (Cannabis sativa L.) breeding. *Industrial Crops Prod.* 68, 32–41. doi:10.1016/j.indcrop.2014.08.011

Sawler, J., Stout, J. M., Gardner, K. M., Hudson, D., Vidmar, J., Butler, L., et al. (2015). The genetic structure of marijuana and hemp. *PLoS ONE* 10 (8), e0133292. doi:10.1371/ journal.pone.0133292

Schmidt, J. H. (2015). Life cycle assessment of five vegetable oils. J. Clean. Prod. 87, 130–138. doi:10.1016/j.jclepro.2014.10.011

Scrucca, F., Ingrao, C., Maalouf, C., Moussa, T., Polidori, G., Messineo, A., et al. (2020). Energy and carbon footprint assessment of production of hemp hurds for application in buildings. *Environ. Impact Assess. Rev.* 84, 106417. doi:10.1016/j.eiar. 2020.106417

Skoglund, G., Nockert, M., and Holst, B. (2013). Viking and early middle ages northern scandinavian textiles proven to be made with hemp. *Sci. Rep.* 3 (1), 2686. doi:10.1038/srep02686

Sorrentino, G. (2021). Introduction to emerging industrial applications of cannabis (Cannabis sativa L.). Rend. Fis. Acc. Lincei 32 (2), 233–243. doi:10.1007/s12210-021-00979-1

Struik, P. C., Amaducci, S., Bullard, M. J., Stutterheim, N. C., Venturi, G., and Cromack, H. T. H. (2000). Agronomy of fibre hemp (Cannabis sativa L.) in Europe. *Industrial Crops Prod.* 11 (2–3), 107–118. doi:10.1016/s0926-6690(99)00048-5

Summers, H. M., Sproul, E., and Quinn, J. C. (2021). The greenhouse gas emissions of indoor cannabis production in the United States. *Nat. Sustain* 4 (7), 644–650. doi:10. 1038/s41893-021-00691-w

Teterycz, D., Sobota, A., Przygodzka, D., and Łysakowska, P. (2021). Hemp seed (Cannabis sativa L.) enriched pasta: physicochemical properties and quality evaluation. *PLoS ONE* 16 (3), e0248790. doi:10.1371/journal.pone.0248790

The Angiosperm Phylogeny Group (1998). An ordinal classification for the families of flowering plants. *Ann. Mo. Botanical Gard.* 85 (4), 531–553.

Todde, G., Carboni, G., Marras, S., Caria, M., and Sirca, C. (2022). Industrial hemp (Cannabis sativa L.) for phytoremediation: energy and environmental life cycle assessment of using contaminated biomass as an energy resource. *Sustain. Energy Technol. Assessments* 52, 102081. doi:10.1016/j.seta.2022.102081

Van Der Werf, H. M. G. (2004). Life Cycle Analysis of field production of fibre hemp, the effect of production practices on environmental impacts. *Euphytica* 140 (1–2), 13–23. doi:10.1007/s10681-004-4750-2

Yano, H., and Fu, W. (2023). Hemp: a sustainable plant with high industrial value in food processing. *Foods* 12 (3), 651. doi:10.3390/foods12030651

Zampori, L., Dotelli, G., and Vernelli, V. (2013). Life cycle assessment of hemp cultivation and use of hemp-based thermal insulator materials in buildings. *Environ. Sci. Technol.* 47 (13), 7413–7420. doi:10.1021/es401326a