

Article



Fire-Retardant Flexible Foamed Polyurethane (PU)-Based Composites: Armed and Charmed Ground Tire Rubber (GTR) Particles

Paulina Kosmela ¹, Kamila Sałasińska ², Daria Kowalkowska-Zedler ³, Mateusz Barczewski ⁴, Adam Piasecki ⁵, Mohammad Reza Saeb ⁶ and Aleksander Hejna ^{1,4,*}

- ¹ Department of Polymer Technology, Gdańsk University of Technology, Narutowicza 11/12, 80-233 Gdańsk, Poland; paulina.kosmela@pg.edu.pl
- ² Faculty of Materials Science and Engineering, Warsaw University of Technology, Wołoska 141, 02-507 Warsaw, Poland; kamila.salasinska@pw.edu.pl
- ³ Department of Inorganic Chemistry, Gdańsk University of Technology, Narutowicza 11/12, 80-233 Gdańsk, Poland; daria.zedler@pg.edu.pl
- ⁴ Institute of Materials Technology, Poznan University of Technology, Piotrowo 3, 61-138 Poznań, Poland; mateusz.barczewski@put.poznan.pl
- ⁵ Institute of Materials Engineering, Poznan University of Technology, Jana Pawła II 24, 60-965 Poznan, Poland; adam.piasecki@put.poznan.pl
- Department of Pharmaceutical Chemistry, Medical University of Gdańsk, J. Hallera 107, 80-416 Gdańsk, Poland; mrsaeb2008@gmail.com
- Correspondence: aleksander.hejna@put.poznan.pl

Abstract: Inadequate fire resistance of polymers raises questions about their advanced applications. Flexible polyurethane (PU) foams have myriad applications but inherently suffer from very high flammability. Because of the dependency of the ultimate properties (mechanical and damping performance) of PU foams on their cellular structure, reinforcement of PU with additives brings about further concerns. Though they are highly flammable and known for their environmental consequences, rubber wastes are desired from a circularity standpoint, which can also improve the mechanical properties of PU foams. In this work, melamine cyanurate (MC), melamine polyphosphate (MPP), and ammonium polyphosphate (APP) are used as well-known flame retardants (FRs) to develop highly fire-retardant ground tire rubber (GTR) particles for flexible PU foams. Analysis of the burning behavior of the resulting PU/GTR composites revealed that the armed GTR particles endowed PU with reduced flammability expressed by over 30% increase in limiting oxygen index, 50% drop in peak heat release rate, as well as reduced smoke generation. The Flame Retardancy Index (FRI) was used to classify and label PU/GTR composites such that the amount of GTR was found to be more important than that of FR type. The wide range of FRI (0.94–7.56), taking Poor to Good performance labels, was indicative of the sensitivity of flame retardancy to the hybridization of FR with GTR components, a feature of practicality. The results are promising for fire protection requirements in buildings; however, the flammability reduction was achieved at the expense of mechanical and thermal insulation performance.

Keywords: polyurethane foam; composites; ground tire rubber; filler modification; flame retardancy; flammability

1. Introduction

Both market reports [1,2] and scientific publications [3–5] point to the rapid development of the construction and building sector in the following years, which can be attributed to the economic growth of the society and stronger-than-ever economic migration. Simultaneously, law regulations and environmental awareness are pushing all of the

Citation: Kosmela, P.; Sałasińska, K.; Kowalkowska-Zedler, D.; Barczewski, M.; Piasecki, A.; Saeb, M.R.; Hejna, A. Fire-Retardant Flexible Foamed Polyurethane (PU)-Based Composites: Armed and Charmed Ground Tire Rubber (GTR) Particles. *Polymers* **2024**, *16*, 656. https://doi.org/10.3390/ polym16050656

Academic Editor: Marco Zanetti

Received: 23 January 2024 Revised: 23 February 2024 Accepted: 27 February 2024 Published: 28 February 2024



Copyright: © 2024 by the authors. Submitted for possible open access publication under the terms and conditions of the Creative Commons Attribution (CC BY) license (https://creativecommons.org/license s/by/4.0/). industry sectors, including construction and building, towards more sustainable solutions and materials [6–10]. Considering these features, cellular materials, including polyurethanes (PU), pose as auspicious candidates for novel applications in construction and building materials. PU foams have been commonly applied in buildings over the last decades, either as thermal, sound, or mechanical insulation [11–14]. Conventionally, PUs are produced from petroleum-based materials, but keeping in mind current trends and regulations, they should shift towards recycled, waste-based, or renewable resources, which could enhance their resource efficiency [15–17]. The application of such sustainable PU foams, except for the reduced depletion of natural resources, should provide similar or superior performance compared to the conventionally applied materials, e.g., in the case of energy efficiency [18,19]. Extensive efforts have been made over the last years to investigate and develop novel sustainable solutions for PU foams comprehensively. They can be divided into the application of polyols from plant-based materials [20–23] or industrial residues [24–26], the development of non-isocyanate PUs [27–30], as well as the incorporation of natural [31-34] or waste-based fillers [35-39], and additives like flame retardants [40,41], which could reduce the utilization of virgin PU and provide novel functionalities in a sustainable manner.

These directions address different aspects of the sustainability-related challenges of PUs. Avoiding the use of isocyanates is related to their high reactivity and resulting toxicity, which poses threats during manufacturing and decomposition of material. The application of renewable raw materials, either in the form of fillers or during biopolyol production, leads to the depletion of the environment, as it may require additional plant cultivation and often compete with food production [42,43]. On the other hand, the introduction of industrial residues, especially burdensome ones, may not only provide beneficial features to PU foams but also lead to the development of novel management routes for various wastes. Therefore, it should be considered an auspicious approach.

Except for the environmental aspects, the incorporation of waste-based or recycled materials may provide PUs additional features resulting from the structure or performance of virgin materials. Among the potential waste fillers can be mentioned PU foam scraps [44–46], waste lignocellulose fillers [47,48], textiles and leather wastes [49,50], and waste polymer or rubber materials [36,51]. The last group of materials is auspicious because it can often take advantage of the excellent performance of primary materials, mainly car tires, which can be applied in the form of ground tire rubber (GTR).

As presented in our previous works on PU/GTR composite foams [52,53], the introduction of waste rubber particles may beneficially affect the cellular structure due to the GTR nucleating activity, yielding a reduction in average cell size. Structural changes may enhance the insulation performance expressed by the decrease in thermal conductivity coefficient, as well as the static and dynamic mechanical performance. Combined with the low cost compared to commercial PU systems [54], these beneficial changes in structure and performance make GTR an auspicious candidate for PU foam filler.

Nevertheless, despite the undeniable advantages of GTR incorporation, its use also has a second face related to the deepening of one of the biggest shortcomings of PU foams: their flammability. The low fire resistance of porous polyurethane materials results not only from their chemical structure but also from the geometric structure itself: namely, large specific surface area and exposure to the oxidizing atmosphere during combustion. Conventionally, PU foams ignite relatively easily and burn at high rates, yielding the formation of often toxic smoke [55]. Currently, increasingly more attention is being paid to the reduction of flammability of PU materials, often applied as building materials or furniture, which are very close to everyday human life. So far, numerous, often excellent, solutions dealing with the severe flammability of PU foams have been developed and comprehensively described in the literature. The latest advances have been recently summarized in the excellent review works of Morgan [52], Liu et al. [53], Muhammed Raji et al. [54], and Yadav et al. [56]. These works provided numerous methods for fire protection of flexible PU foams, including reactive and additive flame retardants (FRs) and various

types of coatings. However, considering the incorporation of GTR, its flammability has to be also considered [57]. Therefore, its application as a PU filler makes the challenge of reducing PU flammability more difficult. Due to the commonness of PU foams in everyday life related to their broad application range, as well as the potential use of PU/GTR composite foams as construction materials, their high flammability needs to be reduced. Reducing the flammability of such complex materials, comprising foamed matrix and solid filler GTR particles, is a great challenge.

So far, the only work reporting investigation on the flammability of PU/GTR foams was published by Ryszkowska et al. [58]. The authors presented the results of limiting oxygen index (LOI) and microcalorimeter combustion for semi-rigid foams containing GTR in the amount of 25 parts per hundred parts of polyol (php). To improve fire resistance, composites were modified with 25 php of expandable graphite, 5 php of organophosphorous FR Fyrol PNX, and a combination of both. Applied modifications enabled an 8–34% increase in LOI, an 8–68% decrease in total heat released, and an up to 78% decrease in maximum heat release rate. The presented results point to the high efficiency of a combination of expandable graphite and organophosphorus FR, but at the same time, highlight that the effect of FRs on the combustion of polymeric materials is a very complex process, which can co-occur according to several mechanisms involving numerous chemical reactions and physical interactions.

Among the available FRs, the most popular, apart from those containing halogens, are aluminum and magnesium hydroxides, followed by compounds containing phosphorus and nitrogen atoms. A significant trend in research on reducing the intensity of the burning process and the emission of toxic fumes from polymer materials is the synergistic effect. For some FRs containing both phosphorus and nitrogen, an increase in the effectiveness corresponds to the sum of individual interactions, prompting researchers to create new substances or FR systems. Currently, intumescent FRs are considered among the most effective, forming a stiff carbonized layer of cellular structure on the surface of the polymer modified with them, which protects the material against the heating of its deeper layers and prevents the exchange of matter between the phases.

Herein, the presented study evaluated the multithreaded approach to reducing the flammability of flexible foamed PU-based composites by hybridization of GTR particles with solid FRs, ammonium polyphosphate (APP), melamine cyanurate (MC), and melamine polyphosphate (MPP). The presented work examined novel, non-standard applications of these FRs commonly applied for PU flammability reduction on an industrial scale. The application of these FRs aligns with the current halogen-free policy postulated to reduce polymers' flammability, which is expressed by various law regulations. The impact of applied modifications on the cellular structure, thermal insulation, and mechanical performance, as well as the flammability and thermal stability of PU/GTR composite foams, has been comprehensively assessed.

2. Materials and Methods

2.1. Materials

Table 1 provides the details on the raw materials applied for the manufacturing of flexible foamed PU/GTR composites with reduced flammability.

Material	Properties/Additional Information	Producer			
Rokopol® F3000	Polyether polyol, hydroxyl value—53–59 mg	PCC Group			
Кокорог Тоббо	KOH/g	(Brzeg Dolny, Poland)			
Rokopol® V700	Polyether polyol, hydroxyl value—225–250 mg	PCC Group			
	KOH/g	(Brzeg Dolny, Poland)			
Glycerol	Hydroxyl value—1800 mg KOH/g	Sigma Aldrich			
Giyteroi	Trydroxyr value – 1000 mg KOTI/g	(Poznań, Poland)			
SPECFLEX NF 434	Polymeric methylenediphenyl-4,4 ' -diisocyanate	M. B. Market Ltd.			
SI ECILEA NI 454	(pMDI), free isocyanate content-29.5%	(Baniocha, Poland)			
PC CAT [®] TKA30 (KAc)	Potassium acetate catalyst	Performance Chemicals			
ICCAI® IRASO (RAC)	i otassium acetate catalyst	(Belvedere, UK)			
DABCO 33LV (DABCO)	Catalyst, 33 wt% solution of 1,4-diazabicyclo	Air Products			
	[2.2.2]octane in dipropylene glycol	(Allentown, PA, USA)			
Dibutyltin dilaurate (DBTD)	Organic tin catalyst	Sigma Aldrich			
	organic thi catalyst	(Poznań, Poland)			
Distilled water	Chemical blowing agent	-			
Ground tire rubber	Filler	Recykl S.A.			
Ground the rubber	i iici	(Śrem, Poland)			
Expanded graphite	Flame retardant	Nordmann, Rassmann, GmbH			
Expanded graphile	Tame retardant	(Hamburg, Germany)			
Roflam P LO (TCPP)	Flame retardant	PCC Group			
Kollalli F LO (TCFF)	Trance retarcant	(Brzeg Dolny, Poland)			
Addforce FR MPP (MPP)	Flame retardant, melamine polyphosphate	WTH Walter Thieme Handel GmbH			
	Funce retardant, metanimic poryphosphate	(Stade, Germany)			
Budit 314 (MC)	Flame retardant, melamine cyanurate	Chemische Fabrik Budenheim KG			
Duan 314 (MC)	Finite retardant, inclaimine cyanarate	(Budenheim, Germany)			
Addforce FR APP103 (APP)	Flame retardant, ammonium polyphosphate	WTH Walter Thieme Handel GmbH			
/ A 1 1 105 (A 1)	France retargant, annioritant poryphosphate	(Stade, Germany)			

Table 1. Raw materials applied during manufacturing of polyurethane (PU)/ground tire rubber (GTR) composite foams.

2.2. Modifications of GTR

To reduce the unfavorable impact of GTR on the performance of prepared composites, it was additionally subjected to mechanical modification assisted by 10 wt% of solid particles of FRs—MPP, MC, and APP. Modifications were performed using a two-roll mill model 14201/P2 from Buzuluk (Komarov, Czech Republic). Processing time equaled 10 min and included a 2 min phase of initial mixing of GTR alone to reduce the agglomerates and soften the rubber particles. Further, GTR with FRs was repeatedly passed through rotating rolls of a two-roll mill for 8 min. Afterward, prepared samples were ground using an A11 analytical mill from IKA-Werke GmbH & Co. KG (Staufen im Breisgau, Germany). A general scheme of sample preparation, including GTR modification and preparation of PU/GTR composite foams, is presented in Figure 1. SEM images of modified GTR samples are presented in Figure S1.

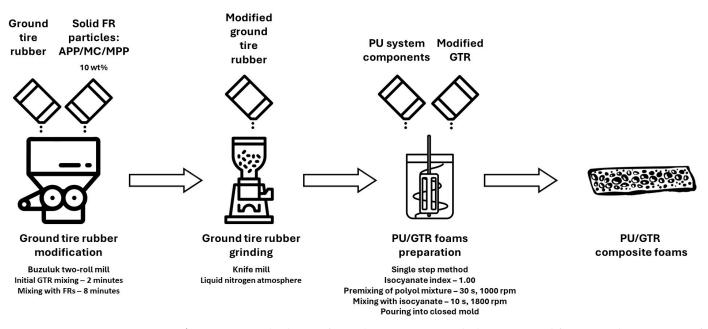


Figure 1. General scheme of sample preparation, including GTR modification and preparation of PU/GTR composite foams.

2.3. Preparation of PU/GTR Composite Foams

PU foams were manufactured on a laboratory scale by a single-step method using an isocyanate index of 1.00. The polyol component, including all raw materials except isocyanate, was mechanically mixed for 30 s at 1000 rpm to ensure homogeneity. Subsequently, the polyol mixture was mixed with isocyanate for 10 s at 1800 rpm, and they were poured into a closed aluminum mold with dimensions of 20 × 10 × 4 cm. After demolding, the samples were conditioned at 60 °C for 12 h and then at room temperature for 24 h. Table 2 provides the details of foam formulations. The formulations and preparation were adjusted to provide a similar apparent density of all samples, which was in the range of 186–190 kg/m³. Composites filled with unmodified GTR without additional FRs were named GTR₅ FR and GTR₁₀FR, while composites containing FRs and modified GTR were named GTR₅FR and GTR₁₀FR, where X stands for FR used for GTR modifications – MPP, MC, or APP.

Table 2. Formulations applied during manufacturing of PU/GTR composite foams.

Component	Foam Symbol								
Component	GTR 5	GTR ₁₀	GTR ₅ FR	GTR10FR	GTRx5FR	GTRx10FR			
F3000	59.7	59.7	49.75	49.75	49.75	49.75			
V700	59.7	59.7	49.75	49.75	49.75	49.75			
Glycerol	1.44	1.44	1.20	1.20	1.20	1.20			
DBTD	1.08	1.08	0.90	0.90	0.90	0.90			
DABCO	0.72	0.72	0.60	0.60	0.60	0.60			
KAc	0.72	0.72	0.60	0.60	0.60	0.60			
Water	0.63	0.63	0.50	0.50	0.50	0.50			
pMDI	56.04	56.04	47.03	47.03	47.03	47.03			
TCPP	-	-	14.4	14.4	14.4	14.4			
EG	-	-	14.4	14.4	14.4	14.4			
GTR/modified GTR	8.85	17.7	7.2	14.4	7.2	14.4			

2.4. Characterization Techniques

A MIRA3 (Brno, Czech Republic) scanning electron microscope (SEM) was used to investigate the microstructure of the obtained foams. During measurements, 5 kV accelerating voltage for cell structure analysis and a secondary electron detector were used. The obtained images of the structures were analyzed using ImageJ v.153i computer software.

The content of the open cells in the polyurethane foams was assessed by the Anton Paar Ultrapyc 5000 Foam gas pycnometer from (Graz, Austria). The following measurement settings were applied: gas—nitrogen; target pressure—3.0 psi; measurement type—corrected; temperature control—on; target temperature—20.0 °C; flow mode—monolith; cell size—45 cm³; preparation mode—flow, 0.5 min.

The thermal conductivity (λ) coefficient was investigated by means of the Netzsch HFM 446 Lambda plate apparatus (Selb, Germany). The rectangular samples with dimensions of 10 × 10 × 4 mm were measured with a caliper to the nearest 0.1 mm and weighed on an analytical balance to the nearest 0.0001 g. The specimens were tested in the temperature range of 1–19 °C at an average temperature of 10 °C.

The mechanical properties of the novel PUR/GTR composite foams were evaluated by tensile strength according to the PN EN ISO 1798:2009 standard [59]. Specimens with dimensions $10 \times 10 \times 100$ mm were measured using calipers with an accuracy of 0.1 mm. The tensile test was conducted on a Zwick/Roell Z020 universal testing machine (Ulm, Germany) at a cross-head constant speed of 500 mm/min. The series of five samples were tested for each foam.

The compressive strength of the test specimens was estimated in accordance with PN EN ISO 604:2006 [60]. Cylindrical 20 × 20 mm (height and diameter) specimens were measured with calipers with an accuracy of 0.01 mm. The compression test was carried out on a Zwick/Roell Z020 universal testing machine (Ulm, Germany) at a constant speed of 15%/min until a strain of 70% was reached. Five samples were tested for each foam.

Thermal stability of the samples was carried out using a Netzsch TG 209 F3 apparatus (Selb, Germany). Composite samples with a 10 ± 0.5 mg mass were placed in a ceramic vessel. The tests were conducted in an inert gas–nitrogen atmosphere in the range from 30 to 800 °C with a heating rate of 10 °C/min.

Fire behavior measurements of flexible PU/GTR composite foams were carried out using a cone calorimeter as described by ISO 5660 standard [61]. Samples with dimensions 100 × 100 × 40 mm were subjected in a horizontal position, in the presence of a spark from an igniter that initiates burning, to a heat flux of 50 kW/m² produced by a conical electric radiant heater, and changes in the oxygen concentration of the combustion gases were measured. From the changes in oxygen concentration, the intensity of heat release was determined. An optical system with a silicon photodiode and a helium–neon laser delivered a survey of smoke. The parameters obtained during cone calorimetry analysis were applied to calculate the flame retardancy index (FRI) of PU/GTR composite foams according to the following Equation (1):

$$FRI = (THR \times pHRR/TTI)_{Neat material}/(THR \times pHRR/TTI)_{Flame-retarded material}$$
(1)

where THR—total heat released, MJ/m²; pHRR—peak heat release rate, kW/m²; TTI—time to ignition, s. To evaluate the impact of applied FRs on the FRI, samples GTR₅ and GTR₁₀ were considered neat materials.

Measurements of the LOI were carried out in accordance with PE-EN ISO 4589-2:2006 [62]. Samples in the shape of a cuboid with dimensions of 100 × 10 × 10 mm were placed in a column to measure the minimum concentration of oxygen in a mixture of oxygen and nitrogen at which the flame is maintained.

3. Results and Discussion


3.1. Microstructure and Physico-Mechanical Performance of PU/GTR Composite Foams


Figure 2 presents the selected SEM images of the cellular structure of PU/GTR composite foams. Quantitative parameters derived from the structure evaluation are presented in Table 3, along with the physico-mechanical properties of analyzed samples.

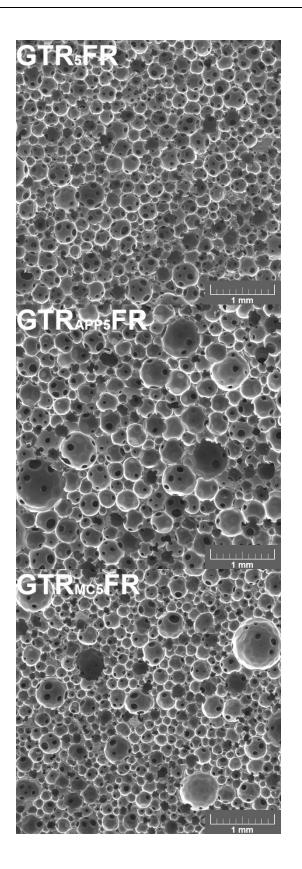
The presented SEM images indicate that the loading of GTR and the applied FRs showed a noticeable impact on the cell size and heterogeneity of cellular structures. For unmodified GTR particles, the increasing filler loading resulted in a finer cellular structure, confirming our previous results [53] and other works pointing to the nucleating activity of fillers in PU foams [63,64]. Such an effect was also associated with the lower aspect ratio of cells and increased roundness, which indicates that cells were more similar to a perfect circle.

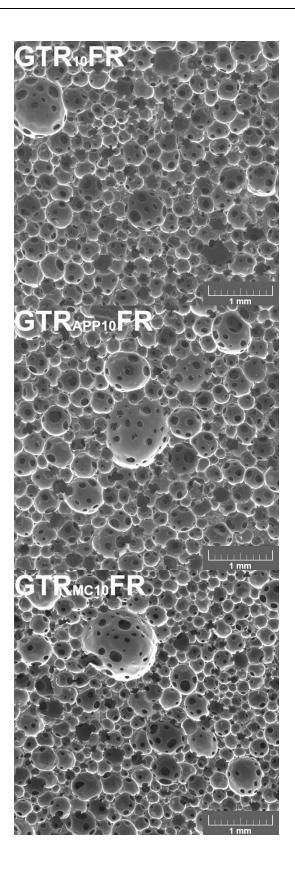
The incorporation of FRs, either as GTR modifiers or additives to formulations, also affected the cellular structure. For the GTR₅FR sample, the beneficial cell size reduction was noted, which could be attributed to the EG nucleating activity suggested by literature works [65,66]. Among the samples containing modified GTR particles, the finest cell size was noted for the application of MC, which can be related to its lowest particle size (D₅₀ below 8 μ m according to the producer). Nevertheless, for all of the applied modifiers, the cellular structures are relatively similar, which can be related to the low loading of loose FR particles, which have been rather compressed onto the GTR surface during modification with two roll mill.

Apart from the cell size, another important parameter of cellular structure is related to the characteristics of cells and their open or closed character, which affects the rate of gas and heat exchange within the foam, as well as between the foam and surrounding. The lowest content of open cells was noted for GTR₅ and GTR₁₀ samples, which aligned with the lowest λ coefficients among the analyzed samples. Lower open cell content reduces the convective heat transfer inside cellular materials, enhancing their insulation performance. On the other hand, modification of GTR particles and introduction of additional FRs slightly increased the open cell content and λ coefficients. Nevertheless, obtained values should satisfy the requirements for floor underlays as potential applications of developed PU/GTR composite foams [67].









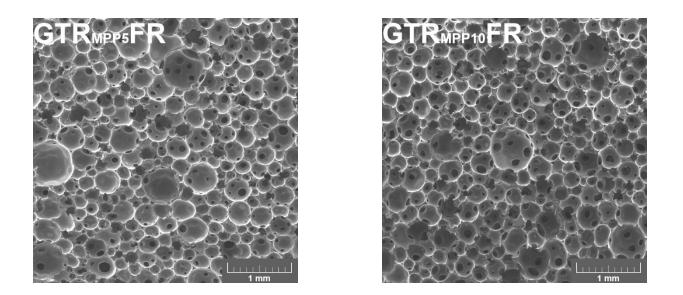


Figure 2. Images of polyurethane (PU)/ground tire rubber (GTR) composite foams' cellular structure obtained with scanning electron microscopy.

Table 3 also presents details on the tensile performance of prepared PU/GTR composite foams depending on the applied modifications. Significantly, the highest values of tensile strength exceeding 200 kPa were noted for unmodified PU/GTR composites, matching the values reported in our previous works for similar GTR loadings [68]. At the same time, the highest values of elongation at break were noted, which, however, decreased with GTR content due to increased heterogeneity of structure. The incorporation of FRs caused a noticeable reduction in mechanical parameters, which can be attributed to the plasticizing effect of TCPP, which has been repeatedly reported in the literature [69,70]. The presence of TCPP weakens the interactions between PU macromolecules, affecting the mechanical performance of the final material. Moreover, literature reported the adverse impact of EG on PU foams' mechanical performance resulting from its particle size, implicating the placement of particles between the cell walls rather than in struts [71]. Therefore, the movements of PU macromolecules were restricted during strain, which limited composites' elongation at break. The introduction of additional FRs as GTR modifiers enhanced the mechanical performance of composites, which could be associated with the characteristics of the GTR modification process. The application of two roll mill involves significant shear forces acting on the material during mixing, which results in the compressing of solid particles onto GTR and the development of a specific surface area, which further strengthens interfacial interactions with the PU matrix [72]. A similar effect was observed in our previous work dealing with the application of GTR modified with zinc borate particles in a twin-screw extruder [68]. The application of APP resulted in superior tensile performance over MC and MPP, which aligns with the literature reports pointing to the increased friability of PU cellular structure due to the application of melamine FRs, especially MC [73,74]. Konig et al. [75] and Kageoka et al. [76] also reported a decrease in elongation at break after the addition of melamine-based FRs to flexible PU foams related to the limited elasticity of composite material and inhibition of complete elongation prior to structural rupture.

Sample	Cell Size, µm	Circularity	Aspect Ratio	Roundness	Open Cell Content, %	λ Coefficient, mW/(m·K)	Tensile Strength, kPa	Elongation at Break, %
GTR5	248 ± 69	0.48 ± 0.23	1.39 ± 0.16	0.73 ± 0.08	80.8 ± 0.7	62.1 ± 2.4	268.9 ± 7.9	116.2 ± 4.4
GTR ₁₀	209 ± 50	0.48 ± 0.21	1.32 ± 0.15	0.77 ± 0.08	80.7 ± 1.9	57.1 ± 2.5	202.4 ± 9.1	101.7 ± 5.8
GTR5FR	202 ± 36	0.54 ± 0.20	1.30 ± 0.17	0.78 ± 0.09	83.7 ± 0.4	68.4 ± 2.4	105.2 ± 3.1	80.2 ± 4.4
GTR10FR	223 ± 67	0.47 ± 0.21	1.35 ± 0.17	0.75 ± 0.09	82.0 ± 1.0	71.9 ± 2.0	114.5 ± 4.0	82.6 ± 6.7
GTRAPP5FR	226 ± 47	0.46 ± 0.20	1.34 ± 0.13	0.75 ± 0.07	82.4 ± 1.4	79.3 ± 2.5	145.6 ± 2.1	82.2 ± 3.6
GTRAPP10FR	233 ± 74	0.41 ± 0.25	1.37 ± 0.14	0.74 ± 0.08	83.8 ± 3.6	78.9 ± 1.5	129.0 ± 4.5	80.4 ± 5.9
GTRmc5FR	217 ± 59	0.48 ± 0.21	1.32 ± 0.11	0.76 ± 0.06	84.7 ± 2.5	75.6 ± 2.3	125.3 ± 5.2	72.8 ± 5.2
GTRMC10FR	228 ± 54	0.46 ± 0.21	1.34 ± 0.16	0.75 ± 0.08	85.6 ± 0.7	76.4 ± 1.5	112.9 ± 4.5	66.2 ± 5.2
GTRmpp5FR	234 ± 61	0.48 ± 0.22	1.35 ± 0.14	0.75 ± 0.08	85.1 ± 1.0	76.6 ± 2.2	136.8 ± 7.2	73.8 ± 2.8
GTRmpp10FR	234 ± 58	0.50 ± 0.18	1.35 ± 0.12	0.75 ± 0.06	83.3 ± 3.6	72.5 ± 2.1	121.3 ± 2.7	68.0 ± 4.7

Table 3. Parameters of cellular structure, thermal insulation, and mechanical properties of prepared PU/GTR composite foams.

3.2. Thermal Stability of PU/GTR Composite Foams

The content of GTR in prepared composites, as well as the applied modifications aimed at reducing their flammability, significantly affected the thermal degradation course and rate, which is commonly known for PU materials [55]. Thermal decomposition is critical for the flammability of PU foams because it yields the release of low-molecular-weight molecules, which may diffuse into the flame zone and form a flammable mixture in combination with air [55]. The heat generated during burning accelerates the thermal decomposition, sustaining the combustion cycle. However, the literature indicates the reduction in thermal stability resulting from the application of organophosphorus FRs, despite their beneficial impact on flammability reduction [77-79], which is associated with the volatiles release accompanying the protective char layer formation. Therefore, the thermal stability of FR-modified materials should always be evaluated with a profound understanding of the FR mode of action. Figure 3 provides detailed data obtained from TGA analysis of PU/GTR composite foams.

All of the prepared composite foams showed a similar course of thermal decomposition, with the initial degradation step, whose magnitude depended on applied formulation, and the second main step, followed by the transient char degradation. Significant differences have been noted between the thermal stability of composite foams with varying GTR content, which can be attributed to the generation of additional hard segments in PU materials due to the reaction between isocyanate and functional groups present on the GTR surface [68]. Hard segments, comprising urethane, allophanate, and biuret groups, show inferior thermal stability than the long macromolecular chains of polyols [55]. Therefore, the GTR₁₀ sample showed a more pronounced initial decomposition step than the GTR5. In the case of FR-modified foams, irrespective of the applied formulation and method of FR incorporation, the first step was more significant due to the thermal decomposition of TCPP applied as a GTR modifier. Such a phenomenon was attributed to the low decomposition and volatilization temperature of TCPP, which is also noted in other works [80,81]. The introduction of additional FRs hardly affected the magnitude of the first degradation step due to their higher stability compared to liquid organophosphorus FRs.



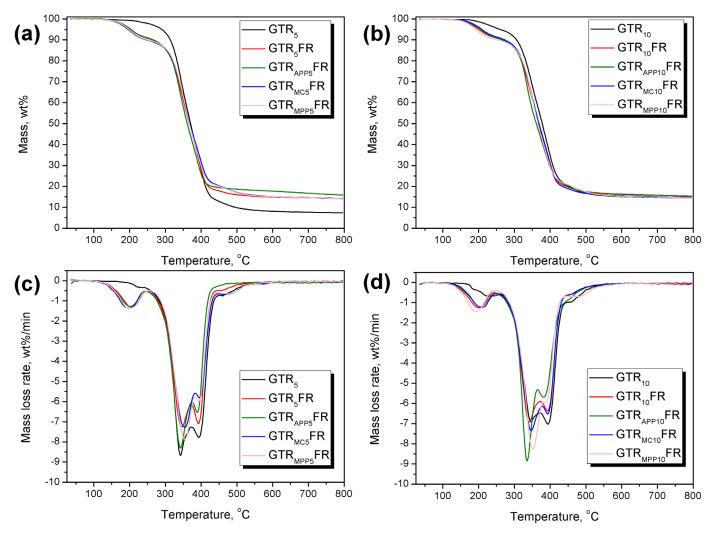


Figure 3. Plots of (**a**,**b**) mass loss curves and (**c**,**d**) differential thermogravimetric curves for PU/GTR composite foams.

The second, most notable decomposition step was attributed to the degradation of PU soft segments, GTR particles, and applied FRs. Soft segments of PU typically decompose between 300 and 420 °C, depending on the applied polyols [82]. Introduced GTR particles originated from post-consumer car tires and consisted of two types of rubber, natural and styrene–butadiene, whose maximum decomposition rate is typically around 370 and 430 °C, respectively [83]. Considering applied FRs, the APP typically shows two-step degradation. The step associated with the evolution of ammonia and water as gaseous products occurs typically between 200 and 400 °C, with a maximum rate of around 328 °C, while above 500 °C the ultraphosphate structures generated in the previous step are decomposed [84,85]. However, APP decomposition starts at lower temperatures, since around 200 °C, it changes its crystalline form along with the partial NH₃ release. The initial APP degradation overlapped with the decomposition of PU hard segments, which, as mentioned above, despite the flexible character of foams, might have been present at the PU/GTR interface.

Contrary to APP, MC is characterized by single-step decomposition, with an onset around 325 °C and a maximum rate at 405 °C [86], which overlaps with the decomposition of PU soft segments and GTR components. The degradation onset of MPP, similar to MC, exceeds 300 °C, even 350 °C, as reported in publications [87,88]. This course is associated with the sublimation of melamine. In the presented case, it overlaps with the PU soft segments' and GTR degradation. The last minor decomposition step results from the degradation of transient char and is typically noted for PU materials.

3.3. Flammability of PU/GTR Composite Foams

The LOI is one of the most frequently used tests to evaluate the flammability of polymers. Materials with an LOI of less than 22% v/v, such as PU with unmodified GTR, are considered flammable. The use of FRs increased the LOI, so they were classified into the group of flame-retarded materials, while in the case of GTR₅FR, GTR_{MC5}FR, and GTR_{APP5}FR, even to self-extinguishing (above 28% v/v). The obtained results suggest that the ignitability of the material increases with increasing the GTR share (Table 4).

Although LOI provides a measure of flammability required for mass production in the industry, the burning behavior of polymer composites can merely be expected from cone calorimetry [89,90]. The impact of unmodified GTR, unmodified GTR, and FRs, as well as modified GTR and FRs, on PU foam's flammability performances were also assessed via cone calorimetry measurement. A cone calorimeter is a bench-scale fire testing equipment that allows hazard analysis involving both heat release and fumes emission [91]. The heat release rate (HRR) and total smoke release (TSR) curves are shown in Figures 4 and 5, while detailed data obtained from tests, such as time to ignition (TTI), peak HRR (pHRR), maximum average rate of heat emission (MARHE), total heat release (THR), effective heat of combustion (EHC), and specific extinction area (SEA), are summarized in Table 4.

Table 4. Values of limiting oxygen index (LOI) and results of cone calorimeter evaluation of prepared PU/GTR composite foams.

Sample	LOI, % TTI, s		pHRR,	MARHE,	THR,	EHC,	SEA,	TSR,	Char	FRI (Label)
Sample	v/v	111, 5	kW/m ²	kW/m ²	MJ/m ²	MJ/kg	m²/kg	m ² / m ²	Yield, %	I KI (Label)
GTR5	20.0	8 ± 3	461 ± 20	279 ± 33	167 ± 2	22 ± 0	380 ± 19	2906 ± 111	9.9 ± 1.2	*RS
GTR ₁₀	19.4	21 ± 1	368 ± 49	208 ± 45	150 ± 16	19 ± 3	409 ± 6	3230 ± 116	11.5 ± 0.9	RS
GTR5FR	28.2	10 ± 5	119 ± 18	95 ± 0	107 ± 5	17 ± 1	431 ± 21	2839 ± 251	26.4 ± 0.6	7.56 (Good)
GTR10FR	26.6	6 ± 0	144 ± 2	112 ± 20	113 ± 6	19 ± 2	484 ± 16	3390 ± 458	27.8 ± 0.1	0.97 (Poor)
GTRAPP5FR	27.0	9 ± 0	187 ± 2	114 ± 1	108 ± 1	17 ± 1	409 ± 10	2571 ± 68	26.8 ± 0.0	4.29 (Good)
GTRAPP10FR	26.2	7 ± 1	154 ± 5	127 ± 1	124 ± 3	19 ± 1	486 ± 12	3173 ± 84	27.3 ± 0.0	0.96 (Poor)
GTRmc5FR	28.0	8 ± 1	138 ± 20	142 ± 25	115 ± 0	18 ± 0	363 ± 36	2297 ± 162	27.5 ± 0.2	4.85 (Good)
GTRMC10FR	26.4	9 ± 0	167 ± 36	117 ± 5	114 ± 0	19 ± 0	380 ± 5	2665 ± 461	28.2 ± 05	1.24 (Good)
GTRmpp5FR	29.4	7 ± 3	165 ± 38	132 ± 14	122 ± 4	19 ± 0	338 ± 9	2250 ± 228	25.2 ± 1.3	3.35 (Good)
GTRmpp10FR	27.6	9 ± 0	191 ± 15	129 ± 5	131 ± 10	20 ± 2	397 ± 117	2606 ± 829	24.9 ± 1.7	0.94 (Poor)

*RS: Reference Samples, which have not taken FRI values.

PUs with unmodified GTR exhibited three peaks, and the last one, equal to 461 kW/m² and 368 kW/m² for GTR⁵ and GTR¹⁰, respectively, yielded the maximum pHRR. The use of FRs flattened the curves and reduced the number of peaks. The samples showed a rise at the beginning and end of the test, which may have been caused by insufficient strength and cracking of the char. The second peak is also observed in the case of the non-charring materials, resulting from an increase in the effective pyrolysis [92]; however, this mechanism of action is much less probable in the case of investigated materials. EG works mainly in the solid phase and creates a protective layer on the surface of samples caused by the reaction of sulfuric acid with graphite flakes, which expands their volume by about 100 times [93]. The protective effect is based on the limited heat and mass transfer inhibiting the fire spread [94]. Its efficiency can be confirmed by the significantly increased values of char yield provided in Table 4. In turn, halogen-containing fire retardants, including TCPP as a chlorinated phosphoric ester, use chemical interference with the radical chain mechanisms in the gas phase [95]. Phosphorus FRs volatilize into the gas phase and act as scavengers of radicals even more effectively than chlorine-based FRs or

remain in the solid phase and promote char formation as APP and MPP [96]. Using FRs with different mechanisms of action in the polymer and in the filler may contribute to increasing their effectiveness through a synergistic effect [97]. The synergistic effect of EG and organophosphorus FRs has been repeatedly reported in the literature [98-100]. Authors ascribed the flammability reduction to the combination of a "worm-like" structure formed during EG expansion and the formation of a highly viscous layer originating from phosphorous-catalyzed charring [101,102]. However, the application of multiple FRs can also lead to competition between the ongoing processes and cause the opposite effect, e.g., the destruction of the protective layer.

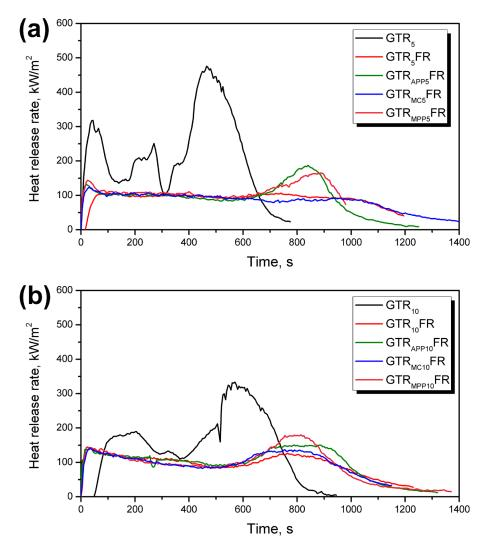


Figure 4. Heat release rate over time during cone calorimetry tests of PU/GTR composite foams containing (**a**) 5 wt% and (**b**) 10 wt% of as-received or modified GTR.

Most materials, except PU with 10 wt% of unmodified GTR, were characterized by the TTI of 8 ± 2 s. The cellular structure of PU and low thermal conductivity influence the burning behavior, and TTI usually reaches only a few seconds [103]. Applying more GTR enhanced the time to ignition; however, the use of FRs, whose mechanisms of action force earlier decomposition, eliminated this effect. The comparison of pHRR, an essential parameter to evaluate the burning intensity of PU, confirms the reduction as a consequence of the FR incorporation. The lowest value, approximately four times lower than PU with 5 wt% of GTR, was obtained for the composition GTR₅FR, containing TCPP and EG. Moreover, along with the GTR share growth, apart from the system with APP and contrary to

the samples without FRs, an increase in the analyzed parameter was observed. The reduction due to the FR application was also noted for the MARHE, enabling flame spread evaluation.

A detailed analysis shows that samples containing modified GTR differed more obviously in terms of HRR parameters. MARHE is deduced from the maximum HRR, and in some cases, including the deformation of samples, determining an appropriate value of the index may be problematic [92]. The THR corresponding to the total heat output up to the defined point for GTR₅ and GTR₁₀ was 167 MJ/m² and 150 MJ/m², respectively. The reduction for all investigated samples, from 22 to 36%, may follow from char forming or reduced combustion efficiency [104]. Since the EHC was reduced from 22 MJ/kg (GTR₅) to 17 MJ/kg (GTR₅FR and GTR_{APP5}FR), both mechanisms of action are possible.

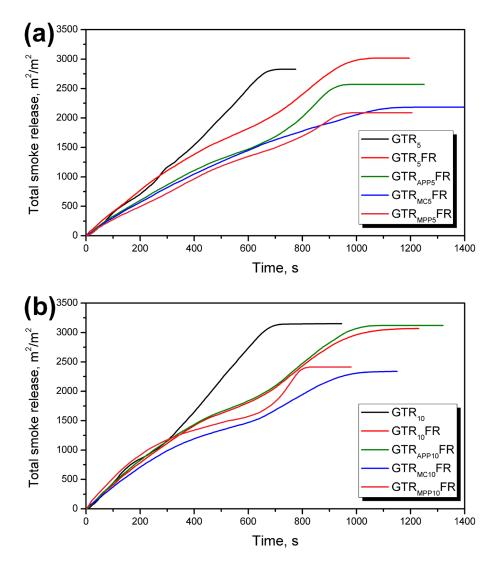


Figure 5. Total smoke release over time during cone calorimetry tests of PU/GTR composite foams containing (**a**) 5 wt% and (**b**) 10 wt% of as-received or modified GTR.

Char formation and dilution of the gas phase significantly affect smoke production. It can be seen that the incorporation of FRs noticeably increased the char yield, which arises from the formation of the protective layer. The reduction of the SEA was recorded for foams with GTR modified by MC (363 m²/kg) and MPP (338 m²/kg). Unfortunately, increasing the share of GTR from 5 to 10 wt% adversely affected the amount of incomplete combustion products suspended in the gas phase. A similar relationship was observed in the case of TSR. The lowest TSR was observed for foams containing GTR modified with

MC and MPP. Considering the amount of heat and smoke released, the most promising results were obtained for materials that, apart from FRs, also contained GTR modified with them (Figure 5), and the most effective was a system with MC. Upon thermal decomposition of MC, melamine is sublimated, whereas cyanuric acid catalyzes chain scission of polymers, causing a decrease in melt viscosity and enhanced dripping, which removes heat from the polymer [96]. The limited dripping during the calorimetric measurements did not have a significant effect, while the released melamine diluted the gas phase effectively.

Flame Retardancy Index (FRI) is a well-accepted dimensionless index by which polymer composites can be classified based on their flame retardancy performance on a semilogarithmic scale, such that labels of Poor, Good, or Excellent are defined to be assigned to flame retardant composites having FRI values less than 10°, between 10° and 101, or above 10¹, respectively [105]. This index remained powerful and successful in classifying both flame-retardant thermoplastic [106] and thermoset [107] polymer composites. Values of FRI of studied PU/GTR composites containing FRs of different family are calculated and summarized with their corresponding labels (Table 4). Two types of flame retardancy performance behavior (label) are observed (Poor and Good) depending on GTR amount (dominantly controlling factor) and FR type (slightly controlling factor). It is also interesting to note that FRI varied quite widely in the range of 0.94 to 7.56, which is not the case frequently. It is crystal clear that samples possessing less GTR are less flammable. Moreover, reinforcement of these samples with FRs was more efficiently carried out. Structural change can also be correlated with flame retardancy performance, particularly for GTR₅FR and GTRMC5FR composites with FRI values of 7.56 and 4.85, respectively (corresponding to cell size of 202 and 217 μ m, according to Table 3).

4. Conclusions

Considering current trends and policies aimed at the enhancement of economic circularity, research works dealing with composites containing recycled or waste-based raw materials are essential. Nevertheless, secondary raw materials, except for the economic and environmental benefits, as well as providing novel functionalities, may carry some burdens affecting the performance of final materials. GTR applied in the presented work may enhance the mechanical and damping performance due to the exceptional properties of car tires, but simultaneously, it is very susceptible to fire. Combining it with PU brings the privilege of PU/GTR composites for applications in the construction and building sector; however, their flammability is a challenge. Therefore, the fire resistance of the resulting PU/GTR composites should be taken into consideration in serious standardized flame retardancy analyses. Moreover, due to the high sensitivity of PU foams and their structure to formulation changes, the introduction of fillers or additives has to be comprehensively investigated in view of microstructural evolutions. The presented study provided vital insights into the structure and performance of PU/GTR composite foams containing GTR particles hybridized with solid FRs, aligning with the current trends inducing application of recycled and waste-based materials, as well as with the tightening fire protection requirements for materials potentially applied in buildings. Changes in the cellular structure, mechanical properties, and thermal insulation properties, often determining the application range of PU foams, were highlighted. Flame Retardancy Index (FRI)-based classification of composites alongside qualitative analysis of flame retardancy performance revealed helpful information about the role of FRs on a pretty wide range of variation from 0.94 to 7.56 corresponding to *Poor* and *Good* performance labels, respectively.

The multifaceted approach served for flammability reduction, and juggling with the loadings of particular FR additives was also a signature of the possibility of achieving engineered composites to fulfill the requirements of applications. Nevertheless, it is vital to keep in mind that the flammability reduction of PU/GTR composite foams may be achieved at the expense of mechanical and thermal insulation performance. Therefore, future work in the field should focus on masking the performance gap resulting from the

introduction of FR without sacrificing fire resistance. Among the potential solutions could be mentioned nanoadditives like clays or proper polyols characterized by the inherent fire resistance related to embedded phosphorous and nitrogen-containing moieties.

Supplementary Materials: The following supporting information can be downloaded at: www.mdpi.com/xxx/s1, Figure S1: SEM images showing the appearance of the surface of GTR particles applied in the presented study.

Author Contributions: Conceptualization, P.K. and A.H.; methodology, P.K., A.P. and A.H.; validation, P.K., K.S., M.B., M.R.S. and A.H.; formal analysis, M.B., M.R.S. and A.H.; investigation, P.K., K.S., D.K.-Z. and A.P.; resources, P.K. and A.H.; data curation, P.K., K.S., A.P. and A.H.; writing—original draft preparation, K.S., M.R.S. and A.H.; writing—review and editing, K.S., M.B., M.R.S. and A.H.; visualization, A.P. and A.H.; supervision, P.K. and A.H.; project administration, A.H.; funding acquisition, M.B. and A.H. All authors have read and agreed to the published version of the manuscript.

Funding: This work was supported by the National Centre for Research and Development (NCBR, Poland) in the framework of the LIDER/3/0013/L-10/18/NCBR/2019 project—Development of technology for the manufacturing of foamed polyurethane-rubber composites for the use as damping materials. The support of the Ministry of Science and Higher Education in Poland in the framework of the grant for education executed under the subject of No 0613/SBAD/4820 is gratefully acknowledged.

Institutional Review Board Statement: Not applicable.

Data Availability Statement: Data are contained within the article.

Conflicts of Interest: The authors declare no conflicts of interest.

References

- Next Move Strategy Consulting. Construction Market by Construction Type (Addition, Re-Development and New Constructions), by Sector (Commercial Construction, Residential Construction, Industrial Construction, Infrastructure Construction, Energy and Utilities Construction)—Global Opportunity Analysis and Industry Forecast, 2024–2030. 2024. Available online: https://www.nextmsc.com/report/construction-market (accessed on 1 February 2024).
- 2. Research and Markets. Construction Global Market Opportunities and Strategies To 2032. 2023. Available online: https://www.researchandmarkets.com/report/construction (accessed on 1 February 2024).
- Sun, C.; Xu, Z.; Zheng, H. Green Transformation of the Building Industry and the Government Policy Effects: Policy Simulation Based on the DSGE Model. *Energy* 2023, 268, 126721. https://doi.org/10.1016/j.energy.2023.126721.
- Datta, S.D.; Tayeh, B.A.; Hakeem, I.Y.; Abu Aisheh, Y.I. Benefits and Barriers of Implementing Building Information Modeling Techniques for Sustainable Practices in the Construction Industry—A Comprehensive Review. Sustainability 2023, 15, 12466. https://doi.org/10.3390/su151612466.
- Zhang, R.; Tang, Y.; Zhang, Y.; Wang, Z. Collaborative Relationship Discovery in Green Building Technology Innovation: Evidence from Patents in China's Construction Industry. J. Clean. Prod. 2023, 391, 136041. https://doi.org/10.1016/j.jclepro.2023.136041.
- European Comission Communication from The Commission to The European Parliament, the Council, the European Economic and Social Committee of the Regions. A New Circular Economy Action Plan For a Cleaner and More Competitive Europe. 2020. Available online: https://eur-lex.europa.eu/legal-content/EN/TXT/?qid=1583933814386&uri=COM:2020:98:FIN (accessed on 1 February 2024).
- European Comission State of the Union: Commission Raises Climate Ambition and Proposes 55% Cut in Emissions by 2030. 2020. Available online: https://ec.europa.eu/commission/presscorner/detail/en/ip_20_1599 (accessed on 1 February 2024).
- 8. European Comission The European Green Deal Sets out How to Make Europe the First Climate-Neutral Continent by 2050, Boosting the Economy, Improving People's Health and Quality of Life, Caring for Nature, and Leaving No One behind. 2019. Available online: https://ec.europa.eu/commission/presscorner/detail/en/ip_19_6691 (accessed on 1 February 2024).
- 9. Mesfin, S.; Gnanadurai Rengiah, R.; Shiferaw, M.; Guadie, T. Effect of Fiber Content on Tensile and Flexural Strength of Water Lily Fiber Reinforced Polyester Resin Composite. *Compos. Theory Pract.* **2023**, *23*, 113–117.
- Rathore, R.; Bhattacharjee, S.; Bora, P.; Rao, G.S.; Samanta, S.; Debnath, K. Effect of Injection Parameters on Tensile and Flexural Properties of Green Composites. *Compos. Theory Pract.* 2022, 22, 196–204.
- 11. Ates, M.; Karadag, S.; Eker, A.A.; Eker, B. Polyurethane Foam Materials and Their Industrial Applications. *Polym. Int.* 2022, *71*, 1157–1163. https://doi.org/10.1002/pi.6441.

- Augaitis, N.; Vaitkus, S.; Członka, S.; Kairytė, A. Research of Wood Waste as a Potential Filler for Loose-Fill Building Insulation: Appropriate Selection and Incorporation into Polyurethane Biocomposite Foams. *Materials* 2020, 13, 5336. https://doi.org/10.3390/ma13235336.
- Briones-Llorente, R.; Barbosa, R.; Almeida, M.; Montero García, E.A.; Rodríguez Saiz, Á. Ecological Design of New Efficient Energy-Performance Construction Materials with Rigid Polyurethane Foam Waste. *Polymer* 2020, 12, 1048. https://doi.org/10.3390/polym12051048.
- 14. de Oliveira, B.P.; Balieiro, L.C.S.; Maia, L.S.; Zanini, N.C.; Teixeira, E.J.O.; da Conceição, M.O.T.; Medeiros, S.F.; Mulinari, D.R. Eco-Friendly Polyurethane Foams Based on Castor Polyol Reinforced with Açaí Residues for Building Insulation. *J. Mater. Cycles Waste Manag.* **2022**, *24*, 553–568. https://doi.org/10.1007/s10163-021-01341-1.
- 15. Marchewka, I.; Downar-Zapolska, E.; Pichór, W. Thermal, Mechanical and Moisture Properties of Polymer Plaster Modified with Lightweight Fillers. *Compos. Theory Pract.* **2022**, *22*, 160–165.
- 16. Mohapatra, D.K.; Deo, C.R.; Mishra, P. Investigation of Glass Fiber Influence on Mechanical Characteristics of Natural Fiber Reinforced Polyester Composites: An Experimental and Numerical Approach. *Compos. Theory Pract.* **2022**, *22*, 123–129.
- 17. Głodniok, M.; Korol, J.; Zawartka, P. Properties of Developed Synthetic Lightweight Aggregate (Composite) Based on Hydraulic Binders and Waste. *Compos. Theory Pract.* **2022**, *22*, 191–195.
- 18. Posmyk, A. Influence of Air Gap on Insulating Performance of Composite Coatings on Pipes for Hot Media Transport. *Compos. Theory Pract.* **2022**, *22*, 54–57.
- 19. Posmyk, A. Method of Investigating Thermal Conductivity of Insulating Composite Materials Designed for the Means of Transport. *Compos. Theory Pract.* **2018**, *18*, 145–148.
- Serrano, L.; Rincón, E.; García, A.; Rodríguez, J.; Briones, R. Bio-Degradable Polyurethane Foams Produced by Liquefied Polyol from Wheat Straw Biomass. *Polymer* 2020, 12, 2646. https://doi.org/10.3390/polym12112646.
- Uram, K.; Prociak, A.; Kurańska, M. Influence of the Chemical Structure of Rapeseed Oil-Based Polyols on Selected Properties of Polyurethane Foams. *Polimery* 2020, 65, 698–707. https://doi.org/10.14314/polimery.2020.10.5.
- 22. Akdogan, E.; Erdem, M. A Comprehensive Research of Low-Density Bio-Based Rigid Polyurethane Foams from Sugar Beet Pulp-Based Biopolyol: From Closed-Cell towards Open-Cell Structure. *Ind. Crops Prod.* 2023, 200, 116809. https://doi.org/10.1016/j.indcrop.2023.116809.
- 23. Członka, S.; Strąkowska, A.; Kairytė, A. Application of Walnut Shells-Derived Biopolyol in the Synthesis of Rigid Polyurethane Foams. *Materials* **2020**, *13*, 2687. https://doi.org/10.3390/ma13122687.
- Jasiūnas, L.; McKenna, S.T.; Bridžiuvienė, D.; Miknius, L. Mechanical, Thermal Properties and Stability of Rigid Polyurethane Foams Produced with Crude-Glycerol Derived Biomass Biopolyols. *J. Polym. Environ.* 2020, 28, 1378–1389. https://doi.org/10.1007/s10924-020-01686-y.
- Ma, Q.; Fu, K.; Zhang, J.; Li, M.; Han, X.; Chen, Z.; Ma, L.; Chang, C. New Bio-Based Polyurethane (PU) Foams Synthesized Using Crude Glycerol-Based Biopolyol and Humin-Based Byproducts from Biomass Hydrolysis. *Ind. Crops Prod.* 2023, 205, 117548. https://doi.org/10.1016/j.indcrop.2023.117548.
- Gurgel, D.; Bresolin, D.; Sayer, C.; Cardozo Filho, L.; Hermes de Araújo, P.H. Flexible Polyurethane Foams Produced from Industrial Residues and Castor Oil. *Ind. Crops Prod.* 2021, 164, 113377. https://doi.org/10.1016/j.indcrop.2021.113377.
- 27. El Khezraji, S.; Ben youcef, H.; Belachemi, L.; Lopez Manchado, M.A.; Verdejo, R.; Lahcini, M. Recent Progress of Non-Isocyanate Polyurethane Foam and Their Challenges. *Polymer* **2023**, *15*, 254. https://doi.org/10.3390/polym15020254.
- 28. Monie, F.; Grignard, B.; Thomassin, J.; Mereau, R.; Tassaing, T.; Jerome, C.; Detrembleur, C. Chemo- and Regioselective Additions of Nucleophiles to Cyclic Carbonates for the Preparation of Self-Blowing Non-Isocyanate Polyurethane Foams. *Angew. Chem.* **2020**, *132*, 17181–17189. https://doi.org/10.1002/ange.202006267.
- 29. Bourguignon, M.; Grignard, B.; Detrembleur, C. Water-Induced Self-Blown Non-Isocyanate Polyurethane Foams. *Angew. Chem. Int. Ed.* **2022**, *61*, e202213422. https://doi.org/10.1002/anie.202213422.
- 30. Gomez-Lopez, A.; Elizalde, F.; Calvo, I.; Sardon, H. Trends in Non-Isocyanate Polyurethane (NIPU) Development. *Chem. Commun.* **2021**, *57*, 12254–12265. https://doi.org/10.1039/D1CC05009E.
- Uram, K.; Leszczyńska, M.; Prociak, A.; Czajka, A.; Gloc, M.; Leszczyński, M.K.; Michałowski, S.; Ryszkowska, J. Polyurethane Composite Foams Synthesized Using Bio-Polyols and Cellulose Filler. *Materials* 2021, 14, 3474. https://doi.org/10.3390/ma14133474.
- Leszczyńska, M.; Malewska, E.; Ryszkowska, J.; Kurańska, M.; Gloc, M.; Leszczyński, M.K.; Prociak, A. Vegetable Fillers and Rapeseed Oil-Based Polyol as Natural Raw Materials for the Production of Rigid Polyurethane Foams. *Materials* 2021, 14, 1772. https://doi.org/10.3390/ma14071772.
- 33. De Luca Bossa, F.; Santillo, C.; Verdolotti, L.; Campaner, P.; Minigher, A.; Boggioni, L.; Losio, S.; Coccia, F.; Iannace, S.; Lama, G.C. Greener Nanocomposite Polyurethane Foam Based on Sustainable Polyol and Natural Fillers: Investigation of Chemico-Physical and Mechanical Properties. *Materials* 2020, *13*, 211. https://doi.org/10.3390/ma13010211.
- Sture, B.; Vevere, L.; Kirpluks, M.; Godina, D.; Fridrihsone, A.; Cabulis, U. Polyurethane Foam Composites Reinforced with Renewable Fillers for Cryogenic Insulation. *Polymer* 2021, 13, 4089. https://doi.org/10.3390/polym13234089.
- Kosmela, P.; Olszewski, A.; Zedler, Ł.; Burger, P.; Piasecki, A.; Formela, K.; Hejna, A. Ground Tire Rubber Filled Flexible Polyurethane Foam—Effect of Waste Rubber Treatment on Composite Performance. *Materials* 2021, 14, 3807. https://doi.org/10.3390/ma14143807.

- Barczewski, M.; Kurańska, M.; Sałasińska, K.; Michałowski, S.; Prociak, A.; Uram, K.; Lewandowski, K. Rigid Polyurethane Foams Modified with Thermoset Polyester-Glass Fiber Composite Waste. *Polym. Test.* 2020, *81*, 106190. https://doi.org/10.1016/j.polymertesting.2019.106190.
- Kairytė, A.; Kremensas, A.; Vaitkus, S.; Członka, S.; Strąkowska, A. Fire Suppression and Thermal Behavior of Biobased Rigid Polyurethane Foam Filled with Biomass Incineration Waste Ash. *Polymer* 2020, *12*, 683. https://doi.org/10.3390/polym12030683.
- Paciorek-Sadowska, J.; Borowicz, M.; Isbrandt, M. Evaluation of the Effect of Waste from Agricultural Production on the Properties of Flexible Polyurethane Foams. *Polymer* 2023, 15, 3529. https://doi.org/10.3390/polym15173529.
- Recupido, F.; Lama, G.C.; Lavorgna, M.; Buonocore, G.G.; Marzella, R.; Verdolotti, L. Post-Consumer Recycling of Tetra Pak[®]: Starting a "New Life" as Filler in Sustainable Polyurethane Foams. *Food Packag. Shelf Life* 2023, 40, 101175. https://doi.org/10.1016/j.fpsl.2023.101175.
- 40. Ustuntag, S.; Cakir, N.; Erdem, A.; Ozmen, O.; Dogan, M. Production and Characterization of Flame Retardant Leather Waste Filled Thermoplastic Polyurethane. *ACS Omega* **2024**, *9*, 9475-9485. https://doi.org/10.1021/acsomega.3c09074.
- 41. Tu, B.; Zhou, K.; Zhou, Q.; Gong, K.; Hu, D. Waste to Resource: Preparation of an Efficient Adsorbent and Its Sustainable Utilization in Flame Retardant Polyurethane Composites. *RSC Adv.* **2021**, *11*, 9942–9954. https://doi.org/10.1039/D0RA10873A.
- Li, H.; Mahmood, N.; Ma, Z.; Zhu, M.; Wang, J.; Zheng, J.; Yuan, Z.; Wei, Q.; Xu, C. (Chunbao) Preparation and Characterization of Bio-Polyol and Bio-Based Flexible Polyurethane Foams from Fast Pyrolysis of Wheat Straw. *Ind. Crops Prod.* 2017, 103, 64–72. https://doi.org/10.1016/j.indcrop.2017.03.042.
- Li, Y. Development of Polyurethane Foam and Its Potential within the Biofuels Market. *Biofuels* 2011, 2, 357–359. https://doi.org/10.4155/bfs.11.109.
- Gutiérrez-González, S.; Gadea, J.; Rodríguez, A.; Junco, C.; Calderón, V. Lightweight Plaster Materials with Enhanced Thermal Properties Made with Polyurethane Foam Wastes. *Constr. Build. Mater.* 2012, 28, 653–658. https://doi.org/10.1016/j.conbuildmat.2011.10.055.
- 45. Tiuc, A.E.; Nemeş, O.; Vermeşan, H.; Toma, A.C. New Sound Absorbent Composite Materials Based on Sawdust and Polyurethane Foam. *Compos. B Eng.* **2019**, *165*, 120–130. https://doi.org/10.1016/j.compositesb.2018.11.103.
- Yang, C.; Zhuang, Z.; Yang, Z. Pulverized Polyurethane Foam Particles Reinforced Rigid Polyurethane Foam and Phenolic Foam. J. Appl. Polym. Sci. 2014, 131, 39734. https://doi.org/10.1002/app.39734.
- Hýsek, Š.; Neuberger, P.; Sikora, A.; Schönfelder, O.; Ditommaso, G. Waste Utilization: Insulation Panel from Recycled Polyurethane Particles and Wheat Husks. *Materials* 2019, 12, 3075. https://doi.org/10.3390/ma12193075.
- El-Meligy, M.G.; Mohamed, S.H.; Mahani, R.M. Study Mechanical, Swelling and Dielectric Properties of Prehydrolysed Banana Fiber – Waste Polyurethane Foam Composites. *Carbohydr. Polym.* 2010, *80*, 366–372. https://doi.org/10.1016/j.carbpol.2009.11.034.
- 49. Członka, S.; Bertino, M.F.; Strzelec, K.; Strąkowska, A.; Masłowski, M. Rigid Polyurethane Foams Reinforced with Solid Waste Generated in Leather Industry. *Polym. Test.* **2018**, *69*, 225–237. https://doi.org/10.1016/j.polymertesting.2018.05.013.
- 50. Tiuc, A.-E.; Vermeşan, H.; Gabor, T.; Vasile, O. Improved Sound Absorption Properties of Polyurethane Foam Mixed with Textile Waste. *Energy Procedia* 2016, *85*, 559–565. https://doi.org/10.1016/j.egypro.2015.12.245.
- Cachaço, A.G.; Afonso, M.D.; Pinto, M.L. New Applications for Foam Composites of Polyurethane and Recycled Rubber. J. Appl. Polym. Sci. 2013, 129, 2873–2881. https://doi.org/10.1002/app.38962.
- Hejna, A.; Kosmela, P.; Olszewski, A.; Zedler, Ł.; Formela, K.; Skórczewska, K.; Piasecki, A.; Marć, M.; Barczewski, R.; Barczewski, M. Management of Ground Tire Rubber Waste by Incorporation into Polyurethane-Based Composite Foams. *Environ. Sci. Pollut. Res.* 2023, *In Press.* https://doi.org/10.1007/s11356-023-25387-w.
- 53. Żukowska, W.; Kosmela, P.; Wojtasz, P.; Szczepański, M.; Piasecki, A.; Barczewski, R.; Barczewski, M.; Hejna, A. Comprehensive Enhancement of Prepolymer-Based Flexible Polyurethane Foams' Performance by Introduction of Cost-Effective Waste-Based Ground Tire Rubber Particles. *Materials* 2022, 15, 5728. https://doi.org/10.3390/ma15165728.
- 54. Hejna, A.; Korol, J.; Przybysz-Romatowska, M.; Zedler, Ł.; Chmielnicki, B.; Formela, K. Waste Tire Rubber as Low-Cost and Environmentally-Friendly Modifier in Thermoset Polymers—A Review. *Waste Manag.* **2020**, *108*, 106–118. https://doi.org/10.1016/j.wasman.2020.04.032.
- 55. Chattopadhyay, D.K.; Webster, D.C. Thermal Stability and Flame Retardancy of Polyurethanes. *Prog. Polym. Sci.* 2009, 34, 1068–1133. https://doi.org/10.1016/j.progpolymsci.2009.06.002.
- 56. Yadav, A.; de Souza, F.M.; Dawsey, T.; Gupta, R.K. Recent Advancements in Flame-Retardant Polyurethane Foams: A Review. *Ind. Eng. Chem. Res.* 2022, *61*, 15046–15065. https://doi.org/10.1021/acs.iecr.2c02670.
- Wiśniewska, P.; Wójcik, N.A.; Ryl, J.; Bogdanowicz, R.; Vahabi, H.; Formela, K.; Saeb, M.R. Rubber Wastes Recycling for Developing Advanced Polymer Composites: A Warm Handshake with Sustainability. J. Clean. Prod. 2023, 427, 139010. https://doi.org/10.1016/j.jclepro.2023.139010.
- Ryszkowska, J.; Leszczynska, M.; Auguscik, M.; Bryskiewicz, A.; Polka, M.; Kukfisz, B.; Wierzbicki, L.; Aleksandrowicz, J.; Szczepkowski, L.; Oliwa, R. Cores of Composite Structures Made of Semi-Rigid Foams for Use as Protecting Shields for Firefighters. *Polimery* 2018, 63, 125–133. https://doi.org/10.14314/polimery.2018.2.6.
- 59. PN-EN ISO 1798:2009. Elastyczne tworzywa sztuczne porowate -- Oznaczanie wytrzymałości na rozciąganie i wydłużenia przy zerwaniu. Polski Komitet Normalizacyjny, Warszawa, Poland, 2009.
- 60. PN-EN ISO 604:2006. Tworzywa sztuczne -- Oznaczanie właściwości przy ściskaniu. Polski Komitet Normalizacyjny, Warszawa, Poland, 2006.

- 61. ISO 5660-1:2015. Heat release, smoke production and mass loss rate Part 1: Heat release rate (cone calorimeter method) and smoke production rate (dynamic measurement). International Organization for Standardization, Geneva, Switzerland, 2015.
- 62. PN-EN ISO 4589-2:2006/A1:2006. Tworzywa sztuczne -- Oznaczanie zapalności metodą wskaźnika tlenowego -- Część 2: Badanie w temperaturze pokojowej. Polski Komitet Normalizacyjny, Warszawa, Poland, 2006.
- 63. Stachak, P.; Hebda, E.; Pielichowski, K. Foaming Extrusion of Thermoplastic Polyurethane Modified by POSS Nanofillers. *Compos. Theory Pract.* **2019**, *19*, 23–29.
- 64. Smoleń, J.; Olszowska, K.; Godzierz, M. Composites of Rigid Polyurethane Foam and Shredded Car Window Glass Particles— Structure and Mechanical Properties. *Compos. Theory Pract.* **2021**, *21*, 135–140.
- Li, Y.; Zou, J.; Zhou, S.; Chen, Y.; Zou, H.; Liang, M.; Luo, W. Effect of Expandable Graphite Particle Size on the Flame Retardant, Mechanical, and Thermal Properties of Water-Blown Semi-Rigid Polyurethane Foam. J. Appl. Polym. Sci. 2014, 131, 39885. https://doi.org/10.1002/app.39885.
- 66. Acuña, P.; Li, Z.; Santiago-Calvo, M.; Villafañe, F.; Rodríguez-Perez, M.; Wang, D.-Y. Influence of the Characteristics of Expandable Graphite on the Morphology, Thermal Properties, Fire Behaviour and Compression Performance of a Rigid Polyurethane Foam. *Polymer* **2019**, *11*, 168. https://doi.org/10.3390/polym11010168.
- 67. Seo, J.; Jeong, S.-G.; Kim, S.; Huh, W. Improvement of Thermal Conductivity of Underlay Foam for Laminate Flooring to Reduce Heating Energy. *Bioresources* **2016**, *11*, 9059–9067. https://doi.org/10.15376/biores.11.4.9059-9067.
- Hejna, A.; Kosmela, P.; Olszewski, A.; Formela, K.; Zedler, Ł.; Piasecki, A.; Skórczewska, K. The Impact of Filler Thermomechanical Modifications on Static and Dynamic Mechanical Performance of Flexible Foamed Polyurethane/Ground Tire Rubber/Zinc Borate Composites. *Compos. Theory Pract.* 2023, 23, 76–83.
- 69. Lee, P.S.; Jung, S.M. Flame Retardancy of Polyurethane Foams Prepared from Green Polyols with Flame Retardants. *J. Appl. Polym. Sci.* 2022, 139, 52010. https://doi.org/10.1002/app.52010.
- 70. Gürkan, E.H.; Yaman, B. Comparative Evaluation of Flame Retardant Performance in Rigid Polyurethane Foams: TCPP, TDCP MP, and ATH as Promising Additives. J. Taibah Univ. Sci. 2023, 17, 2233757. https://doi.org/10.1080/16583655.2023.2233757.
- 71. Thirumal, M.; Khastgir, D.; Singha, N.K.; Manjunath, B.S.; Naik, Y.P. Effect of Expandable Graphite on the Properties of Intumescent Flame-retardant Polyurethane Foam. *J. Appl. Polym. Sci.* **2008**, *110*, 2586–2594. https://doi.org/10.1002/app.28763.
- 72. Jeyapragash, R.; Sathiyamurthy, S.; Srinivasan, V.; Prithivirajan, R.; Swaminathan, G. Properties and Characteristics of Alkali Treated Calotropis Gigantea Fiber-Reinforced Particle-Filled Epoxy Composites. *Compos. Theory Pract.* **2022**, *22*, 99–105.
- 73. Modesti, M.; Lorenzetti, A. Flame Retardancy of Polyisocyanurate–Polyurethane Foams: Use of Different Charring Agents. *Polym. Degrad. Stab.* **2002**, *78*, 341–347. https://doi.org/10.1016/S0141-3910(02)00184-2.
- 74. Modesti, M.; Lorenzetti, A.; Simioni, F.; Checchin, M. Influence of Different Flame Retardants on Fire Behaviour of Modified PIR/PUR Polymers. *Polym. Degrad. Stab.* 2001, 74, 475–479. https://doi.org/10.1016/S0141-3910(01)00171-9.
- Konig, A.; Fehrenbacher, U.; Hirth, T.; Kroke, E. Flexible Polyurethane Foam with the Flame-Retardant Melamine. J. Cell. Plast. 2008, 44, 469–480. https://doi.org/10.1177/0021955X08095502.
- Kageoka, M.; Tairaka, Y.; Kodama, K. Effects of Melamine Particle Size on Flexible Polyurethane Foam Properties. J. Cell. Plast. 1997, 33, 219–237. https://doi.org/10.1177/0021955X9703300303.
- 77. Mequanint, K.; Sanderson, R.; Pasch, H. Thermogravimetric Study of Phosphated Polyurethane Ionomers. *Polym. Degrad. Stab.* **2002**, 77, 121–128. https://doi.org/10.1016/S0141-3910(02)00088-5.
- 78. Zhu, S.; Shi, W. Synthesis, Characterization and Flame Retardancy of Methacrylated Phosphate/Diphosphate. *Polym. Int.* 2004, 53, 266–271. https://doi.org/10.1002/pi.1263.
- 79. Chao, C.Y.H.; Wang, J.H. Comparison of the Thermal Decomposition Behavior of a Non-Fire Retarded and a Fire Retarded Flexible Polyurethane Foam with Phosphorus and Brominated Additives. *J. Fire Sci.* **2001**, *19*, 137–156. https://doi.org/10.1106/Q56W-KUDB-0VRT-6HLF.
- 80. van der Veen, I.; de Boer, J. Phosphorus Flame Retardants: Properties, Production, Environmental Occurrence, Toxicity and Analysis. *Chemosphere* **2012**, *88*, 1119–1153. https://doi.org/10.1016/j.chemosphere.2012.03.067.
- Liu, X.; Salmeia, K.A.; Rentsch, D.; Hao, J.; Gaan, S. Thermal Decomposition and Flammability of Rigid PU Foams Containing Some DOPO Derivatives and Other Phosphorus Compounds. *J. Anal. Appl. Pyrolysis* 2017, 124, 219–229. https://doi.org/10.1016/j.jaap.2017.02.003.
- Petrović, Z.S.; Zavargo, Z.; Flyn, J.H.; Macknight, W.J. Thermal Degradation of Segmented Polyurethanes. J. Appl. Polym. Sci. 1994, 51, 1087–1095. https://doi.org/10.1002/app.1994.070510615.
- Nadal Gisbert, A.; Crespo Amorós, J.E.; López Martínez, J.; Garcia, A.M. Study of Thermal Degradation Kinetics of Elastomeric Powder (Ground Tire Rubber). *Polym. Plast. Technol. Eng.* 2007, 47, 36–39. https://doi.org/10.1080/03602550701580870.
- Davies, P.J.; Horrocks, A.R.; Alderson, A. The Sensitisation of Thermal Decomposition of Ammonium Polyphosphate by Selected Metal Ions and Their Potential for Improved Cotton Fabric Flame Retardancy. *Polym. Degrad. Stab.* 2005, *88*, 114–122. https://doi.org/10.1016/j.polymdegradstab.2004.01.029.
- Jiang, W.; Hao, J.; Han, Z. Study on the Thermal Degradation of Mixtures of Ammonium Polyphosphate and a Novel Caged Bicyclic Phosphate and Their Flame Retardant Effect in Polypropylene. *Polym. Degrad. Stab.* 2012, 97, 632–637. https://doi.org/10.1016/j.polymdegradstab.2012.01.001.
- 86. Sangeetha, V.; Kanagathara, N.; Sumathi, R.; Sivakumar, N.; Anbalagan, G. Spectral and Thermal Degradation of Melamine Cyanurate. *J. Mater.* **2013**, 2013, 262094. https://doi.org/10.1155/2013/262094.

- 87. Wang, G.; Yang, J. Thermal Degradation Study of Fire Resistive Coating Containing Melamine Polyphosphate and Dipentaerythritol. *Prog. Org. Coat.* 2011, 72, 605–611. https://doi.org/10.1016/j.porgcoat.2011.07.001.
- Liu, G.; Chen, W.; Yu, J. A Novel Process to Prepare Ammonium Polyphosphate with Crystalline Form II and Its Comparison with Melamine Polyphosphate. *Ind. Eng. Chem. Res.* 2010, 49, 12148–12155. https://doi.org/10.1021/ie1014102.
- 89. Vahabi, H.; Laoutid, F.; Mehrpouya, M.; Saeb, M.R.; Dubois, P. Flame Retardant Polymer Materials: An Update and the Future for 3D Printing Developments. *Mater. Sci. Eng. R Rep.* 2021, 144, 100604. https://doi.org/10.1016/j.mser.2020.100604.
- Vahabi, H.; Jouyandeh, M.; Cochez, M.; Khalili, R.; Vagner, C.; Ferriol, M.; Movahedifar, E.; Ramezanzadeh, B.; Rostami, M.; Ranjbar, Z.; et al. Short-Lasting Fire in Partially and Completely Cured Epoxy Coatings Containing Expandable Graphite and Halloysite Nanotube Additives. *Prog. Org. Coat.* 2018, 123, 160–167. https://doi.org/10.1016/j.porgcoat.2018.07.014.
- 91. Quan, Y.; Zhang, Z.; Tanchak, R.N.; Wang, Q. A Review on Cone Calorimeter for Assessment of Flame-Retarded Polymer Composites. J. Therm. Anal. Calorim. 2022, 147, 10209–10234. https://doi.org/10.1007/s10973-022-11279-7.
- 92. Schartel, B.; Hull, T.R. Development of Fire-Retarded Materials—Interpretation of Cone Calorimeter Data. *Fire Mater.* 2007, *31*, 327–354. https://doi.org/10.1002/fam.949.
- Akdogan, E.; Erdem, M.; Ureyen, M.E.; Kaya, M. Synergistic Effects of Expandable Graphite and Ammonium Pentaborate Octahydrate on the Flame-retardant, Thermal Insulation, and Mechanical Properties of Rigid Polyurethane Foam. *Polym. Compos.* 2020, 41, 1749–1762. https://doi.org/10.1002/pc.25494.
- 94. Mazela, B.; Batista, A.; Grześkowiak, W. Expandable Graphite as a Fire Retardant for Cellulosic Materials—A Review. *Forests* 2020, *11*, 755. https://doi.org/10.3390/f11070755.
- 95. Lv, Y.F.; Thomas, W.; Chalk, R.; Singamneni, S. Flame Retardant Polymeric Materials for Additive Manufacturing. *Mater. Today Proc.* 2020, 33, 5720–5724. https://doi.org/10.1016/j.matpr.2020.05.081.
- Levchik, S.V.; Weil, E.D. Thermal Decomposition, Combustion and Fire-Retardancy of Polyurethanes—A Review of the Recent Literature. *Polym. Int.* 2004, 53, 1585–1610. https://doi.org/10.1002/pi.1314.
- Salasinska, K.; Borucka, M.; Leszczyńska, M.; Zatorski, W.; Celiński, M.; Gajek, A.; Ryszkowska, J. Analysis of Flammability and Smoke Emission of Rigid Polyurethane Foams Modified with Nanoparticles and Halogen-Free Fire Retardants. J. Therm. Anal. Calorim. 2017, 130, 131–141. https://doi.org/10.1007/s10973-017-6294-4.
- Okrasa, M.; Leszczyńska, M.; Sałasińska, K.; Szczepkowski, L.; Kozikowski, P.; Nowak, A.; Szulc, J.; Adamus-Włodarczyk, A.; Gloc, M.; Majchrzycka, K.; et al. Viscoelastic Polyurethane Foams with Reduced Flammability and Cytotoxicity. *Materials* 2021, 15, 151. https://doi.org/10.3390/ma15010151.
- Meng, X.; Ye, L.; Zhang, X.; Tang, P.; Tang, J.; Ji, X.; Li, Z. Effects of Expandable Graphite and Ammonium Polyphosphate on the Flame-retardant and Mechanical Properties of Rigid Polyurethane Foams. J. Appl. Polym. Sci. 2009, 114, 853–863. https://doi.org/10.1002/app.30485.
- Liu, L.; Wang, Z.; Zhu, M. Flame Retardant, Mechanical and Thermal Insulating Properties of Rigid Polyurethane Foam Modified by Nano Zirconium Amino-Tris-(Methylenephosphonate) and Expandable Graphite. *Polym. Degrad. Stab.* 2019, 170, 108997. https://doi.org/10.1016/j.polymdegradstab.2019.108997.
- 101. Wang, C.; Ge, F.; Sun, J.; Cai, Z. Effects of Expandable Graphite and Dimethyl Methylphosphonate on Mechanical, Thermal, and Flame-retardant Properties of Flexible Polyurethane Foams. J. Appl. Polym. Sci. 2013, 130, 916–926. https://doi.org/10.1002/app.39252.
- 102. Zhang, Z.; Li, D.; Xu, M.; Li, B. Synthesis of a Novel Phosphorus and Nitrogen-Containing Flame Retardant and Its Application in Rigid Polyurethane Foam with Expandable Graphite. *Polym. Degrad. Stab.* 2020, 173, 109077. https://doi.org/10.1016/j.polymdegradstab.2020.109077.
- 103. Barczewski, M.; Kurańska, M.; Sałasińska, K.; Aniśko, J.; Szulc, J.; Szafraniak-Wiza, I.; Prociak, A.; Polaczek, K.; Uram, K.; Surmacz, K.; et al. Comprehensive Analysis of the Influence of Expanded Vermiculite on the Foaming Process and Selected Properties of Composite Rigid Polyurethane Foams. *Polymer* 2022, 14, 4967. https://doi.org/10.3390/polym14224967.
- Günther, M.; Levchik, S.V.; Schartel, B. Bubbles and Collapses: Fire Phenomena of Flame-retarded Flexible Polyurethane Foams. *Polym. Adv. Technol.* 2020, *31*, 2185–2198. https://doi.org/10.1002/pat.4939.
- Vahabi, H.; Movahedifar, E.; Kandola, B.K.; Saeb, M.R. Flame Retardancy Index (FRI) for Polymer Materials Ranking. *Polymer* 2023, 15, 2422. https://doi.org/10.3390/polym15112422.
- 106. Vahabi, H.; Kandola, B.; Saeb, M. Flame Retardancy Index for Thermoplastic Composites. *Polymer* **2019**, *11*, 407. https://doi.org/10.3390/polym11030407.
- 107. Movahedifar, E.; Vahabi, H.; Saeb, M.R.; Thomas, S. Flame Retardant Epoxy Composites on the Road of Innovation: An Analysis with Flame Retardancy Index for Future Development. *Molecules* 2019, 24, 3964. https://doi.org/10.3390/molecules24213964.

Disclaimer/Publisher's Note: The statements, opinions and data contained in all publications are solely those of the individual author(s) and contributor(s) and not of MDPI and/or the editor(s). MDPI and/or the editor(s) disclaim responsibility for any injury to people or property resulting from any ideas, methods, instructions or products referred to in the content.